

Cycloalkyl-based unsymmetrical unsaturated (U2)-NHC ligands: flexibility and dissymmetry in ruthenium-catalysed olefin metathesis.

Mathieu Rouen, Etienne Borré, Laura Faliverne, Loic Toupet, Mickaël Berthod, Luigi Cavallo, Hélène Olivier-Bourbigou, Marc Mauduit

▶ To cite this version:

Mathieu Rouen, Etienne Borré, Laura Faliverne, Loic Toupet, Mickaël Berthod, et al.. Cycloalkylbased unsymmetrical unsaturated (U2)-NHC ligands: flexibility and dissymmetry in ruthenium-catalysed olefin metathesis.. Dalton Transactions, 2014, 43 (19), pp.7044-7049. 10.1039/c4dt00142g . hal-01068360

HAL Id: hal-01068360 https://ifp.hal.science/hal-01068360

Submitted on 18 Dec 2015

HAL is a multi-disciplinary open access archive for the deposit and dissemination of scientific research documents, whether they are published or not. The documents may come from teaching and research institutions in France or abroad, or from public or private research centers. L'archive ouverte pluridisciplinaire **HAL**, est destinée au dépôt et à la diffusion de documents scientifiques de niveau recherche, publiés ou non, émanant des établissements d'enseignement et de recherche français ou étrangers, des laboratoires publics ou privés.

Cycloalkyl–based Unsymmetrical Unsaturated (U₂)-NHC ligands: flexibility and dissymmetry in ruthenium-catalysed olefin metathesis

Mathieu Rouen^{*a*}, Etienne Borré^{*a*}, Laura Falivene^{*b*}, Loic Toupet^{*c*}, Mikaël Berthod^{*d*}, Luigi Cavallo^{*b,e*}, Hélène Olivier-Bourbigou^{*d*} and Marc Mauduit^{**a*}

Corresponding authors

Ecole Nationale Supérieure de Chimie de Rennes, CNRS, UMR 6226, OMC Team, 11 allée de Beaulieu, CS 50837, 35708 Rennes Cedex 7, France E-mail: marc.mauduit@ensc-rennes.fr; Fax: (+)33-223-238-108

Dipartimento di Chimica, Università di Salerno, Via Ponte don Melillo, I-84084 Fisciano (SA), Italy

Institut de Physique de Rennes - Université Rennes 1, CNRS, UMR 6251 Campus de Beaulieu Bâtiment 11A, 263 av. Général Leclerc, 35042 Rennes Cedex, France

IFP Energies nouvelles, Rond Point de l'échangeur de Solaize, BP3, 69360 Solaize, France

KAUST Catalysis Center, 4700 King Abdullah University of Science and Technology, Thuwal 23955-6900, Saudi Arabia

Abstract

Air-stable Ru-indenylidene and Hoveyda-type complexes bearing new Unsymmetrical Unsaturated *N*-Heterocyclic Carbene (U_2 -NHC) ligands combining a mesityl unit and a flexible cycloalkyl moiety as *N*-substituents were synthesised. Structural features, chemical stabilities and catalytic profiles in olefin metathesis of this new library of cycloalkyl-based U_2 -NHC Ru complexes were studied and compared with their unsymmetrical saturated NHC-Ru homologues as well as a set of commercially available Ru-catalysts bearing either symmetrical SIMes or IMes NHC ligands.

Introduction

N-Heterocyclic Carbenes (NHCs) have become powerful ancillary ligands in Transition-Metal (TM) based catalysis, affording beneficial properties to the metal center, thanks to their remarkable σ -donor character.¹ In the area of ruthenium-based olefin metathesis,² the involvement of this class of ligands represents certainly the more significant breakthrough, affording improved stability and activity³ as well as selectivity⁴ of the corresponding complexes (for instance pre-catalysts 1-4, ⁵ Fig. 1). Over the past two decades, considerable efforts were focused on the NHC design,⁶ with the main goal to extend the application window of olefin metathesis, notably for industrial applications.⁷ In order to bring improved selectivities to the reactive metallic species, the quest for original scaffolds was intensified notably through the development of NHCs showing a high level of dissymmetry (for instance complex 5, Fig. 1).⁸ The highly Z-selective complex 6 reported by Grubbs in 2011 illustrates well this statement (Fig. 1).⁹ In this context, we envisioned the design of a new library of indenylidene as well as Hoveyda-type Ru-complexes 7 bearing unsaturated unsymmetrical (U₂)-NHCs having a flexible cycloalkyl moiety¹⁰ and a mesityl group as *N*-substituents (Fig. 1). Structural features, chemical stabilities and catalytic profiles in olefin metathesis of these new NHC-Ru complexes 7 were fully examined. Furthermore, they were compared with their saturated homologues 8 as well as a set of commercially available Ru-catalysts 2-4 bearing symmetrical *N*,*N*-bis-mesityl -imidazolin-2-ylidene (SIMes) or -imidazol-2-ylidene (IMes)

ligands.

Results and discussion

Our study started with the synthesis of 1-mesityl-3-cycloalkyl-imidazol-2-ylidene Rucomplexes **7**, disclosed in scheme 1. The one-step available tetrafluoroborate cyclopentyl- and cyclododecyl- imidazolium salts **9a-b**¹¹ were deprotonated with potassium hexamethyldisilazane (KHMDS) in toluene followed by the addition of commercially available (PCy₃)₂Cl₂Ru-indenylidene complex **10** (M1)¹².

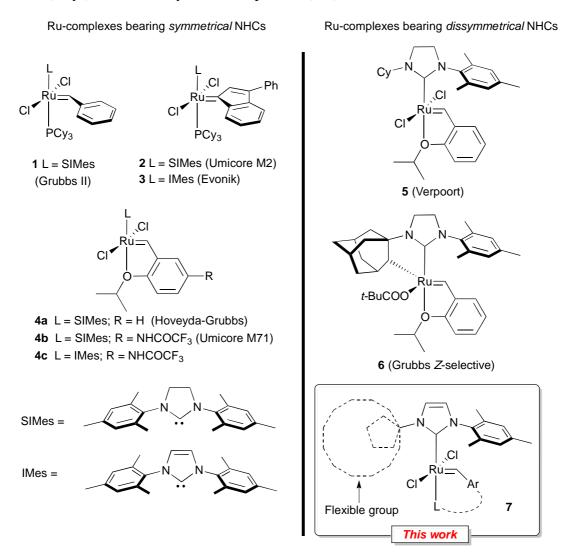
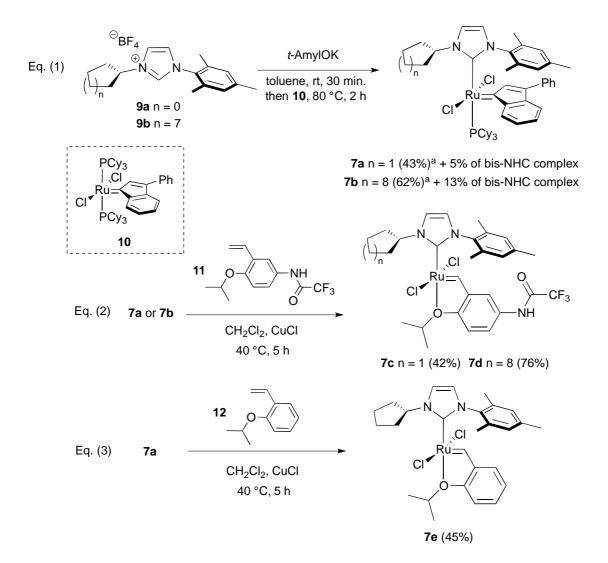


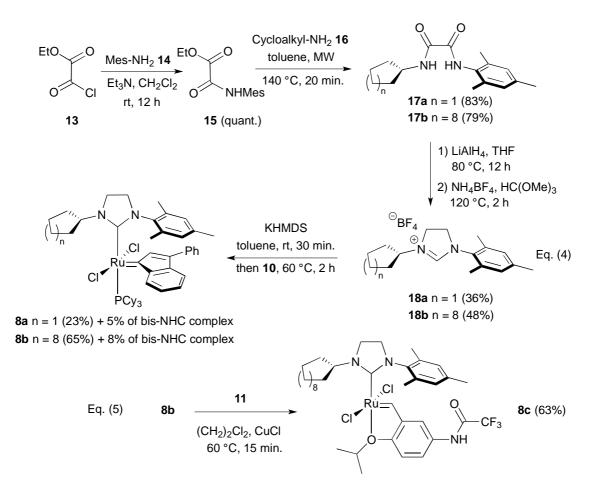
Fig. 1 Selected examples of (un)symmetrical (un)saturated NHC Ru-based complexes 1-6 and targeted dissymmetrical unsaturated flexible cycloalkyl-NHC Ru-complexes 7.

However, the desired Ru-complexes **7a-b** were isolated in low yields (30-45%) due to a competitive formation of bis-NHC complex (up to 21%). Fortunately, the use of potassium *t*-amylate as base resulted in improved yields (Eq. 1), up to 43% and 62% respectively, ¹³ with reduced amount of bis-NHC Ru-complexes (5-13%). Furthermore, **7a** and **7b** were easily converted into their corresponding phosphine-free Hoveyda-type precatalysts **7c-d** and **7e** in respectively 42%, 76% and 45% isolated yield by reacting styrenylethers **11** and **12** in presence of copper chloride (Eq. 2 and 3).



Scheme 1 Synthesis of 1-mesityl-3-cycloalkyl-imidazol-2-ylidene Ru-complexes **7a-e**. ^a A mixture of two rotamers was observed in ³¹P NMR spectroscopy for **7a** and **7b** with a ratio of 83/17 and 93/7, respectively.³

In order to fully evaluate structural features and the catalytic behaviour of these new unsaturated unsymmetrical (U_2) -NHC complexes, we decided to synthetise their saturated analogues **8a-c** (Scheme 2).^{8c} Unsymmetrical imidazolinium salts **18** were easily synthesised through the well-known and efficient four-step synthetic route, ¹⁴ which involves ethyloxalyl chloride **13**, mesitylamine **14** and cycloalkylamine **16**. Good overall yields of 30% and 38% were obtained for azolium salts **18a-b**, respectively. Curiously, the use of KHMDS to afford the corresponding carbene species was less problematic in comparison with their unsaturated analogues **9a-b**, as lower amounts of undesired bis-NHC Ru-complexes (5-8%) were detected in the crude mixtures.



Scheme 2 Synthesis of 1-aryl-3-cycloalkyl-imidazolin-2-ylidene Ru-complexes 8a-c.

Therefore, the expected indenylidene Ru-complexes **8a-b** were isolated in 23% and 65% of yield, respectively (Eq. 4, scheme 2). The low yield observed for **8a** was mainly due to the partial degradation of the complex occurring during the silica gel purification. Furthermore, treatment of **8b** with the styrenylether **11** in presence of CuCl gave the corresponding phosphine-free Hoveyda-type complex **8c** in 63% isolated yield. The structures of complexes **7d**, **7e** and **8b** were confirmed by single-crystal X-ray diffraction (Fig. 2).[‡] Based on these solid-state structures, we then decided to study the steric properties ¹⁵ of the newly developed unsymmetrical (un)saturated NHCs derived from salts **9a-b** and **18b** (Fig. 3). The percent buried volume ($(%V_{Bur})^{16}$ of 1-mesityl-3-cyclododecyl-imidazol-2-ylidene, 1-mesityl-3-cyclododecyl-imidazolin-2-ylidene were calculated from the corresponding Ru-complex **7d**, **7e** and **8b** using the X-ray structures. The corresponding $%V_{Bur}$ of these three NHCs, 30.7% and 29.9% and 29.3% respectively, indicated that the steric hindrance was only poorly dependant on both the size of the cyclododecyl group and the saturation degree of the NHC.

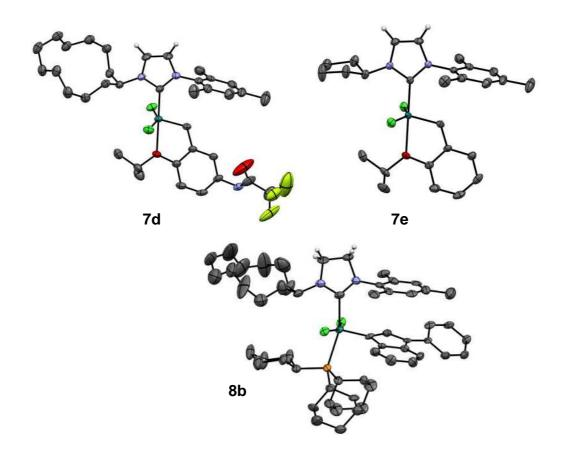


Fig. 2 Solid-state structures of 1-mesityl-3-cycloalkyl-imidazol-2-ylidene Hoveyda-type complexes **7d-e** and 1-mesityl-3-cycloalkyl-imidazolin-2-ylidene Ru-indenylidene complex **8b** from single crystal X-ray diffraction.‡ Hydrogen atoms have been partially omitted for clarity.

We further compared the steric hindrance of the NHC in 7d, 7e and 8b with that obtained by replacing the unsymmetrical ligand with both the classical IMes and SIMes ligands. Since no X-ray structure was available for all the complexes, we decided to use DFT optimized structures for the $%V_{Bur}$ calculation. To this end, the calculations were first performed on complexes **7d**, **7e** and **8b** to verify that DFT based %V_{Bur} are consistent with %V_{Bur} from X-ray structures. As the DFT based %V_{Bur} (30.0%, 29.7% and 28.9%) are reasonably close to those reported above from analysis of the X-ray structures, the DFT optimized structures were used to measure the steric hindrance of SIMes and IMes NHC ligands. Analogous SIMesbased complexes (4b, 4a and 2) resulted in %V_{Bur} of 32.8%, 32.9% and 29.9% respectively, whereas replacing the unsymmetrical NHC ligand with the classical IMes NHC (complexes **4c**, **4d** and **3**) results in $%V_{Bur}$ of 31.7%, 31.9% and 28.9%. Finally, DFT based $%V_{Bur}$ of complex 7a, with the small cyclopentyl moiety, is only 27.8%, the lowest value of this series. This indicates that the steric hindrance of the unsymmetrical NHCs we developed is somewhat reduced relative to the classical IMes and SIMes ligands. These structural features were confirmed by the analysis of the steric maps¹⁷ reported in Fig. 3. The slightly lower value of the %Vbur in 7a, 7d, 7e and 8b is clearly due to the unsymmetrical steric hindrance around the metal. In fact, the cycloalkyl moiety (left side in the maps of Fig. 3) can be folded away from the metal center, thus reducing its steric impact in proximity of the metal, minimising repulsion with other ligands. This is different from the analogous complexes bearing an IMes or a SIMes ligand, due to the more rigid nature of the mesityl N-substituent.

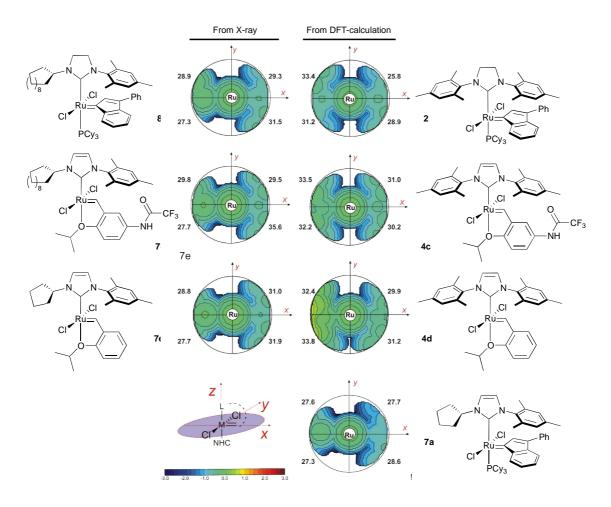


Fig. 3 Percentage of buried volume ((V_{Bur}) in the single quadrants around the Ru center, and steric maps of unsymmetrical Ru-metal complexes **8b**, **7d**, **7e** and **7a**, and of the corresponding symmetrical complexes bearing SIMes (2) or IMes ligand (**4c**, **4d**). The orientation of the complex for the steric maps calculations, and the isocontour scale, in A, are reported at the bottom.

Before studying the catalytic efficiency in olefin metathesis of this small library of new Rucomplexes 7 and 8, we examined their chemical stability in toluene-D8 (10mM) at 60 °C in comparison with their symmetrical SIMes and IMes analogs 2-4 (Fig. 4). Considering the indenylidene-based complexes, the newly developed unsymmetrical 7a and 8a-b were fully decomposed after 5-6h, as the M2 catalyst 2 was. The less stable member of this series was the unsaturated cyclododecyl-based NHC-complex 8b, which was fully decomposed within 1h, while IMes-complex 3 appeared the most stable in solution, up to 40h. On the other hand, Hoveyda-type complexes 7c-e and 8c, which are well-known to be more stable than their phosphine analogues, showed a slower thermal decomposition (ranging from 48h to 5 days), close to complexes 4a-c.

Having all these new unsymmetrical-NHC based Ru-complexes 7 and 8 in hands and their respective structural features and chemical stabilities, we next started their evaluation in olefin metathesis transformations. Firstly, we studied their activity profiles in Ring-Closing Metathesis (RCM) of sterically-demanding metallylallyl diethylmalonate **19** (Scheme 3) in homogeneous standard conditions (i.e. $CD_2Cl_2 0.1M$, $30^{\circ}C$, 1 mol%).¹⁸ As depicted in Fig. 5, saturated unsymmetrical-NHC Ru-indenylidene complexes **8a-b** were less active than symmetrical SIMes-Ru complex **2**. This behaviour was inversed in the case of unsaturated NHC complexes, as unsymmetrical cycloalkyl-NHC based complexes (**7a** and **7b**) showed better activity profile than their symmetrical IMes homologue **3**.

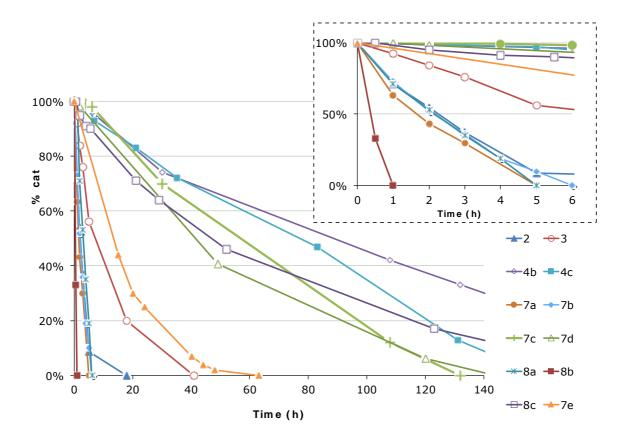
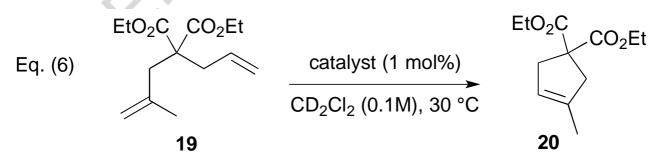


Fig. 4 Chemical stability in toluene- D_8 (10mM) at 60 °C of Ru-complexes **7-8** and **2-4**. Pre-catalyst decomposition was monitored by ¹H NMR spectroscopy with anthracene as internal standard.[†]

Astonishingly, while they led to similar steric hindrance (*vide supra*), the cyclopentyl substituent afforded an improved activity profile than the cyclododecyl-moiety. And this trend was more pronounced for the unsaturated NHC's as a complete conversion was reached within 6h with 7a whereas 24h were needed for cyclododecyl-complex 7b. Concerning the Hoveyda-type pre-catalysts bearing a cyclododecyl- or a cyclopentyl- unsaturated NHC (7d, 7c and 7e respectively), we were quite disappointed by their activity profile in comparison with their (S)IMes homologues 4a-c (fig. 6). Indeed, complex 7e required 14h to reach a maximum of 90% of conversion while the original Hoveyda 4a completed the reaction within 7h.



Scheme 3 RCM model reaction selected for evaluation of pre-catalysts 2-8.

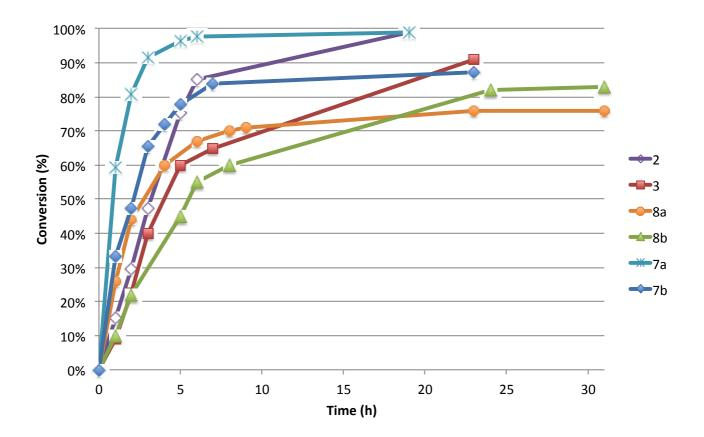


Fig. 5 Catalytic activity profiles of Ru-indenylidene complexes **7a-b**, **8a-b** and **2-3** for RCM of metallylallyl diethylmalonate **19**. Conversion was monitored by ¹H NMR spectroscopy with mesitylene as internal standard.[†]

Surprisingly, this trend was also observed with complexes 7c and 7d despite the presence of the electron-withdrawing (EWG) trifluoroacetamide activating function. The reaction progressed slowly reaching a maximum of 85% conversion after 24h while their SIMes or IMes counterparts 4b-c afforded >90% conversion within only 2h.^{5e} This lack of reactivity was more pronounced with the saturated cyclododecyl-NHC Hoveyda catalyst 8c leading only to 50% of conversion after 20h. All these catalytic behaviours indicate that the positive effect of the EWG function on the styrenylether leaving ligand is not always ensured but closely dependant on synergy effects taking into account steric and electronic properties of the NHC ligand.¹⁹ Therefore, the introduction of unsaturated cylcoalkyl-functionalized NHCs appeared more beneficial for phosphine-indenylidene based complexes than for Hoveyda-type complexes. Moreover, 7a bearing the cyclopentyl moiety was the most efficient pre-catalyst.

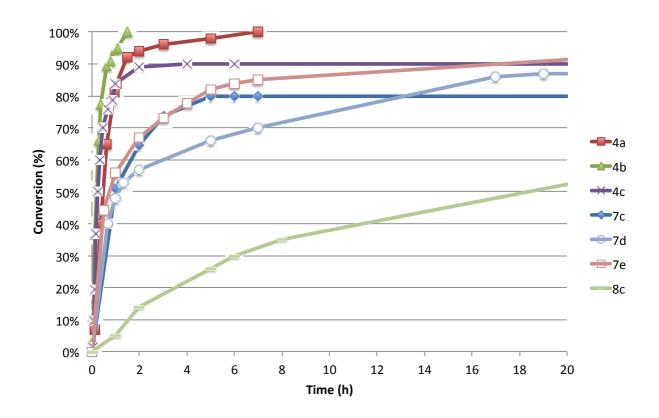
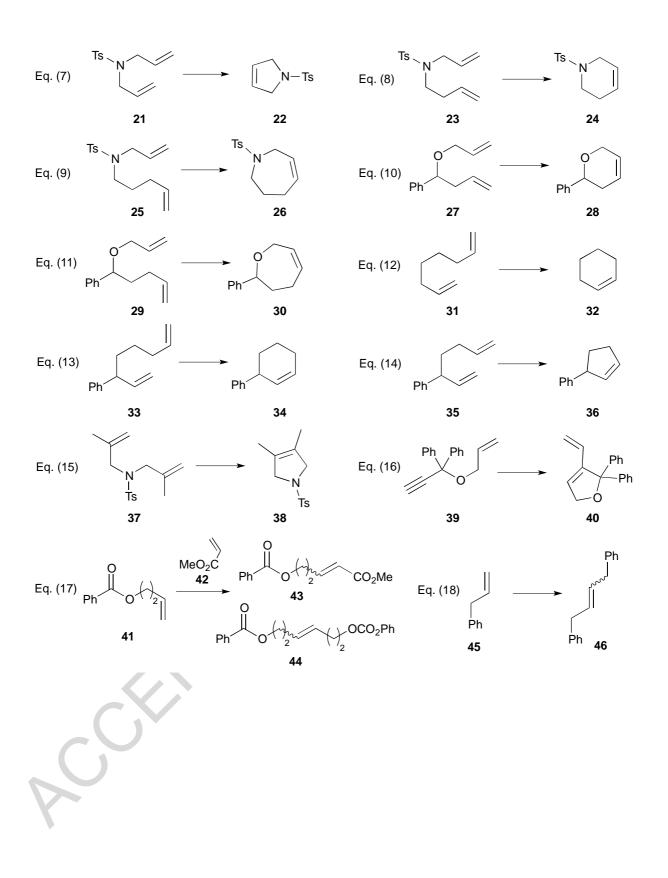


Fig. 6 Catalytic activity profiles of Hoveyda-type complexes **7c-e**, **8c** and **4a-c** for RCM of metallylallyl diethylmalonate **19**. Conversion was monitored by ¹H NMR spectroscopy with mesitylene as internal standard.[†]

Next the scope of metathesis transformations was investigated using 1 mol% of 7a in dichloromethane (0.1M) at 30 °C (Fig. 7). RCM involving dienes bearing various functional groups were firstly examined taking in consideration the effect on the ring size formed as well as the influence of double bond substitution. In the case of tosylamides, the formation of the 5-membered ring was achieved easily (2h, >98%, entry 1) while RCM leading to 6- and 7membered-ring led to lower conversions (entries 2 and 3, 60 and 88% of conv. respectively) despite a substantial increase of reaction time. A similar trend was observed for ethers as a complete formation of 6-membered ether ring 28 occurred within 2h and only 30% of yield was reached for the 7-membered ring **30** after 5h reaction (entries 4 and 5). Catalyst **7a** appeared quite competent for hydrocarbon dienes (entries 6-8), as it allowed us to decrease the catalyst loading down to 0.05 mol%, without detrimental effect on the conversion (93%) for 32, entry 6). Interestingly, the sterically-demanding diene 37 required only 2 mol% of 7a at subambient temperature to produce 54% of tetrasubstituted tosylamide 38 (entry 9). Catalyst 7a was also efficient regarding the envne cyclisation of 39 as the expected diene 40 was formed in >98 % of yield after only 30 min (entry 10). Lastly, we examined the crossmetathesis (CM) reactions of terminal alkenes (entries 11 and 12). The reaction of homoallyl benzoate 41 with an excess of methylacrylate 42 yielded 51% of a 1:1 mixture of the expected CM product 43 and the undesired self-metathesis product 44 (entry 11). Interestingly, catalyst 7a was quite efficient in neat condition at 80 °C for the self-metathesis of allylbenzene 45, affording after 5 min. of reaction 82% of the desired product 46 in 84/16 E/Z ratio (entry 12). More importantly, despite the absence of solvent, no trace of isomerised by-products was detected in the angle minture ²⁰ detected in the crude mixture.



entry	Substrates	Products	Time (h)	Conv. ^a (Yield) ^b (%)
1	21	22	2	>98 (92)
2	23	24	5	60 (45)
3	25	26	2	88 (75)
4	27	28	2	>98 (95)
5	29	30	5	30 (29)
6	31	32	0.15 ^c /1.5 ^d	>98 ^c /93 ^d
7	33	34	1.5	98 (87)
8	35	36	1	82 (70)
9e	37	38	3	54 (50)
10	39	40	0.5	>98 (97)
11	41/42 ^f	43^h/44 ⁱ	20	55 ^g (27/27)
12 ^j	45	46 ^k	5 min.	82 (75)

^a Conversion were determined by ¹H NMR spectroscopy with mesitylene as internal standard.[†] ^b Isolated yield after purification on silicagel

^c 0.5 mol% of **7a** were used.^d 0.05 mol% of **7a** were used.^e 2 mol% of **7a** were used.

^f 5 equiv. of **42** were used.^g Ratio **43/44**: 1/1.† ^h *E*/*Z* = 100/0.† ⁱ *E*/*Z* = 80/20.†

^j Neat at 80 °C. ^k *E/Z* = 84/16.†

Fig. 7 Olefin metathesis reactions catalysed by **7a**. Reaction conditions: 1 mol% catalyst, CD_2Cl_2 (0.1M), 30 °C (excepted for entries 6, 9 and 12).

Conclusions

In summary, we have synthesised a small library of original Ru-based olefin metathesis complexes bearing unsaturated unsymmetrical (U₂)-NHC ligands, which combine a *N*-mesityl unit and a flexible *N*-cycloalkyl moiety. Interestingly, the merging of the unsaturation and the cycloalkyl fragment on the NHC lead to improve catalytic efficiency of PCy₃-based Ru-indenylidene complexes. Among this new designed library, the indenylidene complex **7a** bearing a 1-mesityl-3-cyclopentyl imidazol-2-ylidene as NHC ligand appeared the most powerful one, catalysing with efficiency a wide range of metathesis transformations, even at 500 ppm of catalyst loading. Noteworthy, this low-cost complex, thanks to the straightforward access of cycloalkyl-based U₂-NHCs, appears quite useful in self-metathesis (SM) of terminal alkenes in neat condition. Further studies to extend the scope in challenging SM reactions are currently underway and will be reported soon.

Notes and references

[†] Electronic Supplementary Information (ESI) available: [Experimental procedures, characterization data and 1H and 13C NMR spectra for all previously unreported compounds.]. See DOI: 10.1039/b00000x/

‡ CCDC 843466 (8b); 890262 (7d); 876822 (7e). For crystallographic data in CIF or other electronic format, see DOI: 10.1039/b00000x/

[‡] This work was financed by the European Community through the seventh framework. program (CP-FP 211468-2 EUMET, grant to MR, LF and EB). MM thanks the Agence Nationale de la Recherche (Grant ANR-12-CD2I-0002 CFLOW-OM), Rennes Métropole and the Région-Bretagne for their financial supports concerning the development of Ru-based complexes. Drs. O. Baslé and C. Crévisy are gratefully acknowledged for their helpful discussion.

- 1 a) For a recent book on NHCs, see: S. Díez-González, *N-Heterocyclic Carbenes*, RSC Catalysis series, RSC Publishing: Cambridge, **2011**; b) For a review dealing with the synthetic routes of NHC precursors, see: L. Benhamou, E. Chardon, G. Lavigne, S. Bellemin-Laponnaz, V. César, NHC precursors, see: L. Benhamou, E. Chardon, G. Lavigne, S. Bellemin-Laponnaz, V. César, NHC precursors, see: L. Benhamou, E. Chardon, G. Lavigne, S. Bellemin-Laponnaz, V. César, NHC precursors, see: L. Benhamou, E. Chardon, G. Lavigne, S. Bellemin-Laponnaz, V. César, NHC precursors, see: L. Benhamou, E. Chardon, G. Lavigne, S. Bellemin-Laponnaz, V. César, NHC precursors, see: L. Benhamou, E. Chardon, G. Lavigne, S. Bellemin-Laponnaz, V. César, NHC precursors, see: L. Benhamou, E. Chardon, G. Lavigne, S. Bellemin-Laponnaz, V. César, NHC precursors, see: L. Benhamou, E. Chardon, G. Lavigne, S. Bellemin-Laponnaz, V. César, NHC precursors, See: L. Benhamou, E. Chardon, G. Lavigne, S. Bellemin-Laponnaz, V. César, NHC precursors, See: L. Benhamou, Se
- *Chem. Rev.*, 2011, **111**, 2701. Selected comprehensive reviews on olefin metathesis : a) *Handbook of Metathesis*, (Ed.: R. H. Grubbs), Wiley-VCH, Weinheim, **2003**; b) G. C. Vougioukalakis, R. H. Grubbs, *Chem. Rev.*, 2010, 2 **110**, 1746–1787.

- 110, 1746–1787.
 For instance, see: D. J. Nelson, P. Queval, M. Rouen, M. Magrez, L. Toupet, F. Caijo, E. Borré, I. Laurent, C. Crévisy, O. Baslé, M. Mauduit, J. M. Percy, ACS Catalysis, 2013, 3, 259.
 Selected examples: a) R. M. Thomas, B. K. Keitz, T. M. Champagne, R. H. Grubbs, J. Am. Chem. Soc., 2011, 133, 7490; b) N. Ledoux, B. Allaert, S. Pattyn, H. V. Mierde, C. Vercaemst, F. Verpoort, Chem. Eur. J., 2006, 12, 4654.
 Complex 1: a) M. Scholl, S. Ding, C. W. Lee, R. H. Grubbs, Org. Lett., 1999, 1, 953; Complex 2: b) H. Clavier, C. A. Urbina-Blanco, and S. P. Nolan, Organometallics, 2009, 28, 2848; Complex 4a: c) S. B. Garber, J. S. Kingsbury, B. L. Gray, A. H. Hoveyda, J. Am. Chem. Soc., 2000, 122, 8168; Complex 4b: d) D. Rix, F. Caïjo, I. Laurent, F. Boeda, H. Clavier, S. P. Nolan, M. Mauduit, J. Org. Chem., 2008, 73, 4225; e) H. Clavier, F. Caïjo, E. Borré, D. Rix, F. Boeda, S. P. Nolan, M. Mauduit, J. Org. Chem., 2009, 25, 4254.
 C. Samojłowicz, M. Bieniek, K. Grela, Chem. Rev., 2009, 109, 3708
 For perspectives, see: a) O. Briel, C. S. J. Cazin, N-Heterocycle Carbene Complexes in Industrial Processes, in N-Heterocycle Carbenes in Transition Metal Catalysis and Organocatalysis (C. S. J. Cazin Vol. Ed.) pp 315-325 (2010) Springer; b) S. Chikkali, S. Mecking, Angew. Chem. Int. Ed., 2012, 51, 5802. 5
- 2012, 51, 5802
- Cazin Vol. Ed.) pp 315-325 (2010) Springer; b) S. Chikkali, S. Mecking, Angew. Chem. Int. Ed., 2012, 51, 5802.
 a) For a review dealing with unsymmetrical NHCs in catalysis, see: J. Tornatzky, A. Kannenberg, S. Blechert, Dalton Trans., 2012, 41, 8215; b) For a special review on unsymmetrical NHCs.Ru complexes, see: F. B. Hamad, T. Sun, S. Xiao, F. Verpoort, Coord. Chem. Rev., 2013, 257, 2274; For Ru-benzylidene complexes bearing saturated unsymmetrical NHCs, see: c) N. Ledoux, A. Linden, B. Allaert, H. V. Mierde, F. Verpoort, Adv. Synth. Catal., 2007, 349, 1692; d) A. Fürstner, L. Ackermann, B. Gabor, R. Goddard, C. W. Lehmann, R. Mynott, F. Stelzer, O. R. Thiel, Chem. Eur. J., 2001, 7, 3236; e) K. Vehlow, S. Maechling, S. Blechert, Organometallics, 2006, 25, 25; f) G. C. Vougioukalakis, R. H. Grubbs, Organometallics, 2007, 27, 2469; g) G. C. Vougioukalakis, R. H. Grubbs, Organometallics, 2007, 27, 2469; g) G. C. Vougioukalakis, R. H. Grubbs, J. Am. Chem. Soc., 2011, 133, 8525; b) B. K. Keitz, K. Endo, P. R. Patel, M. B. Herbert, R. H. Grubbs, J. Am. Chem. Soc., 2012, 134, 693.
 10 The flexibility around the metal brought by cycloalkyl N-substituents on symmetrical diaminocarbene ligands has proved to be highly beneficial in cross-coupling reactions involving sterically-demanding substrates, see for instance: a) G. Altenhoff, R. Goddard, C. W. Lehmann, F. Glorius, J. Am. Chem. Soc., 2004, 42, 3690. b) G. Altenhoff, R. Goddard, C. W. Lehmann, F. Glorius, J. Am. Chem. Soc., 2004, 24, 3690. b) G. Altenhoff, R. Goddard, C. W. Lehmann, F. Glorius, J. Am. Chem. Soc., 2004, 126, 1519; c) S. Würtz, C. Lohre, R. Frölich, K. Bergander, F. Glorius, J. Am. Chem. Soc., 2004, 42, 3690. b) G. Altenhoff, R. Goddard, C. W. Lehmann, F. Glorius, J. Am. Chem. Soc., 2004, 22, 590. b) G. Altenhoff, R. Goddard, C. W. Lehmann, F. Glorius, J. Am. Chem. Soc., 2004, 22, 591. c) S. Würtz, C. Lohre, R. Frölich, K. Bergander, F. Glorius, J. Am. Chem. Soc., 2004, 42, 6390. b) G. Altenhoff, R. Goddard, C. W. Lehmann,

- 13 ³¹P chemical shifts for complex 7a: major rotamer (δ=30.06 ppm), minor rotamer (δ=16.85 ppm); for complex 7b: major rotamer (δ=29.06 ppm), minor rotamer (δ=17.05 ppm). Based on the ³¹P chemical shift observed for complex 8b (δ=27.11 ppm), we suggested that both major rotamers of 7a and 7b correspond to the complex having the mesityl substituent pointing toward indenylidene moiety.[†] These conformational isomers were propably favorised by a slipped π-π stacking interaction between the indenylidene moiety and the *N*-mesityl group (see ref. 8f).
 14 For a review dealing with the synthetic routes of NHC precursors, see: L. Benhamou, E. Chardon, G. Lavigne, S. Bellemin-Laponnaz, V. César, *Chem. Rev.*, 2011, 111, 2701.
 15 For a seminal review dealing with electronic and steric characters of NHCs, see: T. Dröge, F. Glorius, *Angew. Chem. Int. Ed.*, 2010, 49, 6940.
 16 a) A. Poater, B. Cosenza, A. Correa, S. Giudice, F. Ragone, V. Scarano, L. Cavallo, *Eur. J. Inorg. Chem.*, 2009, 1759; b) R. A. Kelly III, H. Clavier, S. Giudice, N. M. Scott, E. D. Stevens, J. Bordner, I. Samardjiev, C. D. Hoff, L. Cavallo, S. P. Nolan, *Organometallics*, 2008, 27, 202; c) A. Poater, F. Ragone, S. Giudice, C. Costabile, R. Dorta, S. P. Nolan, L. Cavallo, *Organometallics*, 2008, 27, 2679. D) L. Cavallo, A. Correa, C. Costabile, H. Jacobsen, J. Organomet. Chem., 2005, 690, 5407.
 17 a) F. Ragone, A. Poater, L. Cavallo, J. Am. Chem. Soc., 2010, 132, 4249; b) A. Poater, F. Ragone, F. The and the organ dealer of the dealer o

- 690, 5407.
 17 a) F. Ragone, A. Poater, L. Cavallo, J. Am. Chem. Soc., 2010, 132, 4249; b) A. Poater, F. Ragone, R. Mariz, R. Dorta, L. Cavallo, Chem. Eur. J., 2010, 16, 14348; c) L. Wu, L. Falivene, E. Drinkel, S. Grant, A. Linden, L. Cavallo, R. Dorta, Angew. Chem. Int. Ed., 2012, 51, 2870.
 18 T. Ritter, A. Hejl, A. G. Wenzel, T. W. Funk, R. H. Grubbs, Organometallics, 2006, 25, 5740.
 19 The synergy effect between the NHC and the chelating benzylidene-ether leaving ligand on the initiation step was recently studied by our group, see ref. 3.
 20 Linear α-olefins are more prompt to isomerise during the metathesis reaction due to the premature decomposition of the metal alkylidene species, see for instance: a) S. H. Hong, M.W. Day, R. H. Grubbs, J. Am. Chem. Soc. 2004, 126, 7414; b) B. Schmidt, J. Mol. Catal. A: Chem., 2006, 254, 53; c) M. Jordaan, H. C. M. Vosloo, Adv. Synth. Catal. 2007, 349, 184.