

Reduced gas seepages in ophiolitic complexes: Evidences for multiple origins of the H 2 -CH 4 -N 2 gas mixtures

Christèle Vacquand, Eric Deville, Valérie Beaumont, François Guyot, Olivier Sissmann, Daniel Pillot, Carlo Arcilla, Alain Prinzhofer

► To cite this version:

Christèle Vacquand, Eric Deville, Valérie Beaumont, François Guyot, Olivier Sissmann, et al.. Reduced gas seepages in ophiolitic complexes: Evidences for multiple origins of the H2-CH4-N2gas mixtures. Geochimica et Cosmochimica Acta, 2018, 223, pp.437 - 461. 10.1016/j.gca.2017.12.018 . hal-01845998

HAL Id: hal-01845998 https://ifp.hal.science/hal-01845998

Submitted on 20 Jul 2018

HAL is a multi-disciplinary open access archive for the deposit and dissemination of scientific research documents, whether they are published or not. The documents may come from teaching and research institutions in France or abroad, or from public or private research centers. L'archive ouverte pluridisciplinaire **HAL**, est destinée au dépôt et à la diffusion de documents scientifiques de niveau recherche, publiés ou non, émanant des établissements d'enseignement et de recherche français ou étrangers, des laboratoires publics ou privés. Submitted to Geochimica et Cosmochimica Acta

1	Reduced gas seepages in ophiolitic complexes:
2	Evidences for multiple origins of the H_2 - CH_4 - N_2 gas mixtures
3	
4	Christèle Vacquand ^a , Eric Deville ^a , Valérie Beaumont ^a , François Guyot ^b , Olivier
5	Sissmann ^a , Daniel Pillot ^a , Carlo Arcilla ^c , Alain Prinzhofer ^{a, d}
6	
7	^a IFP Energies nouvelles, 1 & 4 avenue de Bois-Préau, 92852 Rueil-Malmaison Cedex,
8	France
9	^b IMPMC, Sorbonne Universités, MNHN, UPMC, CNRS, 61 rue Buffon, 75005 Paris, France
10	^c National Institute of Geological Sciences, University of the Philippines, Diliman, Quezon
11	City, Philippines
12	^d Present address: GEO4U, Praia de Botafogo 501, 22250-040 Rio de Janeiro, Brazil
13	
14	Key-words: ophiolite, serpentinization, hydrogen, abiotic methane, deep nitrogen
15	
16	
17 18	Corresponding author: Eric Deville
19	E-mail address: eric.deville@ifpen.fr
20	Telephone number: +33 1 47 52 69 54
21 22	
23	
24	
25	Highlights
26 27	 ⇒ Gas generation during serpentinization ⇒ Deep origin of nitrogen seepages in obducted ophiolitic complexes
27 28	 ⇒ Deep origin of nitrogen seepages in obducted ophiolitic complexes ⇒ Multiple sources of gas and gas mixing in ophiolitic complexes
28 29	 ⇒ Multiple sources of gas and gas mixing in opnionite complexes ⇒ Multiple sources of carbon during abiotic methane generation
30	

31 ABSTRACT

32

33 This paper proposes a comparative study of reduced gas seepages occurring in ultrabasic to basic rocks outcropping in ophiolitic complexes based on the study of seepages from Oman, 34 the Philippines, Turkey and New Caledonia. This study is based on analyses of the gas 35 chemical composition, noble gases contents, stable isotopes of carbon, hydrogen and nitrogen. 36 These seepages are mostly made of mixtures of three main components which are H₂, CH₄ 37 and N₂ in various proportions. The relative contents of the three main gas components show 4 38 distinct types of gas mixtures (H₂-rich, N₂-rich, N₂-H₂-CH₄ and H₂-CH₄). These types are 39 40 interpreted as reflecting different zones of gas generation within or below the ophiolitic complexes. In the H₂-rich type associated noble gases display signatures close to the value of 41 42 air. In addition to the atmospheric component, mantle and crustal contributions are present in the N₂-rich, N₂-H₂-CH₄ and H₂-CH₄ types. H₂-bearing gases are either associated with ultra-43 44 basic (pH 10-12) spring waters or they seep directly in fracture systems from the ophiolitic 45 rocks. In ophiolitic contexts, ultrabasic rocks provide an adequate environment with available Fe^{2+} and alkaline conditions that favor H₂ production. CH₄ is produced either directly by 46 reaction of dissolved CO₂ with basic-ultrabasic rocks during the serpentinization process or in 47 a second step by H_2 -CO₂ interaction. H_2 is present in the gas when no more carbon is 48 available in the system to generate CH₄. The N₂-rich type is notably associated with relatively 49 high contents of crustal ⁴He and in this gas type N₂ is interpreted as issued mainly from 50 sediments located below the ophiolitic units. 51

52

53

54 Introduction

55

Serpentinization generates natural emission of H₂ on Earth. The process is inherent to 56 exposure of reduced mantle rocks to hydration conditions in a wide range of thermal 57 conditions, at least up to the critical temperature of water (374°C). This occurs commonly at 58 mid-oceanic ridges where hydrothermal fluid circulation at high temperature provides 59 conditions for ferromagnesian mineral alteration. Indeed, at mid-oceanic ridges H₂-rich fluids 60 61 are associated with N₂ and CH₄ contents and on black smokers with CO₂ (Welhan and Craig, 1979; Kelley and Früh-Green, 1999; Charlou et al., 2002; Kelley et al., 2001, 2005; Gallant 62 and Von Damm, 2006; Kumagai et al., 2008; and others). Natural H₂ seepages are also 63 reported onshore, in former oceanic rocks present in ophiolite complexes. Notably, H₂ 64 65 seepages associated with these ultrabasic rocks have been reported in the Sultanate of Oman (Neal and Stanger, 1983; Sano et al., 1993; Vacquand, 2011; Boulart et al., 2013; Miller et al., 66 67 2016), the Philippines (Abrajano et al. 1988, 1990) and Turkey (De Boer et al., 2007; Hosgörmez et al., 2008; Etiope et al., 2011). These gas seepages are often associated with 68 ultra-basic springs (pH 10-12) that are present in many basic-ultrabasic rock exposures. Such 69 ultra-basic waters have been interpreted as evidences of active serpentinization (Barnes et al., 70 1967, 1978; Neal and Stanger, 1983; Abrajano et al., 1988, 1990; Sano et al., 1993; Bruni et 71 al., 2002; Cipolli et al., 2004; Deville et al., 2011; Szponar et al., 2013; Etiope et al., 2013; 72 Chavagnac et al., 2013; Cardace et al., 2015; Meyer-Dombard et al., 2015; Woycheese et al., 73 74 2015; Deville and Prinzhofer, 2016). In these cases, H_2 -rich gas is either dissolved or present as free gas bubbling in the ultra-basic water. In other cases, H₂-rich gas seepages occur in 75 rock fractures and can locally burn spontaneously. This is notably the case of the famous 76 Chimaera near Antalya, place of the first Olympic flame, which are known to be burning 77 since antiquity (De Boer et al., 2007; Hosgörmez et al., 2007, 2008) and the site of "Los 78 Fuegos Eternos" in the Philippines known since the Spanish colonization (Abrajano et al., 79 1988, 1990). H₂-bearing gases discovered in ophiolitic rocks onshore show lower contents in 80 helium than those discovered in terrestrial context in non-ophiolitic rocks (Coveney et al, 81 1987; Ikorsky et al., 1999; Sherwood-Lollar et al., 2007; Larin et al., 2015; Zgonnik et al., 82 2015; Guélard et al., 2017). 83

H₂ is generally considered as produced by water reduction that occurs simultaneously to the hydration of ultrabasic or basic rocks, *i.e.*, according to serpentinization reactions. In the case of ophiolitic settings, it is generally supposed to happen at low temperature (Moody, 1976;

Neal and Stanger, 1983; Abrajano et al., 1988; Etiope et al., 2011). The process driving this 87 reduction is the change of valence of transition metals, notably ferrous iron Fe^{II} into ferric 88 iron Fe^{III}, iron being the most abundant transition metal in ultrabasic and basic rocks. Fe^{II} is a 89 major component in ultrabasic rocks in the ophiolitic units within minerals such as olivine and 90 pyroxene. It contributes to the formation of Fe^{III}-bearing minerals, such as magnetite. These 91 mineral assemblages are observed in the field, where peridotites are largely serpentinized, 92 mostly along fracture systems. The question of H₂ provenance in oceanic hydrothermal 93 context has been largely approached by petrographic studies and experimental simulations 94 95 (Allen and Seyfried, 2003; Yoshizaki et al., 2009; Klein et al., 2009; Marcaillou et al. 2011; Neubeck et al. 2011; Shibuya et al., 2015) and numerical modelling (McCollom and Bach, 96 2009; Klein et al., 2009; Marcaillou et al., 2011). Fe^{II} is initially provided by different 97 minerals (such olivine and pyroxene) in the first stages of hydration, but also by serpentine or 98 ferrous iron hydroxide, which are produced by the alteration processes, thus allowing the H_2 99 100 production to go on after olivine and pyroxene have all been transformed (Marcaillou et al., 2011). These studies have shown that depending on thermodynamic conditions, temperature, 101 102 water chemistry (notably carbonate content, sulphate content and alkalinity), water/rock ratios, different mineral assemblages and sequences are obtained as by-products together with 103 104 different rates and amounts of H₂. According to the numerical model proposed by McCollom 105 and Bach (2009), the highest rates of H₂ production are obtained at high temperature (about 106 315°C) while serpentine and magnetite are the main mineral assemblage of the by-products. Onshore H₂-bearing gas seepages yield not only H₂ but also methane and nitrogen, resulting 107 in a three-component gas mixture with proportions varying in a very large range. The origin 108 and the processes of generation of CH₄ and N₂ associated to H₂ are still a matter of discussion 109 in terrestrial ophiolitic units. In the present paper, the geochemical properties of reduced gas 110 seepages from four ophiolite massifs: 1) the Semail ophiolite in the Sultanate of Oman, 2) the 111 Zambales ophiolite in the Philippines, 3) the Antalya ophiolite in southern Turkey and 4) the 112 New Caledonia ophiolite are compared in the light of local geological features to better 113 understand the conditions for di-hydrogen, methane and di-nitrogen production in the 114 geological context of these ophiolite complexes (Fig. 1, 2, 3). 115

116

117 Geological settings

118

The ophiolitic units in which this study was conducted correspond to wide ophiolitic massifs(Fig. 1) containing rocks which have not been subjected to high pressure-low temperature

(HP-LT) conditions. Peridotites rocks are little serpentinized in wide areas (much less than 121 ophiolites involved in HP-LT conditions). These ophiolites units have been obducted on 122 sediments (Fig. 2) belonging to different paleogeographic domains, either oceanic or 123 continental, which contain, in all cases, clastics and carbonates. The fractures in the peridotite 124 host serpentine and carbonate veins, mainly Mg-bearing carbonates (magnesite, 125 hydromagnesite and dolomite). In the ophiolite-hosted fractured aquifers, groundwater 126 circulations is controlled by fracture hydraulic conductivity. Ultra-basic surface seepages 127 have been found in these ophiolitic massifs and they generally discharge close to the contact 128 129 between the mantle rocks and overlying former oceanic crust rocks (Moho), and along the basal thrust plane of the ophiolite sequence. This is probably related to favorable drainage 130 conditions in the fractured rocks at the base of the ophiolitic units and to drainage control by 131 the more massive gabbroic units compared to the more fractured peridotites below. They 132 release high pH fluids (commonly higher than 10) which are rich in Ca^{2+} , OH⁻, H₂ and CH₄. 133

More specifically, the Oman ophiolite has been extensively studied, as it is the best large 134 exposed massif of this type in the world (see Hopson et al., 1981; Ceuleneer, 1991; Nicolas et 135 136 al., 1996, 2000; Python and Ceuleneer, 2003; Arai et al., 2006 and many others). This ophiolite corresponds to parts of the oceanic lithosphere of the Arabian Sea which have been 137 138 obducted on the Arabian plate during late Cretaceous times. H2-rich gas seepages associated with Ca²⁺-OH⁻-rich groundwater in the Semail ophiolite of Oman were first studied by Neal 139 and Stanger (1983). They proposed that H_2 is the by-product of a low temperature (20-50°C) 140 serpentinization that depends on Fe^{II} hydroxide availability and oxidation by meteoric water 141 that occurs in 2 stages: 1) oxidation by atmospheric O_2 dissolved in meteoric water; 2) 142 oxidation by water. Sano et al. (1993) provided a new insight by analyzing noble gases. Their 143 results confirmed that H2-rich gas samples are inherited from interaction of meteoric water 144 with Fe^{II} although they propose a high temperature for the reaction (300°C). 145

In the Philippines, gases were sampled in the Zambales massif, which is located in the north-146 western part of the Luzon Island (Nicolas and Violette, 1982; Hawkins and Evans, 1983; 147 148 Abrajano et al., 1988; Yumul et al., 1998; Encarnacion et al., 1999). The gas seepages occur either as bubbling in alkaline springs or seeping out from fractured rocks, locally 149 spontaneously burning as, for instance, in Los Fuegos Eternos and Nagsasa. Gas seepages in 150 the Zambales massif were first studied by Abrajano et al. (1988; 1990). In their paper, they 151 concluded that both mantle origin and serpentinization are consistent with their analytical 152 results and they proposed a temperature of 110-125°C for serpentinization. 153

The ophiolite of the Antalya region, in southern Turkey, has been extensively studied (Juteau 154 et al., 1977; Robertson and Woodcock, 1980; Glover and Robertson, 1998a, b). Also, the 155 associated sedimentary sequences have been investigated (Bozcu and Yagmurlu, 2001), while 156 oil seepages have also been observed less than 20 km away from the Chimaera site 157 (Hosgörmez et al., 2008). The site of the Chimaera gas seepage has the most spectacular gas 158 outlet since the flames are more intense than those in Zambales, Philippines, and are also 159 more colorful because of a greater content in methane, relatively to the H₂. H₂ seepages 160 associated with the site of the first Olympic fire was first reported by Hosgörmez et al. (2008). 161 From their chemical and isotopic study, they concluded that gas seepages originate from both 162 163 thermogenic maturation of organic matter and serpentinization. In a later publication, Etiope et al. (2011) confirmed previous conclusions and proposed a temperature lower than 100°C 164 165 for serpentinization.

The ophiolite of New Caledonia is among the largest onshore massifs of ultrabasic rocks 166 167 preserved on Earth. The peridotites nappe was emplaced during Eocene times over (1) a basement of arc-derived formations of Pre-Cretaceous age which are overlain by basalts and 168 169 formations of the Central Range that include sandstones, siltstones, graywackes, claystones with coal of Cretaceous age and Tertiary carbonate turbidites and volcaniclastic deposits, and 170 171 (2) a tectonic unit of oceanic basalts of Upper Cretaceous to Eocene age, with back-arc or fore-arc affinities which underlies the peridotites nappe (Paris, 1981). H₂-bearing gas 172 seepages associated to alkaline to hyper-alkaline waters were found in the southern part of the 173 Massif du Sud (bay of Prony) within the peridotite nappe (Deville et al., 2010; Monnin et al., 174 2014; Deville and Prinzhofer, 2016), while N₂-rich seepages were found below the ophiolitic 175 units in the area of La Crouen (Deville and Prinzhofer, 2016). 176

177

178 Materials and methods

179

Gases were sampled in stainless steel tubes with helium-proof valves for chemical composition and noble gas analyses and in glass tubes for stable isotopic composition analyses. Gas sampling devices were evacuated (10^{-3} Pa vacuum) before sampling. When possible, stainless steel tubes were swept twice by the sampled gas. When gas was collected in water springs, streams or in the sea (Oman, some places in the Philippines and New-Caledonia), pH, Eh and temperature were measured directly in the field (Table 1).

The chemical compositions of gases were determined by gas chromatography (GC) with aVarian GC3800. Measurement uncertainties are below 0.01% mol for hydrocarbons (FID) and

for other gases (TCD). The measurements of the isotopic ratios ${}^{13}C/{}^{12}C$ (CH₄ and CO₂) and 188 D/H in (CH₄ and H₂) were performed on a MAT 253 (Thermo Fischer) mass spectrometer 189 coupled with a gas chromatograph (GCC-IR-MS). The results are reported in δ units relative 190 to Pee Dee Belemnite (PDB) for carbon and Standard Mean Ocean Water (SMOW) for 191 hydrogen, respective analytical uncertainties being of 0.5‰ and 5‰. Nitrogen isotopic 192 compositions were measured relative to air with a MAT 253 mass spectrometer. N₂ has been 193 purified in a vacuum line. CH₄ and H₂ were oxidized in a Cu-oxide oven to CO₂ and water 194 vapor, respectively. These produced gases were cryogenically trapped for separation from N₂. 195 Analytical uncertainty for the measurement of δ^{15} N is lower than 0.1‰. 196

197 The noble gases elementary compositions were determined by quadrupole mass spectrometry 198 (Table 2). The QUADRAR line allows determining the contents of ⁴He, ²⁰Ne, ³⁶Ar and Kr. 199 The mass spectrometer is a Prisma quadripole QMA/QME200 (Pfeiffer Vacuum) with an 200 open ion source. The analyzer allows measurements of compounds with a mass over charge 201 ratio from 0 to 100. Global relative uncertainties for quantification of noble gases with this 202 method are within the following range: He: ±15%; Ne: ±20%; Ar: ±10%; Kr: ±12%.

Helium isotopic ratios and contents were determined with a high-resolution magnetic sector mass spectrometer Micromass GV 5400 equipped with a modified Nier type electron impact source (Bright). The global relative uncertainty (1 σ) on the quantification of ⁴He is ±4%. The uncertainty on the quantification of the ³He/⁴He ratio is ±2%.

207

208 **Results**

209

210 The sites studied in Oman are scattered over Northern Oman and comprise 14 spots of gas bubbling in water (Fig. 1A). Most of the gas samples were taken in ultra-basic springs of the 211 Semail ophiolite and three samples were taken in non-alkaline thermal springs (Rustaq, 212 Nakhal and Al Ali) seeping from formations structurally located below the ophiolite nappe 213 (Table 1). In the Philippines, 3 spots were sampled in the Zambales ophiolite. One site 214 (Mangatarem) corresponds to an ultra-basic thermal spring with abundant bubbling gas, 215 whereas the two others correspond to gas directly seeping from fractures of the peridotites 216 (Table 1). One site corresponds to the Los Fuegos Eternos burning gas close to the Coto 217 Chromite mine (Abrajano et al., 1988, 1990), the other one is located above the Nagsasa bay 218 (Abrajano et al., 2006; Fig. 1B). The gas vents sampled in Turkey were seeping out of the 219 fracture system of the ophiolite unit in the area of Chimaera, south of Antalya (Fig. 1C). In 220

New Caledonia, all gas samples were bubbling in water (some in alkaline springs of the area
of the bay of Prony, others in the non-alkaline thermal springs of the area of La Crouen;
Deville and Prinzhofer, 2016; Fig. 1D).

224

225 *Chemical and isotopic composition of the gas*

226

The gas chemical compositions are listed in Table 1. Gas mixtures contain H_2 , N_2 and CH_4 as major components. Figure 4 displays H_2 , N_2 and CH_4 molecular contents of all samples in a triangular diagram. Four distinct types of gas mixtures can be identified according to their respective contents in H_2 , CH_4 and N_2 . Three of these types are associated with water seeps: H_2 -rich type; N_2 - H_2 - CH_4 type and N_2 -rich type. The water properties associated to these gas seepages are listed in Table 1 and illustrated on a Pourbaix diagram on figure 5. The last type $(H_2$ - CH_4) corresponds to gas seepages in fractures without associated water flow.

Carbon and hydrogen isotopic composition (δ^{13} C and δ D) of H₂, CH₄, CO₂ and nitrogen isotopic composition (δ^{15} N) of N₂ are reported in Table 2. δ D of H₂ values are very negative and comprised in a narrow range from -756 to -699‰, except for the sample from Nagsasa (Philippines) with δ D of H₂ = -664‰ (Fig. 6, 7). The highest values of δ D of CH₄ correspond to the highest contents of methane (Fig. 8A). Relative carbon and hydrogen isotopic compositions of methane are presented in Figure 8B. High values of δ^{13} C of CH₄ were obtained, up to +7.9‰, while δ D of CH₄ are ranging from -428 to -130‰.

Hydrogen isotopic fractionation between H_2 and CH_4 depends on seepage types. The highest isotopic fractionations between species are observed on dry seepages where δD values of methane are the highest recorded in this study (Table 2). The nitrogen isotopic compositions were also measured for 4 samples. $\delta^{15}N$ values range from -0.3 to +0.5‰ (Table 2).

Noble gases contents and their isotopic ratios, when measured, are given in Table 2. The samples of the H₂-rich type are very close to the air end-member with a slight crustal contribution. Those of the N₂-H₂-CH₄ type show higher N₂ and CH₄ contents and present either a crustal (Oman), or mantle (Kaoris, New Caledonia) or crust plus mantle contribution (Oman). The samples of the H₂-CH₄ type present both crustal and mantle contributions, with a very marked mantle contribution for the Nagsasa sample (Zambales, Philippines). N₂-rich samples are made of a mixing between air and crust end-members.

252

253 Gas types

254

According to the gas compositions, four types can be defined (Fig. 4):

1) The H_2 -rich type shows dominant H_2 contents (61.0 to 87.3% mol) associated with some N_2 256 (less than 35% mol) and some CH_4 (less than 20 mol%; Fig. 4 and 8A). This type is 257 encountered in Oman (Neal and Stanger, 1983; Sano et al., 1993; Deville et al., 2010, 2011; 258 Vacquand, 2011; Boulard et al., 2013; Miller et al., 2016) and this type of gas exclusively 259 seeps as bubbles from ultra-basic springs (pH between 11 and 12; Fig. 5) associated to 260 negative to very negative Eh (from -45 to -780 mV; Fig. 5; table 1). In addition to the high 261 OH ion concentration responsible for the high pH, the waters are calcium-rich (Neal and 262 Stanger, 1985). Consequently, in the alkaline springs, spectacular precipitations of calcium 263 carbonate (calcite and aragonite) are observed due to the reaction of Ca²⁺ and OH⁻ ions with 264 the CO_2 of the atmosphere (see supplementary material). These waters show high electrical 265 conductivities in accordance with their relatively high salinity, essentially related to the 266 presence of Cl⁻ and Na⁺ ions (Cl⁻ between 120 and 380 mg/l; Na⁺ between 150 and 420 mg/l; 267 Neal and Stanger, 1985; Kelemen et al., 2011). The temperatures of these sources are almost 268 ambient to slightly warm (between 22.5 and 35 °C). The δ^{13} C values of methane are very high 269 (among the highest values known on Earth, between -13 and +8‰; Table 2; Fig. 8B). The gas 270 composition shows N₂ vs fossil noble gas 36 Ar ratios (Table 2; Fig. 9) comprised between the 271 air and water in equilibrium with air (classically mentioned as ASW for Air Saturated Water). 272 273

- 2) The N_2 - H_2 - CH_4 type is characterized, by higher N₂ values (from 45 to 65 mol%) compared 274 275 to the previous gas type. Therefore N₂ becomes the main gas. H₂ contents range from 25 to 36 mol%. CH₄ concentrations are similar to those of the H₂-rich type (below 20 mol%; Fig. 4). 276 277 This second gas type is mainly found in New Caledonia (Deville and Prinzhofer, 2016) but also in some springs of Oman and of the Philippines. This type of gas mixture seeps also in 278 279 ultra-basic springs. These springs are generally warmer than those of the H₂-rich type, up to 40.1°C in New Caledonia and pH values are slightly lower, ranging from 10.5 to 11.3. They 280 281 are, as well, associated with precipitations of calcium carbonate (see supplementary material). The $N_2/^{36}$ Ar ratios of this gas type are different from the previous type and higher than those 282 recorded for ASW and air (Table 2; Fig. 9). These ratios are also correlated with $H_2/^{36}Ar$ and 283 ${}^{4}\text{He}/{}^{36}\text{Ar}$ ratios (Deville and Prinzhofer, 2016). $\delta^{13}\text{C}$ of methane recorded for this gas type 284 ranges between -38.5 and -32.4‰ (Deville and Prinzhofer, 2016). 285
- 286

3) In the N_2 -rich type, the dominant gas compound is N_2 (over 91 mol%). Gas mixture is H_2 -287 free with low CH₄ contents (up to 2.7 mol% in New Caledonia), plus substantial amounts of 288 helium (values above 0.1 mol%). This type of springs was found in Oman (Sano et al., 1993; 289 Vacquand, 2011) and New Caledonia (Deville and Prinzhofer, 2016) where they occur in the 290 same structural position, *i.e.*, at the base of ophiolitic nappes (either in the sole of the nappes 291 or in the sediments immediately below the nappes). δ^{13} C values of CH₄ in this type are 292 between -39.2 and -12.1‰. These gases come out in the form of bubbling springs with less 293 294 alkaline water than previously recorded (pH from 7.5 to 10) and variable Eh (from -230 to +146 mV). The N₂/ 36 Ar ratios are very high (Table 2; Fig. 9). R/Ra ratios of the gases are 295 consistently low (between 0.06 and 0.08, except for the sample collected in Al Ali where it 296 was not possible to avoid air contamination because of access difficulties when sampling the 297 gas and high temperature of the spring, above 66°C; Tables 1 and 2; Fig. 10). The dissolved 298 species in the associated waters are very different from those of the waters containing H_2 299 gases. They show lower concentrations of Na^+ and K^+ ions and contain HCO_3^- ions, which is 300 not the case of the ultra-basic springs with H₂ seepages (Neal and Stanger, 1985). In all cases 301 these springs are warm to hot (from 37.9 to above 66°C; Table 1). 302

303

304 4) The H_2 -CH₄ type shows mostly H_2 and CH₄ in variable proportions. This type of gas vent is characterized by focused and relatively high gas flows (> 1 l/s), coming directly out of the 305 rock fractures in the absence of water. This gas type was found in the Philippines and in 306 Turkey where it was mentioned respectively by Abrajano et al. (1988; 2006) and Hosgörmez 307 et al. (2008). It has not been found in New Caledonia but Neal and Stanger (1983) mentioned 308 309 locally focused high gas flows seeping out directly from fractures of ultrabasic rocks in Oman (> 10 l/s). The CH₄/H₂ ratio is commonly higher compared to the types associated to alkaline 310 311 springs, except for the case of Nagsasa in the Philippines. The gas is able locally to spontaneously ignite as it is the case in Turkey (Chimaera) and the Philippines (Los Fuegos 312 313 Eternos and Nagsasa) forming visible flames when the CH₄/H₂ ratio is high. Nitrogen is nearly absent of these dry gas seepages (less than 2 mol%; Fig. 4) whereas since the gas is 314 seeping out from fractures of rocks located above the water table, we would have expected 315 that the gas would be much more easily naturally contaminated by air than in the previous 316 cases which are bubbling in water. Indeed, these H₂-CH₄ gases do not display predominantly 317 atmospheric features and ²⁰Ne and ⁸⁴Kr concentrations are quite low compared to other types 318 of gas mixtures (Table 2). δ^{13} C values of CH₄ are high and fairly constant (between -12 and -319

320 5‰; Fig. 8), as well as δD of CH₄ which range from -175 to -130‰. The δD values of CH₄

321 are higher when compared to the H_2 -rich and N_2 - H_2 - CH_4 gas types (Table 1), while the δD

values of H_2 vary between -756 and -664‰, generally in the same order of magnitude as those

recorded in the H₂-rich and N₂-H₂-CH₄ gas types (Table 1; Fig. 6). The differences of δD

values of CH₄ suggest different processes for CH₄ genesis and probably different sources for

- 325 hydrogen and carbon (see discussion below).
- 326

327 Discussion

328

329 *Main characteristics of the different gas types*

330

331 Comparing the different gas types, several characteristic features can be noticed. Gases bubbling in prings always contain N₂ that is not related to air contamination (see below), 332 while gas seepages in fractures without associated water flows are N₂-poor. The gas bubbling 333 in springs show CH₄ contents that never exceed 20 mol%. The specificity of the H₂-CH₄ gas 334 type seeping in fractures without associated water flow is that their CH₄ contents locally reach 335 high levels and that δD of CH₄ is significantly higher compared to the δD of CH₄ in the other 336 gas types (Fig. 8). The water temperature tends to increase in the different types of springs 337 338 from the H₂-rich, to the N₂-H₂-CH₄ and to the N₂-rich gas types (Table 1). Gas bubbling in springs is associated to ultra-basic conditions only when H₂ is present, whereas water is less 339 340 or not basic in the springs of the N₂-rich gas type. We propose that the chemical characteristics that define gas types reflect differences in origin and transport pathways of gas 341 342 mixtures.

343

344 Hydrogen origin

345

As mentioned in introduction, H_2 sources of gas seepages in ophiolitic contexts are classically credited to modern hydration processes at low temperature during the weathering of ultrabasic and basic rocks (mostly peridotite and gabbro). At depth, within ophiolitic rocks, biological production of H_2 by fermentation processes is probably a sluggish process due to the paucity of potential organic substrates. High-temperature serpentinization (above 300°C) is a wellknown process but at temperatures below 300°C serpentinization can occur as well (Moody 1976). Indeed, experimental studies simulating land-based peridotite systems have shown that

H₂ can be generated during serpentinization at temperatures below 100°C (Mayhew et al., 353 2013; Okland et al., 2014; Neubeck et al., 2011). On hydrogen-bearing gas seepages 354 associated with high pH waters in ophiolitic context (Neal and Stanger 1983; Sano et al. 355 1993; Cipolli et al. 2004; Hosgörmez et al. 2008; Abrajano et al., 2006; Vacquand, 2011), H₂ 356 would result from the interaction between ultrabasic rocks and water flows at depth in the 357 fracture system, in anoxic conditions, by reduction of water and oxidation of metals (Fe^{II}, 358 Mn^{II}, Ni^{II}...), Fe^{II} being by far the most abundant electron donor in ultrabasic-basic rocks. 359 During the serpentinization process, Fe^{II} -rich minerals, such as olivine $[(Mg^{II}, Fe^{II})_2 SiO_4]$ are 360 oxided and form Fe^{III}-bearing minerals, such as magnetite [Fe₂^{III}Fe^{II}O₄] or Fe^{III}-bearing 361 serpentine (Evans et al., 2008), with coeval reduction of water generating H₂. Olivine is a 362 magnesium-iron nesosilicate forming a solid solution series between a Mg-endmember and a 363 Fe- endmember. During olivine dissolution, the olivine Fe-endmember (fayalite, Fe₂SiO₄) 364 tends to react as, 365

366

$$367 \quad 3 \operatorname{Fe}_2 \operatorname{SiO}_4 + 2 \operatorname{H}_2 \operatorname{O} \to 2 \operatorname{Fe}_3 \operatorname{O}_4 + 3 \operatorname{SiO}_2 + 2\operatorname{H}_2$$
(1)
$$368 \quad Fayalite + water \to Magnetite + silica + dihydrogen$$

369

At temperature below 150°C, dissolution of the olivine Fe-endmember is even 370 thermodynamically more favorable when Fe-chrysotile is formed (Oze and Sharma, 2005) 371 according to the following reaction, 372

373

$$374 \quad 6 \text{ Fe}_2 \text{SiO}_4 + 7 \text{ H}_2 \text{O} \rightarrow 3 \text{ Fe}_3 \text{Si}_2 \text{O}_5 (\text{OH})_4 + \text{Fe}_3 \text{O}_4 + \text{H}_2$$

$$375 \quad Fayalite + water \rightarrow Fe\text{-}Chrysotile + Magnetite + dihydrogen$$

$$(2)$$

376

The Mg-endmember of olivine (Forsterite, Mg₂SiO₄) reacts as, 377

378

379
$$2 \operatorname{Mg_2SiO_4} + 3 \operatorname{H_2O} \rightarrow \operatorname{Mg_3Si_2O_5(OH)_4} + \operatorname{Mg^{2+}} + 2OH^-$$
 (3)
380 Forsterite + water \rightarrow Chrysotile + magnesium ions + hydroxyl ions

381

In presence of dissolved inorganic carbon (DIC) in subsurface, Mg²⁺ ions are consumed to 382 produce magnesium-bearing carbonates (which are widespread in fractures systems of all the 383 ophiolitic massify studied here; see below), and (if available) remaining Mg^{2+} ions are prone 384 to react with OH⁻ to form brucite, Mg(OH)₂ (which is commonly found in the ultra-basic 385 springs studied here, notably in Oman; Neal and Stanger, 1984) leaving finally OH available 386

in solution. In the case of New Caledonia, where alkaline seepages interact with sea water, this results in massive production of brucite due to the reaction between OH⁻ and Mg²⁺present in sea water as it is the case of the seepages studied in New-Caledonia (Launay and Fontes, 1985). More generally, as proposed by different authors, the coupled hydration of Mg-olivine and Ca-bearing pyroxene of peridotite rocks makes the water enriched in Ca²⁺ and OH⁻ (Barnes et al., 1967; Neal and Stanger, 1984; Bruni et al., 2002; Kelemen et al., 2011; Miller et al., 2016),

394

$$4 \text{ Mg}_2 \text{SiO}_4 + \text{CaMgSi}_2 \text{O}_6 + 7\text{H}_2 \text{O} \rightarrow 3 \text{ Mg}_3 \text{Si}_2 \text{O}_5 (\text{OH})_4 + \text{Ca}^{2+} + 2\text{OH}^-$$

$$4 \text{ Mg}_2 \text{SiO}_4 + \text{CaMgSi}_2 \text{O}_6 + 7\text{H}_2 \text{O} \rightarrow 3 \text{ Mg}_3 \text{Si}_2 \text{O}_5 (\text{OH})_4 + \text{Ca}^{2+} + 2\text{OH}^-$$

$$4 \text{ Mg}_2 \text{SiO}_4 + \text{CaMgSi}_2 \text{O}_6 + 7\text{H}_2 \text{O} \rightarrow 3 \text{ Mg}_3 \text{Si}_2 \text{O}_5 (\text{OH})_4 + \text{Ca}^{2+} + 2\text{OH}^-$$

$$4 \text{ Mg}_2 \text{SiO}_4 + \text{CaMgSi}_2 \text{O}_6 + 7\text{H}_2 \text{O} \rightarrow 3 \text{ Mg}_3 \text{Si}_2 \text{O}_5 (\text{OH})_4 + \text{Ca}^{2+} + 2\text{OH}^-$$

$$4 \text{ Mg}_2 \text{SiO}_4 + \text{CaMgSi}_2 \text{O}_6 + 7\text{H}_2 \text{O} \rightarrow 3 \text{ Mg}_3 \text{Si}_2 \text{O}_5 (\text{OH})_4 + \text{Ca}^{2+} + 2\text{OH}^-$$

$$4 \text{ Mg}_2 \text{SiO}_4 + \text{CaMgSi}_2 \text{O}_6 + 7\text{H}_2 \text{O} \rightarrow 3 \text{ Mg}_3 \text{Si}_2 \text{O}_5 (\text{OH})_4 + \text{Ca}^{2+} + 2\text{OH}^-$$

$$4 \text{ Mg}_2 \text{SiO}_4 + \text{CaMgSi}_2 \text{O}_6 + 7\text{H}_2 \text{O} \rightarrow 3 \text{ Mg}_3 \text{Si}_2 \text{O}_5 (\text{OH})_4 + \text{Ca}^{2+} + 2\text{OH}^-$$

$$4 \text{ Mg}_2 \text{SiO}_4 + \text{CaMgSi}_2 \text{O}_6 + 7\text{H}_2 \text{O} \rightarrow 3 \text{ Mg}_3 \text{Si}_2 \text{O}_5 (\text{OH})_4 + \text{Ca}^{2+} + 2\text{OH}^-$$

$$4 \text{ Mg}_2 \text{SiO}_4 + \text{CaMgSi}_2 \text{O}_6 + 7\text{H}_2 \text{O} \rightarrow 3 \text{ Mg}_3 \text{Si}_2 \text{O}_5 (\text{OH})_4 + \text{Ca}^{2+} + 2\text{OH}^-$$

$$4 \text{ Mg}_2 \text{SiO}_4 + \text{CaMgSi}_2 \text{O}_6 + 7\text{H}_2 \text{O} \rightarrow 3 \text{ Mg}_3 \text{Si}_2 \text{O}_5 (\text{OH})_4 + \text{Ca}^{2+} + 2\text{OH}^-$$

$$4 \text{ Mg}_2 \text{SiO}_4 + \text{Ca}^{2+} \text{O}_6 \text{O}_6 + 7\text{H}_2 + 7$$

397

As such, the interaction between peridotite and water during serpentinization is a potential source of H_2 caused by ferrous iron oxidation and water reduction associated with a rise of pH due to OH⁻ production and associated with the presence of Ca²⁺ in the ultra-basic water. The richer in iron is the olivine, the more H_2 and the less OH⁻ are produced.

It has been experimentally demonstrated that highly fractured/altered peridotite is more prone to generate H_2 than a massive unaltered peridotite suggesting a role of the reacting surfaces and possibly that Fe^{II}-bearing secondary formed minerals, such as Fe^{II}-bearing brucite and serpentine, and the presence of N-species may also contribute to form H_2 (experiments at 25°C; Okland et al., 2014, see also Klein et al., 2015).

The conditions of generation of H₂ can be estimated notably using hydrogen isotopic data. In 407 408 the studied ophiolitic massifs, whatever are the characteristics of the H₂-bearing gas types, δD values of H_2 are all very low in the analyzed gas samples (between -756 and -664‰). 409 Abrajano (1988) mentioned , δD values of H₂ at -581 and -599‰ in the Los Fuegos Eternos 410 411 of the Philippines. The lowest values are among the lowest recorded on Earth and they are significantly lower compared to δD of H₂ of hydrothermal sites on mid-oceanic ridges for 412 which the values are more dispersed and generally higher (between -700 and -300‰; Fig. 6). 413 δD values of H₂ observed in oceanic settings decrease with temperature and appear as a 414 thermometer for H₂ production at isotopic equilibrium with seawater (Proskurowski et al., 415 2006). Low δD values of H_2 in ophiolitic massifs are classically considered as revealing 416 417 relatively low temperatures of the generation of H₂ (Neal & Stanger 1983). Indeed, using either (1) the Horibe and Craig (1995) H₂O-H₂ and CH₄-H₂ geothermometers which consider 418 isotope fractionations between liquid H₂O or CH₄ and H₂, or (2) Bottinga's 1969 water vapor-419 hydrogen method, this strongly suggests that the generation of H₂ occurred at lower 420

temperature conditions than at most of the hydrothermal vents of mid-oceanic ridges. H₂O-H₂ 421 is seen as the preferred geothermometer but it implies that chemical equilibrium between H₂ 422 and H₂O has been reached (see discussion below). It is possible that chemical and isotopic 423 equilibrium have been achieved between H₂ and CH₄ (see the following paragraph). Whatever 424 the geothermometer used, either the Horibe and Craig (1995; Fig. 7) H₂O-H₂ and CH₄-H₂. 425 geothermometers, or the Bottinga (1969) geothermometer, we obtained relatively narrow 426 windows of temperature conditions in the ranges 17 to 42°C for H₂ of the H₂-rich type and 427 24-50°C for H₂ of the N₂-H₂-CH₄ gas type, whereas the temperature conditions seem much 428 more heterogeneous and reach much higher temperatures in the H₂-CH₄ gas type, notably for 429 the samples of the Philippines (up to 136°C, taking into account the δD_{H2} values from 430 Abrajano et al., 1988). 431

To decipher the conditions of generation of H_2 , it is possible to compare H_2 contents with 432 those of other compounds such as noble gases tracers (Ballentine et al., 2002a and b; Zhou et 433 al., 2005; Burnard et al., 2013; Prinzhofer, 2013; Prinzhofer and Deville, 2013). Notably, the 434 H₂-rich gas type displays $N_2/{}^{36}$ Ar ratios between ASW and air (Table 2; Fig. 9). These 435 features are consistent with a genesis process involving surface water charged with dissolved 436 437 atmospheric components (ASW) as the main fluid reacting with the rock for H_2 production. In this case, H₂O inherited from meteoric water, initially in equilibrium with atmospheric 438 components, is probably consumed at depth in the fracture system of the ophiolites by 439 water/mineral interactions. Following this interpretation, as a consequence of water 440 consumption and H₂ production, initial gas/water equilibrium with atmosphere is disrupted 441 and atmospheric nitrogen and noble gases are mixed with neo-formed gases (H₂ and CH₄) and 442 443 migrate upwards with no further addition of another gas component. The preservation of atmospheric relative proportions of fossil noble gases (²⁰Ne, ³⁶Ar, ⁸⁴Kr) suggests that these 444 groundwaters reacted at a relatively shallow depth. For deeper depths of gas/water phases 445 interaction, the difference of noble gas solubility from the surface conditions' ones (as P and 446 T are much higher) would fractionate the relative proportions of these compounds. The ⁴He 447 contents (< 20 ppm), are in good agreement with Neal and Stanger's (1985) interpretation 448 which asserts that Ca²⁺-OH⁻ water originates from meteoric water recharging at high 449 elevations. The presence of ⁴He in subsurface gas is classically interpreted as the result of a 450 lengthy residence time at depth allowing ⁴He to accumulate significantly due to natural 451 radioactive decay of ²³⁵U, ²³⁸U and ²³²Th present in crustal rocks (Ballentine and Burnard, 2002). 452 Paukert et al. (2012) considered, from their modelling of CO₂ consumption, that such 453 meteoric waters reached its high pH values after 6500 years. This geological short time frame 454

455 is consistent with the low ⁴He contents of these gases, which are roughly displaying
456 atmospheric signatures.

457 Considering the N₂-H₂-CH₄ and H₂-CH₄ gas types, the interpretation that H₂ generation is 458 simply a result of interaction between meteoric water and ophiolitic rocks is not sustainable 459 anymore because, notably, N₂/ 36 Ar ratios are not comprised between ASW and air and noble 460 gas contents are different from Air or ASW. This is consistent with a H₂ generation process 461 which occurred deeper than in the H₂-rich gas type, in higher temperature conditions as 462 already suggested by δD values of H₂.

463

464 Methane origin

465

Methane generation associated with fluid-rock interaction in ophiolitic contexts remains 466 unclear. In terrestrial ultrabasic-basic contexts at moderate temperatures (below 150°C), 467 methane is interpreted to result from carbon hydrogenation involving mainly sources of 468 inorganic carbon. Methane so formed is termed abiotic (or abiogenic), and is thought to be 469 470 produced by chemical reactions that do not directly involve organic matter (see discussion in Etiope and Sherwood Lollar, 2013; with references therein). Eventually, according to the 471 geological conditions, methane produced by fluid-rock interaction can be mixed with biotic 472 methane produced either by microbial processes or by thermogenic degradation of organic 473 474 matter in sedimentary rocks.

In the case of hydrogenation processes of carbon, considering potential hydrogen sources 475 (H₂O or H₂), hydrogen in CH₄ can be considered as primary (*i.e.*, issued from H₂O reacting 476 with carbon and preceding H₂ production; Abrajano et al., 1988; Oze and Sharma, 2005; Suda 477 et al. 2014; Okland et al., 2014), or secondary (i.e., issued from an H₂ intermediate by 478 479 reactions between carbon and H₂; Berndt et al., 1996; Foustoukos and Seyfried, 2004: Horita 480 and Berndt, 1999; McCollom and Seewald, 2001; McCollom, 2016; Neubeck et al., 2011). The experiments of Okland et al. (2014) suggest indeed a possible primary production of CH₄ 481 482 during hydration of ultrabasic rocks without an H₂ intermediate, notably with moderately altered peridotites. In both cases, hydrogen is issued from H₂O, either primarily or 483 484 secondarily. Suda et al. (2014), based on a study of hydrogen isotopic data of CH₄, H₂ and H₂O (Fig. 7), defined different domains corresponding to different processes allowing to 485 distinguish CH₄ generation by hydrogenation from water (primary) or from H₂ (secondary). 486 Primary CH₄ production is regarded as a direct interaction between Fe^{II}-rich minerals and 487

dissolved CO₂. CH₄ production tied to ferrous mineral reactions with CO₂ has not yet been 488 fully explored (Neubeck et al., 2016) but there is some indication from experimental reactions 489 of olivine that passivating layers of silica may coat reactive surfaces and slow related CH₄ 490 generation (Garcia et al., 2010). However, early production of CH₄ (before H₂ production) has 491 been documented by experimentation on natural peridotite rocks, at low temperature (25°C), 492 especially on fractured and altered peridotite, and these experiments showed a coeval 493 production of H₂ and CH₄ (Okland et al., 2014), in the same proportions as those measured in 494 this study for the H₂-rich gas type. The presence of CO₂ is a favorable factor for olivine 495 dissolution (Oze and Sharma, 2005), which releases aqueous Fe^{II}. Primary production of CH₄ 496 from H₂O and CO₂ (DIC in water) is achieved in a similar way as the H₂ production through 497 the oxidation of iron (see above). The reaction of the Fe-endmember of olivine in presence of 498 499 dissolved CO_2 can be summarized by the following reaction,

500

501
$$6 \operatorname{Fe}_2\operatorname{SiO}_4 + 2 \operatorname{H}_2\operatorname{O} + \operatorname{CO}_2 \rightarrow 4 \operatorname{Fe}_3\operatorname{O}_4 + 6 \operatorname{SiO}_2 + \operatorname{CH}_4$$
(5)502Fayalite + water + carbon dioxide \rightarrow Magnetite + silica + methane503504while a coeval reaction occurs considering the Mg-endmember,

505

506
$$2 \operatorname{Mg_2SiO_4} + 2 \operatorname{H_2O} + \operatorname{CO_2} \rightarrow \operatorname{Mg_3Si_2O_5(OH)_4} + \operatorname{MgCO_3}$$
 (6)
507 Forsterite + water + carbon dioxide \rightarrow Serpentine + magnesite

508

509 Over geologic time, in natural environments that include fractured and weathered ultrabasic 510 rocks experiencing diverse aqueous geochemical conditions, passivating silica layers may not 511 be widespread allowing the folling reaction,.

512

513
$$3 \operatorname{Mg_2SiO_4} + 4 \operatorname{H_2O} + \operatorname{SiO_2} \rightarrow 2 \operatorname{Mg_3Si_2O_5(OH)_4}$$
 (7)
514 Forsterite + water + silica \rightarrow Serpentine (7)

515

Also, Fe^{II} -bearing brucite-type minerals (for example amakinite) and Fe^{II} -bearing serpentines are also good candidates to react with dissolved CO₂, as suggested by experiments (Okland et al., 2014).

Applying the reasoning of Suda et al. (2014) mentioned above to our samples, would suggest that gases from the H_2 -CH₄ type (dry seepages in fractures) contain methane which is considered as primary while, in water-related seepages, the analytical results are more 522 compatible with a secondary CH_4 generated from an H_2 intermediate (gas samples collected in 523 ultra-basic springs showing δD values of CH_4 between -400 et -200‰; Fig. 7).

As suggested by Suda et al. (2014) and according to the reactions shown above, a 524 simultaneous production of methane and magnesite can occur. Mg-bearing carbonates 525 (magnesite and dolomite) are indeed abundant in fractures in the peridotites of Oman and they 526 are supposed to have been formed at temperatures in the range 30 to 60°C (Kelemen et al., 527 2011). Methane and magnesite, have both high and similar δ^{13} C values (δ^{13} C_{CH4} between -13 528 and +8‰, $\delta^{13}C_{magnesite}$ between +2 and +8‰; see supplementary material). This is compatible 529 with a non-atmospheric carbon origin of CH₄ that could derive from mantellic or metamorphic 530 CO₂ or from carbonate destabilization. These values are different from the carbonates 531 signatures found at the surface in the ultra-basic springs where carbon is interpreted as issued 532 from atmospheric CO₂ which after fractionation during carbonate precipitation give $\delta^{13}C$ 533 values between -28 and -5‰ (Kelemen et al., 2011; see also supplementary material). 534

Considering secondary production of methane, via an H₂ intermediate, several pathways of 535 CH₄ generation involving different sources of carbon can be considered, either (1) organic 536 carbon (or reduced carbon including elementary C) found in sediments below the ophiolites 537 538 notably, or else (2) carbon issued from deep sources from the mantle or from the crust (for example Dissolved Inorganic Carbon issued mantle gas or from carbonates within the 539 540 sediments). Indeed, H₂ produced by serpentinization is susceptible to be subsequently consumed in a CH₄ producing reaction, involving a source of carbon which can be C°, CO or 541 542 CO₂, according to the general reaction (Deville and Prinzhofer, 2016),

543

544
$$(2 + X) H_2 + CO_X \rightarrow CH_4 + X H_2O$$
 (8)

545

In the case x = 0, the source of carbon can correspond to reduced carbon in sediments 546 (graphite or overmature organic matter). In the case x = 1, the source of carbon corresponds to 547 CO. CO has indeed, been mentioned as traces in the gas of the ophiolites of Oman (Sano et 548 al., 1993). It might correspond to an intermediate compound preceding methane generation. In 549 the case x = 2, this corresponds to the classical Sabatier reaction. Considering generation of 550 high δ^{13} C methane associated with ultrabasic contexts, it is frequently considered that it 551 corresponds to Fisher-Tropsch Type (FTT) reaction, meaning the abiotic path of the Sabatier 552 reaction (Szatmari, 1989; Horita and Berndt, 1999; Sherwood-Lollar et al., 1988, 1993a&b, 553 2006, 2007; Kelley et al., 2001; Charlou et al., 2002; Foustoukos and Seyfried, 2004; 554

555 McCollom and Seewald, 2006; Taran et al., 2007; Proskurowski et al., 2008; and others, see 556 references in Etiope and Sherwood-Lollar, 2013). In the Sabatier reaction, CO_2 is reduced to 557 CH_4 through the oxidation of H_2 (so the reaction is controlled by H_2 activity).

The kinetics of FTT reactions are slow at the temperatures considered here (below 150°C) but 558 559 Fisher-Tropsch reactions are well-known to be favored by catalytic processes. Heterogeneous 560 catalysis, promoted by minerals present in the ophiolitic rocks, such as chromite, magnetite, sulfides or awaruite can possibly trigger these reactions (Mayhew, 2013; Etiope and Ionescu, 561 2015 and references therein). For instance, close to Los Fuegos Eternos (in the Philippines), 562 563 chromite (well-developed in the Coto mines) may promote the catalytic production of CH₄. Also, the area of Chimaera in Turkey shows chromite mines (in which an explosion caused 564 the death of tens of underground workers). The area of Prony (New Caledonia) shows also 565 chromite outcrops as well as at many places in the ophiolite of Oman. 566

Catalytic processes might also be associated with biological activity, which is well-known to 567 568 reduce the activation energy necessary for chemical reactions. The Sabatier chemical reaction is actually equivalent to one of the classical routes to generate microbial methane (by CO₂) 569 570 reduction) via hydrogenotroph-methanogen microorganisms. In the case of sedimentary environment with widely available sources of light C provided by organic compounds, it 571 produces methane with δ^{13} C generally lower than -50‰, far below the values obtained in the 572 gas seepages of the ultra-basic springs (between -12.8 and +7.9%; Fig. 8), even if locally in 573 ultra-basic springs δ^{13} C of methane are lower than -50‰ (Morrill et al., 2013). However, in 574 some conditions (notably in the case of hyperthermophilic archaea), $\delta^{13}C$ values of methane 575 can be high (Takai et al., 2004, 2008). The presence of hydrogenotrophic microorganisms has 576 been mentioned in oceanic hydrothermal fields (Bradley and Summons, 2010) and in ultra-577 basic springs of ophiolitic units (Brazelton et al., 2013), and the occurrence of methanogens in 578 ultrabasic contexts (Takai et al., 2004; Brazelton et al., 2006) raise the question, notably in 579 Oman, of the microbial production of methane with elevated δ^{13} C in ultra-basic groundwaters 580 (Miller et al., 2016). This interpretation is still challenged (see discussion between Etiope, 581 2017 and Miller et al., 2017) but, if it is confirmed, this would suppose that biological activity 582 might contribute to elevated δ^{13} C methane from inorganic sources of carbon under extreme 583 carbon limitation. However, methanogens collected in ultra-basic springs at the surface are 584 not necessary representative of the conditions of generation of methane at depth because there 585 is no carbon available in the ultra-basic water flowing from depth (Neal and Stanger, 1985, 586 see also below). Methane generation via methanogen microorganisms observed at the surface 587

might be a surficial process resulting from a a reaction between hydrogen issued from depth 588 and a source of carbon provided by atmospheric CO_2 . If the source of deep carbon is 589 important, as in sedimentary environments with fossil organic matter, the use of isotopically 590 light carbon in the widely available organic matter is favored by microbial activity. However, 591 592 this is not possible in the case of strong restriction of the available carbon as in ophiolitic rocks, especially when the initial sources of carbon are heavy (like carbonates or mantle). 593 Biological processes generating CH₄ from H₂ and CO₂ with progressively increasing $\delta^{13}C_{CH4}$ 594 595 have been documented in large scale geological gas storages of town gas (Buzek et al., 1994). In addition, the presence of methanotrophs in the ultra-basic springs also contribute to 596 increase the δ^{13} C values of the residual methane (Miller et al., 2016). 597

In the present study, the different values observed for $\delta^{13}C$ of CH₄ probably reflect different 598 sources of carbon or different CH₄ generation processes. The present study shows that (a) H₂-599 rich gases from Oman display δ^{13} C of CH₄ between -12.8 and +7.9‰, while (b) in the 600 Philippines δ^{13} C of CH₄ are ranging between -13.5 and -5.6‰ which is compatible with the 601 results obtained by Abrajano et al. (1988), (c) in Turkey gases from H₂-CH₄ type display a 602 603 δ^{13} C of CH₄ values between -7.9 and -11.9‰ (Horgormez et al., 2008 and this study), whereas (d) for New-Caledonia some gases from N₂-H₂-CH₄ type values are between -38.5 604 and -32.4‰ (Deville and Prinzhofer, 2016). Consequently, two different types of signatures 605 were observed corresponding initial probably (despite of fractionation processes) to two 606 different carbon sources. The first one (high $\delta^{13}C$ between -13 and +8‰) would correspond 607 most probably to an inorganic carbon source, while the second one (lower $\delta^{13}C$ between -39 608 and -32‰) corresponds probably to an organic source. The high δ^{13} C of CH₄ from Oman, the 609 Philippines and Turkey might correspond to a carbon source, probably CO₂, found as DIC in 610 the reacting waters. Two different origins may be proposed for this inorganic carbon. It may 611 612 correspond to mantle degassing, as it might be the case in the Philippines in link with the vicinity of the active volcanism of the Pinatubo system related to an active subduction zone, 613 614 as suggested by noble gas analyses especially for one gas sample with high R/Ra values (Fig. 615 10), or it may come from the dissolution of carbonate rocks (for instance the carbonate 616 sediments present under the ophiolites), as it might be the case in Oman (Nicolas et al., 2000) and Turkey (Juteau et al., 1977). Note that the H₂-bearing gas samples studied here (as well as 617 those analyzed in previous studies) show only locally tiny traces of CO₂ for which $\delta^{13}C_{CO2}$ 618 measurements have to be considered with caution (not reported in table 2). The measurements 619 in the N₂-rich gas type of Oman (seeping out from below the ophiolites), in which CO₂ 620

contents are more important (data from Sano et al., 1993, and this study, Table 1 and 2), gave
values between -19.4‰ and -9.6‰ which are consistent with an origin from sedimentary
rocks below the ophiolites (metamorphism and/or carbonate destabilization).

624 Methane with δ^{13} C values comprised between -39 and -32‰, in New Caledonia, could simply 625 be issued from an organic source (Deville and Prinzhofer, 2016). In agreement with the 626 absence or low contents of C₂₊ in the gas mixtures (below 0.01%), methane may originate 627 from a reaction between H₂ and a mature/overmature organic matter or graphite present in the 628 sediments below the ophiolites.

Also note that, in addition to the absence or very low contents of CO_2 in H₂-bearing gas samples, neither HCO_3^- nor CO_3^{2-} have been found in the ultra-basic springs, notably in the case of Oman (Neal and Stanger, 1985) suggesting that almost the entire stock of available DIC was converted into CH₄ under extreme carbon limitation. Also, no form of organic matter or graphite are known within the peridotites of the areas studied. This limitation probably allows H₂ to be present in the gas, otherwise all the generated H₂ would have been consumed to generate CH₄, as it was suggested by Milesi et al. (2016) in the Solimes Basin in Brazil.

In both, H₂-rich and N₂-H₂-CH₄ gas types, CH₄ contents being lower than 20 mol%, this 636 suggests a very limited carbon source compared with the H₂-CH₄ gas type (Fig. 4 and 8). 637 Indeed, if we consider carbonic acid in rain water as the initial main source of carbon, its 638 contribution is regarded as limited and rapidly buffered, whereas if the carbon source 639 corresponds to carbonate rocks or deep CO₂ fluxes, the amount of carbon available is more 640 641 abundant at depth but the connection with the ophiolites depends on the hydrodynamics and the available carbonate dissolved in circulating water. H₂-CH₄ gas type might correspond to 642 643 such a system connected to deep sources of carbon.

Considering oceanic hydrothermal vents, values of δD of CH₄ probably record the isotopic 644 645 fractionation associated to a primary process involving a carbon compound with water, to produce methane. If open system conditions apply, δD of CH₄ depends on isotopic 646 647 equilibrium at the given temperature. For dry seepages in fractures, data are in agreement with these conditions. For seepages in water, a different process would provide scattered and very 648 low δD values of CH₄ (Fig. 6), either because the system is closed and isotopic equilibrium is 649 not reached or because a different secondary process (eventually biology) is influencing the 650 isotopic composition of hydrogen in methane. As such, the very low values of δD of methane 651 in spring water raise the question of a possible microbial role in methane generation. 652

For the H₂-CH₄ and N₂-H₂-CH₄ gas types a remarkable correlation exists between H₂ and CH₄ 653 when normalized to ³⁶Ar (Fig. 11A) wherever is the site studied in Oman, in the Philippines 654 and New Caledonia. A similar correlation exists between H₂ and CH₄ when normalized to 655 ⁸⁴Kr, (Fig. 11B). For the CH₄-H₂ and N₂-H₂-CH₄ gas types, this suggests that, independently 656 of the considered ophiolite and geological context, generations of H₂ and CH₄ are coupled and 657 both related to a deep process which is independent of interactions with ASW shallow 658 aquifers. Conversely, these correlations do not exist for the H₂-rich gas type which is in 659 agreement with the interpretations proposed above that this type of gas underwent more 660 661 influences with ASW aquifers. Also, this correlation is not observed in the samples of Turkey 662 possibly due to a mixing with thermogenic methane. Indeed, according to other studies, some samples, notably in Turkey (H₂-CH₄ type), might comprise a thermogenic component. It has 663 been considered that high methane content cannot be attributed univocally to dissolved 664 carbonates reduction by H₂, for example in Chimaera (Turkey), up to 40 mol% of the CH₄ has 665 666 been estimated to be thermogenic gas originating from a source rocks with highly mature kerogen in a Mesozoic limestone nearby (Hosgörmez et al., 2008; Etiope et al., 2011). This is 667 in good agreement with occurrences of C2+ (C_2 - C_6 alkanes) in the gas analyzed in Turkey 668 (Hosgörmez et al., 2008; Etiope et al., 2011, and this study, see table 2). However, whatever 669 670 the geographic location of samples is, dry seepages display higher CH₄ relative contents 671 together with higher δD of CH₄ when compared to gas seepages in water. This suggests that it can be linked to a different process as mentioned above (primary methane production) and 672 probably higher temperature during production of methane. Gas mixtures belonging to the H₂-673 CH₄ type correspond probably to highly reactive zones of water reduction at higher 674 temperature with less carbon restriction. 675

676

677 Nitrogen origin

678

In the subsurface, nitrogen gas can have different origins, either atmosphere via the hydrodynamism of air equilibrated water, or sediments (organic matter, or ammoniumbearing clay minerals, or nitrogen-bearing salt in evaporites present in sedimentary rocks), or else the deep crust or mantle degassing (Jenden et al., 1988; Zhu et al., 2000; Ballentine and Sherwood-Lollar, 2002b). Nitrogen contents within ophiolitic rocks are low but experimental studies have however shown that adsorbed N-species can be leached out while H_2 and CH_4 are produced from altered peridotites (Okland et al., 2014).

21

- 686 Considering the geochemical results of this study, N₂ present in the gas of the H₂-rich type 687 shows N₂/ 36 Ar and N₂/ 84 Kr ratios generally equivalent or slightly higher than those of ASW, 688 suggesting mainly an atmosphere origin for N₂ via a fractured aquifer (Fig. 12A and B).
- Samples of the N₂-H₂-CH₄ gas type, which show higher N₂ contents than H₂ contents 689 compared to the H₂-rich gas type display notably a nitrogen enrichment relative to ³⁶Ar and 690 ⁸⁴Kr (Fig. 12A and B), suggesting an addition of non-atmospheric nitrogen. This contributes 691 692 to dilute the neo-formed H₂ and CH₄ (Deville and Prinzhofer, 2016). Samples of the N₂-rich gas type show a ⁴He enrichment correlated with the N_2 enrichment when compared to 693 atmosphere (Fig. 13). This suggests that non-atmospheric N₂ might be of crustal origin 694 associated to radiogenic helium from depth. The R/Ra ratio (³He/⁴He ratio of the sample 695 normalized over the same ratio for the air = 1.384×10^{-6}) suggests that a crustal component 696 exists in most of the samples and locally a mantle component is observed in the Philippines 697
- 698 (Fig. 10).
- The differences between the H₂-rich type and the N₂-H₂-CH₄ type are possibly linked to the existence of two different reactive zones for the production of H₂-rich fluids in peridotitic ground waters: one (H₂-rich) being more surficial than the other (N₂-H₂-CH₄-rich) and that two different reactive fluids should be considered: (1) a meteoric fluid in the more surficial environment (H₂-rich) and (2) a deep N₂-bearing fluid with crustal signature, probably issued from sediment metamorphism from below the obducted ophiolitic units.
- 705 Samples of the N₂-H₂-CH₄ type could also result from the mixing of H₂-rich gas and N₂-rich gas. These N₂-rich samples contain mostly N₂ and no or little H₂. Because they were found in 706 707 hot water springs, displaying pH between 6.9 and 10 and relatively high ⁴He contents which suggest a different origin, probably deeper according to water temperature (reaching locally 708 66° C) and in a crustal environments as suggested by the high ⁴He contents. This deep N₂ is 709 probably not directly produced within the peridotite units. The geological context suggests 710 rather an origin from the underthrusted sediments below the ophiolitic units, so in this case N_2 711 would be issued more probably from the buried sediments, either from the water of hydrated 712 713 clay (clay dewatering) or from the destabilization of ammonium-bearing clays. Reaction of such deep fluids with peridotite or mixing these fluids with H₂-rich gas type are susceptible to 714 generate fluids with the chemical signatures of the N_2 -H₂-CH₄ gas type where N_2 dilutes H₂ 715 and is found in excess relative to ASW or air. Throughout the study of the 4 types of gas, it 716 appears that the presence of nitrogen in the mixture is always linked to the presence of water 717 at the seepage. This gas is almost absent from the dry seepages (H₂-CH₄ type). 718

 $\delta^{15}N$ measurements in the nitrogen-dominant gas types (N_2-H_2-CH_4 and N_2-rich), gave values 719 of -0.3‰ in Rustag (Oman), which is consistent with previous studies (Sano et al, 1993) and -720 0.1‰ in Mangatarem (Philippines; table 2), whereas δ^{15} N measurements in the H₂-CH₄ gas 721 type gave values comprised between -2.8‰ and -2.1‰ in the Chimaera gas seepages of 722 Turkey (Hosgörmez et al., 2008) and +0.5‰ in Nagsasa in the Philippines (Table 2). The 723 δ^{15} N value for atmospheric nitrogen being 0‰ (Sano and Pillinger, 1990; Nishizawa et al., 724 2007), it cannot be clearly distinguished from the values measured in the N₂-H₂-CH₄ and N₂-725 rich samples considering potential sampling bias plus analytical uncertainties of the 726 727 measurements. Although these results are compatible with an atmospheric nitrogen component in the N₂-H₂-CH₄ and N₂-rich gas mixtures, this atmospheric component is not a 728 contamination as shown by the $N_2/{}^{36}$ Ar ratios for instance. This N_2 might thus be issued from 729 pore water trapped in the sediments (initial ASW) below the ophiolites or from the 730 metamorphism of clays from the sediments underthrusted below the ophiolitic units. 731 732 However, such a nitrogen isotopic value is not a clear diagnostic. Although it is compatible with an atmospheric value, it does not exclude other origins like deeper components from 733 734 mantle and/or crust because a multiple origin of nitrogen is indeed supported by the results of the noble gas analyses. 735

736 Noble gas contents suggest that there are at least two different sources of N₂. The plot of R/Ra versus ${}^{20}\text{Ne/}{}^{4}\text{He}$ (Fig. 10) shows that the N2-bearing gases are ranging on a mixing line 737 between the crust and the atmospheric end-member. In the H₂-rich type, the N₂/ 36 Ar ratio is 738 close to the air and ASW ratios (Fig. 12A). This implies that N₂ in this gas originates from the 739 740 atmosphere and was carried by an aquifer equilibrated with the atmosphere or that the main nitrogen component is acquired during the gas migration upwards through the aquifer. The 741 other samples (N₂-H₂-CH₄ and N₂-rich) do not align on these atmospheric ratios. They display 742 a nitrogen enrichment relative to ³⁶Ar (Fig. 12A) and the contents are much too high to be 743 only due to extraction from an aquifer related to free gas flows toward the surface. 744

From the plots of figures 12A and B, it can be inferred that N₂-rich type gases in Oman and 745 746 New Caledonia consist of a mixture of an atmospheric component and an almost pure nitrogen end-member. The proportion of the nitrogen component varies in a large range (from 747 10 to 90% mol). ⁴He is mainly a radiogenic product issued from the continental crust. It 748 cannot be produced in such amounts by mantle-derived ultrabasic rocks. Thus, the N₂-rich 749 gases can be interpreted as a crustal gas with a ⁴He component. A potential interpretation for 750 the origin of deep N₂ could be that it was produced in the sediments and/or metasediments 751 buried under the ophiolitic units. In this case, the source could be the interstitial water in the 752

sediments and/or the solid matrix of the sediments (organic matter or ammonium in claysediments).

755

756 Conclusion

757

758 Integrating the results of previous studies and original results in different areas of the world, this multi-tracer approach provided new insights on gas seepages in ophiolitic contexts. Four 759 types of gas mixtures were defined, three of them being associated with water springs and 760 761 characterized by the presence of N₂, CH₄ in proportions under 20 mol% and the presence of H₂ within the ultra-basic springs. The fourth type corresponds to focused gas flows seeping 762 out directly from fractures (without water flow) and characterized by high proportions of CH4 763 and low N₂. In all cases, H₂ is interpreted as a consequence of oxidation of Fe^{II}-rich minerals 764 present in the ophiolitic rocks (even though a contribution by microorganisms by dark 765 766 fermentation processes cannot be ruled out). Taking into account the pH conditions associated with the H₂ generation, Fe^{III}-bearing mineral were formed at the vicinity of the sites of 767 oxidation of Fe^{II}-bearing mineral without an important mobility of Fe²⁺. A relatively shallow 768 H₂ production is substantiated in the H₂-rich gas type by its association with quasi-769 770 atmospheric noble gases. It is consistent with the D/H isotopic data of H₂ that may correspond 771 to a fluid rock reaction occurring at low temperature (probably below 50°C), whereas higher 772 temperatures are suspected for the H₂ production in the N₂-H₂-CH₄ gas type and notably in the H₂-CH₄ gas type (probably above 100°C locally). The preservation of H₂ in the gas is directly 773 related to extreme limitation of carbon in the geological setting. It is probably related to the 774 carbon capture associated with massive precipitation of carbonates due to high-pH 775 776 conditions. Concerning CH₄, multiple origins are supported by the carbon isotopic data. The carbon and hydrogen sources are various. Both, a primary CH₄ (from H₂O reacting with DIC) 777 and a secondary CH₄ (from an H₂ intermediate reacting with a C source) are suspected for the 778 779 H₂-CH₄ gas type and for N₂-H₂-CH₄ and H₂-rich gas types, respectively. In the gas mixtures, N₂ appears to have two distinct origins: an atmospheric component and a deep crustal 780 component, as it was highlighted by the noble gas analyses. The different processes described 781 involve different types of fluids, which are: a shallow meteoric fluid, a crustal fluid carrying 782 metamorphic N₂, a deep mantle originating fluid carrying primordial CO₂. Depending on the 783 location with respect to the geodynamical context (Fig. 14), these different fluids interact and 784 mix in different proportions, yielding the types of gas mixture observed at the surface 785 seepages. The shallower kitchen is interpreted as the H₂-rich gas type from meteoric water 786

interacting with the ophiolite. The deepest kitchen is interpreted as the H₂-CH₄ gas type from 787 a deep fluid (carrying CO₂ from the mantle, or from dissolved carbonates or organic carbon) 788 interacting with the ophiolite. H₂-CH₄ gas flows are generally more localized (focused) and 789 790 these flows are generally higher than the other H₂-bearing gas flows. This is probably due to the fact that they are generated at greater depth and at higher temperature conditions. This 791 probably induces the individualization of a gas phase preventing H₂ to react during the rise 792 toward the surface, notably by preventing any biological consumption of H₂ which required 793 an aqueous media. The N₂-bearing fluids are probably generated mostly from the sediments 794 795 located below the ophiolitic units and migrate upwards forming the N₂-rich gas type when reaching the surface or the N₂-H₂-CH₄ type if mixing occurs between the N₂-rich and the H₂-796 797 rich types (Fig. 14).

798

799 Acknowledgements

800

The authors would like to thank Georges Ceuleneer for his precious help and knowledge on the field in Oman, Mr Al Attaly for his enthusiasm towards our research and the information and help provided in Oman, Americus Perez and Zaymon Calucin for their help on the field in the Philippines, Christophe Chevillon and François Leborgne from the « Province Sud de Nouvelle-Calédonie, service de la mer et de la protection du lagon » who helped us very efficiently in New-Caledonia, Long Li for the nitrogen isotopes measurements performed at the IPGP. This work was achieved on IFPEN funds.

808

809

810 **References**

- 811
- Abrajano, T. A., Sturchio, N. C., Bohlke, J. K., Lyon, G. L., Poreda, R., Stevens, C., 1988.
 Methane-hydrogen gas seeps, Zambales Ophiolite, Philippines: Deep or shallow origin?
 Chemical Geology, 71(1-3), 211–222. doi:10.1016/0009-2541(88)90116-7
- Abrajano, T. A., Sturchio, N. C., Kennedy, B. M., Lyon, G. L., Muehlenbachs, K., Bohlke, J.
- K., 1990. Geochemistry of reduced gas related to serpentinization of the Zambales
 ophiolite, Philippines. Applied Geochemistry, 5(5-6), 625–630. doi:10.1016/08832927(90)90060-I

Abrajano, J, Telling, J, Villiones, R, 2006. Methane-Hydrogen Generation in the Zambales
Ophiolite (Philippines) Revisited. AGU abstract.

- Allen, D. E., Seyfried, W.E., 2004. Serpentinization and heat generation: constraints from
 Lost City and Rainbow hydrothermal systems, Geochimica et Cosmochimica Acta 68, 6,
 1347-1354.
- Arai, S., Kadoshima, K., Morishita, T., 2006. Widespread arc-related melting in the mantle
 section of the northern Oman ophiolite as inferred from detrital chromian spinels. Journal
 of the Geological Society, 163, 869-879.
- Balabane, M., Galimov, E., Hermann, M., Letolle, R., 1987. Hydrogen and carbon isotope
 fractionation during experimental production of bacterial methane. Org. Geochem.11,
 115–119.
- Ballentine, C.J., Burnard, P. G., 2002. Production, release and transport of Noble Gases in the
 continental crust. In "Noble Gases in Geochemistry and Cosmoschemistry", Review in
 Mineralogy and Geochemistry. 47, 481-538.
- Ballentine, C. J., Sherwood Lollar, B., 2002a. Regional groundwater focusing of nitrogen and
 noble gases into the Hugoton-Panhandle giant gas field, USA. Geochimica et
 Cosmochimica Acta 66, 2483–2497.
- Ballentine, C.J., Burgess, R., Marty, B. 2002b. Tracing fluid origin, transport and interaction
 in the crust, D.R. Porcelli, C.J. Ballentine, R. Weiler (Eds.), Noble Gases in
 Geochemistry and Cosmochemistry. Reviews in Mineralogy & Geochemistry, 47, 539–
 614.

- Barnes, I., Lamarche, V. C., Himmelberg, G., 1967. Geochemical evidence of present-day
 serpentinization. Science (New York, N.Y.), 156 (3776), 830–832. doi:10.1126/science.
 156.3776.830
- Barnes, I., O'Neil, J. R., Trescases, J. J., 1978. Present day serpentinization in New
 Caledonia, Oman and Yugoslavia. Geochimica et Cosmochimica Acta, 42(1), 144–145.
 doi:10.1016/0016-7037(78)90225-9
- Berndt, M.E., Allen, D.E., Seyfried, W.E. Jr, 1996. Reduction of CO2 during serpentinization
 of olivine at 300°C and 500 bar. Geology 24, 351-354.
- Boulart, C., Chavagnac, V., Minnin, C., Delacourt, A., Ceuleneer, G., Hoareau, G. 2013.
 Difference in gas ventingfrom ultramafic-hosted warm springs: the axample of Oman and
 Voltri ophiolites. Ofioliti 38(2), 143-156.
- Bottinga, Y., 1969. Calculated fractionation factors for carbon and hydrogen isotope exchange
 in the system calcite-carbon dioxide-graphite-methane-hydrogen-water vapor. Geochim.
 Cosmochim. Acta 33, 49–64.
- Boulart, C., Chavagnac, V., Monnin, C., Delacour, A., Ceuleneer, G., Hoareau, G. 2013.
 Differences in gas venting from ultramafic-hosted warm springs: the example of Oman
 and Voltri Ophiolites. Ofioliti 38, 2, 143-156.
- Bozcu, A., Yagmurlu, F., 2001. Correlation of sedimentary units in the Weseter Taurides
 from the point of petroleum geology. 4th International Symposium on Eastern
 Mediterranean Geology, Isparta, Turkey, 139-148.
- Bradley, A.S., Summons, R.E., 2010. Multiple origins of methane at the Lost City
 hydrothermal field. Earth and Planetary Science Letters 294, 34-41.
- Brazelton, W.J., Schrenk, M.O., Kelley, D.S., Baross, J.A., 2006. Methane- and SulfurMetabolizing Microbial Communities Dominate the Lost City Hydrothermal Field
 Ecosystem. Environ. Microbiol. vol. 72 no. 96257-6270. doi: 10.1128/AEM.0057406Appl.
- Brazelton, W.J., Morrill, P.L., Szponar, N., Schrenk, M.O., 2013. Bacterial Communities
 Associated with Subsurface Geochemical Processes in Continental Serpentinite Springs.
 Appl. Environ. Microbiol., 79(13):3906. DOI: 10.1128/AEM.00330-13.
- Bruni, J., Canepa, M., Chiodini, G., Cioni, R., 2002. Irreversible water-rock mass transfer
 accompanying the generation of the neutral, Mg-HCO3 and high-pH, Ca-OH spring
 waters of the Genova province, Italy. Applied Geochemistry, 17, 455–474.

- Burnard, P., Zimmermann, L., Sano, Y., 2013. The Noble Gases as Geochemical Tracers:
 History and Background. In The Noble Gases as Geochemical Tracers, Editor : Pete
 Burnard, Springer, 1-15.
- Buzek, F., Onderka, V., VanCurat, P., Wolf, I., 1994. Carbon isotope study of methane
 production in a town gas storage reservoir. Fuel 73, 5, 747-752.
- Cardace, D., Meyer-Dombard, D.R., Woycheese, K.M., Arcilla C.A., 2015. Feasible
 Metabolisms in High pH Springs of the Philippines. Front Microbiol. 6, 10. Published
 online 2015 Feb 10. doi: 10.3389/fmicb.2015.00010.
- Ceuleneer, G., 1991. Evidence for a paleo-spreading center in the Oman ophiolite: mantle
 structures in the Maqsad area. 5, 147-173.
- Charlou, J.L., Donval, J.P., Fouquet, Y., Jean-Baptiste, P., Holm, N., 2002. Geochemistry of
 high H₂ and CH₄ vent fluids issuing from ultramafic rocks at the Rainbow hydrothermal
 field (36°14'N, MAR). Chemical Geology 191, 345–359.
- Chavagnac, V., Monnin, C., Ceuleneer, G., Boulart, C., Hoareau, G., 2013. Characterization
 of hyperalkaline fluids produced by low-temperature serpentinization of mantle
 peridotites in the Oman and Ligurian ophiolites. Geochemistry Geophysics Geosystems
 G3, 14(7), 2496-2522. DOI: 10.1002/ggge.20147.
- Cipolli, F., Gambardella, B., Marini, L., Ottonello, G., Vetuschi Zuccolini, M., 2004.
 Geochemistry of high-pH waters from serpentinites of the Gruppo di Voltri (Genova,
 Italy) and reaction path modeling of CO₂ sequestration in serpentinite aquifers. Applied
 Geochemistry, 19(5), 787–802. doi:10.1016/j.apgeochem.2003.10.007
- Coveney, R. M. J., Goebel, E. D., Zeller, E. J., Dreschhoff, G.A. M., & Angino, E. E., 1987.
 Serpentinization and origin of hydrogen gas in Kansas. AAPG Bulletin, 71, 39–48.
- Boer, J. Z., Chanton, J., Zeitlhöfler, M., 2007. Homer's chimaera fires (SW of Antalya/Turkey); burning abiogenic methane gases; are they generated by a serpentinization process related to alkalic magmatism? Zeitschrift Der Deutschen Gesellschaft Für Geowissenschaften, 158(4), 997–1003. doi:10.1127/1860-1804/2007/0158-0997
- Deville, E., Prinzhofer, A., Pillot, D., Vacquand, C., Sissman, O., 2010. Peridote-water
 interaction generating migration pathways of N₂-H₂-CH₄-rich fluids in subduction
 context: Common processes in the ophiolites of Oman, New-Caledonia, Philippines and
 Turkey. American Geophysical Union Transactions, T13A-2184D.
- Deville, E., Prinzhofer, A., Pillot, D., Vacquand, C., 2011. Natural flows of H₂ and
 associated diagenetic processes of atmospheric CO₂ capture and sequestration: a study

- 906 in the ophiolites of Oman. Proceedings of the Offshore Mediterranean Conference,
 907 OMC 2011, Paper# ISBN 9788894043686, 9 pages.
- Deville, E., Prinzhofer, A., 2016. The origin of N₂-H₂-CH₄-rich natural gas seepages in
 ophiolitic context: A major and noble gases study of fluid seepages in New Caledonia.
- 910 Chemical Geology, 440, 139–147.
- Encarnacion, J., Mukasa, S. B., Evans, C. A., 1999. Subduction components and the
 generation of arc-like melts in the Zambales ophiolite, Philippines: Pb, Sr and Nd isotopic
 constraints. Chemical Geology 156, 343-357.
- Etiope, G., Schoell, M., Hosgörmez, H., 2011. Abiotic methane flux from the Chimaera seep
 and Tekirova ophiolites (Turkey): Understanding gas exhalation from low temperature
 serpentinization and implications for Mars. Earth and Planetary Science Letters 310 (1-2),
- 917 96–104. doi:10.1016/j.epsl.2011.08.001
- Etiope, G., Sherwood-Lollar, B., 2013. Abiotic methane on Earth. Rev. Geophys. 51, 276299, doi.org/10.002/rog.20011.,
- Etiope, G., Vance, S., Christensen, L.E., Marques, J.M., Ribeiro da Costa, I., 2013. Methane
 in serpentinized ultramafic rocks in mainland Portugal. Mar. Petroleum Geol. 45, 12–16.
- Etiope, G., Ionescu, A., 2015. Low-temperature catalytic CO2 hydrogenation with geological
 quantities of ruthenium: a possible abiotic CH4 source in chromitite-rich serpentinized
 rocks. Geofluids 15, 438–45
- Etiope, G, 2017. Methane origin in the Samail ophiolite: Comment on "Modern water/rock
 reactions in Oman hyperalkaline peridotite aquifers and implications for microbial
 habitability" Geochim. Cosmochim. Acta 179, 217–241.
- Evans, B.W., 2008. Control of the products of serpentinization by the Fe2+Mg_1 exchange
 potential of olivine and orthopyroxene, J. Petrol., 49, 1873–1887, doi:10.1093/petrology/
 egn050.
- Foustoukos, D.I., Seyfried, W.E. Jr., 2004. Hydrocarbons in hydrothermal fluids: the role of
 chromium-bearing catalysts. Science 304, 1002-1005.
- Fu, Q., Foustoukos, D.I., Seyfried, W.E., 2008. Mineral catalyzed organic synthesis in
 hydrothermal systems: an experimental study using time-of-flight secondary ion mass
 spectrometry. Geophys. Res. Lett. 35 (ISI:000255201300005).
- Gallant, R. M., Von Damm, K. L., 2006. Geochemical controls on hydrothermal fluids from
 the Kairei and Edmond Vent Fields, 23°–25°S, Central Indian Ridge. G3 Geochemistry,
 Geophysics, Geosystems, 7, 6, doi:10.1029/2005GC001067.

- Garcia, B., Beaumont, V., Perfetti, E., Rouchon, V., Blanchet, D., Oger, P., Dromart, G., Huc,
 A.-Y., Haeseler, F., 2010. Experiments and geochemical modelling of CO₂ sequestration
 by olivine: Potential, quantification. Applied Geochemistry 25, 1383–1396.
- Glover, C. P., Robertson, A. H. F., 1998a. Role of regional extension and uplift in the PlioPleistocene evolution of the Aksu Basin, SW Turkey. Journal of the Geological Society,
 155, 365-387.
- Glover, C., Robertson, A., 1998b. Neotectonic intersection of the Aegean and Cyprus tectonic
 arcs: extensional and strike-slip faulting in the Isparta Angle, SW Turkey.
 Tectonophysics 298, 103-132.
- Guélard J., Beaumont V., Guyot F., Pillot D., Jezequel D., Ader M., Newell K. D., Deville E.
 2017. Natural H₂ in Kansas: deep or shallow origin? G³ Geochemistry, Geophysics and
 Geosystems, 18, DOI: 10.1002/2016GC006544.
- Hawkins, D. E., Evans, C. A., 1983. Geology of the Zambales Range, Luzon, Philippines:
 Ophiolite derived from an island arc-back arc pair. AGU Geophys. Mono., 95-123.
- Hopson, C. A., Coleman, R. G., Gregory, R. T., Pallister, J. S., Bailey, E. H., 1981. Geologic
 Section Through the Samail Ophiolite and Associated Rocks Along A Muscat-Ibra
 Transect, Southeastern Oman Mountains. Journal of Geophysical Research 86, 25272544.
- Horibe Y., Craig H., 1995. D/H fractionation in the system methane-hydrogen-water.
 Geochim. Cosmochim. Acta 59, 5209–5217.
- Horita, J., Berndt, M.E., 1999. Abiogenic methane formation and isotopic fractionation under
 hydrothermal conditions. Science 285, 1055-1057.
- Hosgörmez, H., 2007. Origin of the natural gas seep of Cirali (Chimera), Turkey: Site of the
 first Olympic fire. Journal of Asian Earth Sciences 30 (1), 131–141.
- Hosgörmez, H., Etiope, G., Yalçin, M. N., 2008. New evidence for a mixed inorganic and
 organic origin of the Olympic Chimaera fire (Turkey): a large onshore seepage of
 abiogenic gas. Geofluids 8 (4), 263–273. doi:10.1111/j.1468-8123.2008.00226.x
- Ikorsky, S.V., Gigashvili, G.M., Lanyov, V.S., Narkotiev, V.D., Petersilye, I.A., 1999. The
 investigation of gases during the Kola superdeep borehole drilling (to 11.6 km). Geol. Jb.
 D107, 145-152.
- Jenden, P.D., Kaplan, I.R., Poreda, R.J., Craig H., 1988. Origin of nitrogen-rich natural gases
 in the California Great Valley: Evidence from helium, carbon and nitrogen isotope ratios.
- 971 Geochim. Cosmochim. Acta 52, 851-861.

- Juteau, T., Nicolas, A., Dubessy, J., Fruchard, J. C., Bouchez, J. L., 1977. Structural
 Relationships in Antalya Ophiolite Complex, Turkey Possible Model for An Oceanic
 Ridge. Geological Society of America Bulletin 88, 1740-1748.
- Kawagucci et al., 2016. Fluid chemistry in the solitaire and Dodo hydrothermal fields of the
 Centram Indian Ridge. Geofluids 16, 988-1005.
- 977 Kelemen, P.B., Matter, J., Streit, E.E., Rudge, J.F., Curry W.B., Blusztajn, J., 2011. Rates
- and Mechanisms of Mineral Carbonation in Peridotite: Natural Processes and Recipes for
 Enhanced, in situ CO₂ Capture and Storage. Annual Review of Earth and Planetary
 Sciences, 39, 545-576.
- Kelley, D.S., Früh-Green, G.L. 1999. Abiogenic methane in deep-seated mid-ocean ridge
 environments: Insights from stable isotope analyses. Journal of Geophysical Research
 104 (B5), 10439-10460. doi: 10.1029/1999JB900058.
- Kelley, D.S., Karson, J.A., Früh-Green, G.L., Butterfield, D.A., Lilley, M.D., Olson, E.,
 Schrenk, M.O., Roe, K.K., Lebon, G.T., Rivizzigno, P., AT3–60 Shipboard Party, 2001.
 An off-axis hydrothermal field near the Mid-Atlantic Ridge at 30°N. Nature 412, 145–
 149.
- Kelley, D.S., Karson, J.A., Fruh, G.L., Yoerger, D.R., Shank, T.M., Butterfield, D.A., Hayes,
 J.M., Schrenk, M.O., Olson, E.J., Proskurowski, G., Jakuba, M., Bradley, A., Larson, B.,
 Ludwig, K., Glickson, D., Buckman, K., Bradley, A.S., Brazelton, W.J., Roe, K.,
- 991 Bernasconi, S.M., Elend, M.J., Lilley, M.D., Baross, J.A., Summons, R.E., Sylva, S.P.,
- 2005. A serpentinite-hosted ecosystem: the Lost City hydrothermal field. Science 307,
 1428–1434.
- Klein, F., Bach, W., Jöns, N., McCollom, T., Moskowitz, B., Berquó, T., 2009. Iron
 partitioning and hydrogen generation during serpentinization of abyssal peridotites from
 15°N on the Mid-Atlantic Ridge. Geochimica et Cosmochimica Acta 73,22, 6868–6893.
 doi:10.1016/j.gca.2009.08.021
- Klein, F., Grozeva, N.G., Seewald, J.S., McCollom, T.M., Humphris, S.E., Moskowitz, B.,
 Berquó, T.S., Kahl, W.-A., 2015. Experimental constraints on fluid-rock reactions during
 incipient serpentinization of harzburgite. American Mineralogist 100, 991–1002.
- Kumagai, H., Nakamura, K., Toki, T., Morishita, T., Okino, K., Ishibashi, J.-I., Tsunogai, U.,
 Kawagucci, S., Gamo, T., Shibuya, T., Sawaguchi, T., Neo, N., Joshima, M., Sato, T.,
 Takai, K., 2008. Geological background of the Kairei and Edmond hydrothermal fields
 along the Central Indian Ridge: Implications of their vent fluids' distinct chemistry.
 Geofluids 8, 239–251.

- Larin, N., Zgonnik, V., Rodina, S., Deville, É., Prinzhofer, A., Larin, V.N., 2015. Natural
 molecular hydrogen seepages associated with surficial, rounded depression on the
 European craton in Russia. Natural Resources Research, 24, 3, 363-383. DOI:
 10.1007/s11053-014-9257-5.
- Launay, J., Fontes, J.C. 1985. Les sources thermales de Prony (Nouvelle-Calédonie) et leurs
 précipités chimiques. Exemple de formation de brucite primaire. Géologie de la France,
 1, 83-100.
- Marcaillou, C., Muñoz, M., Vidal, O., Parra, T., Harfouche, M., 2011. Mineralogical evidence
 for H₂ degassing during serpentinization at 300°C/300bar. Earth and Planetary Science
 Letters 303 (3-4), 281–290. doi:10.1016/j.epsl.2011.01.006
- Mayhew, L. E., Ellison, E. T., McCollom, T. M., Trainor, T. P., Templeton, a. S., 2013.
 Hydrogen generation from low-temperature water–rock reactions. Nature Geoscience 6
 (6), 478–484. doi:10.1038/ngeo1825
- McCollom, T. M., Bach, W., 2009. Thermodynamic constraints on hydrogen generation
 during serpentinization of ultramafic rocks. Geochimica et Cosmochimica Acta 73 (3),
 856–875. doi:10.1016/j.gca.2008.10.032
- McCollom, T.M., Seewald, J.S., 2001. A reassessment of the potential for reduction of
 dissolved CO2 to hydrocarbons during serpentinization of olivine. Geochimica et
 Cosmochimica Acta 65, 3769-3778.
- McCollom, T.M., Lollar, B.S., Lacrampe-Couloume, G., Seewald, J.S., 2010. The influence
 of carbon source on abiotic organic synthesis and carbon isotope fractionation under
 hydrothermal conditions. Geochim. Cosmochim. Acta 74, 2717–2740.
- McCollom, TM., 2016. Abiotic methane formation during experimental serpentinization of
 olivine. Proc Natl Acad Sci U S A. 113(49):13965-13970.
- Meyer-Dombard, D.R., Woycheese, K.M., Yargıçoğlu, E.N., Cardace, D., Güleçal, Y., Temel,
 M., Shock, E., 2015. High pH microbial ecosystems in a newly discovered, ephemeral,
 serpentinizing fluid seep at Yanartaş (Chimaera), Turkey. Front Microbiol. 5, 723, doi:
 10.3389/fmicb.2014.00723.
- Milesi, V., Prinzhofer, A., Guyot, F., Benedetti, M., Rodrigues, R., 2016. Contribution of
 siderite–water interaction for the unconventional generation of hydrocarbon gases in the
 Solimões basin, north-west Brazil. Marine and Petroleum Geology 71, 168-182.
- Miller, H.M., Matter, J.M., Kelemen, P., Ellison, E.T., Conrad, M.E., Fierer, N., Ruchala, T.,
 Tominaga, M., Templeton, A.S., 2016. Modern water/rock reactions in Oman

- hyperalkaline peridotite aquifers and implications for microbial habitability. Geochimica
 et Cosmochimica Acta 179, 217-241.
- 1041 Miller, H.M., Matter, J.M., Kelemen, P., Ellison, E.T., Conrad, M.E., Fierer, N., Ruchala, T.,
- Tominaga, M., Templeton, A.S., 2017. Reply to "Methane origin in the Samail ophiolite:
 Comment on 'Modern water/rock reactions in Oman hyperalkaline peridotite aquifers and
 implications for microbial habitability'. Geochimica et Cosmochimica Acta 197, 471–
- 1045 473.
- Monnin, C., Chavagnac, V., Boulart, C., Ménez, B., Gérard, M., Gérard, E., Quéméneur, M.,
 Erauso, G., Postec, A., Guentas-Dombrowski, L., Payri, C., Pelletier, B., 2014. The low
 temperature hyperalkaline hydrothermal system of the Prony Bay (New Caledonia).
 Biogeosciences Discuss. 11, 6221–6267.
- 1050 Moody, J.B., 1976. Serpentinization: a review. Lithos 9, 125–138.
- Morrill, P.L., Kuenen, J.G., Johnson, O.J., Suzuki, S., Rietze, A., Sessions, A.L., Fogel, M.L.,
 Nealson, K.H., 2013. Geochemistry and geobiology of a present-day serpentinization site
 in California: The Cedars. Geochimica et Cosmochimica Acta 109, 222–240.
- Neal, C., Stanger, G., 1983. Hydrogen generation from mantle source rocks in Oman. Earth
 and Planetary Science Letters 66, 315–320. doi:10.1016/0012-821X(83)90144-9
- Neal, C., Stanger, G., 1984. Calcium and magnesium hydroxide precipitation from alkaline
 groundwaters in Oman, and their significance to the process of serpentinization. Mineral.
 Mag. 48, 237–241.
- Neal, C., Stanger, G., 1985. Past and present serpentinisation of ultramafic rocks; an example
 from the Semail ophiolite nappe of Northern Oman. In J. I. Dever (Ed.), The Chemistry
 of Weathering, D. Reidel Publishing Company, 249–275.
- 1062 Neubeck, A., Duc, N. T., Bastviken, D., Crill, P., Holm, N. G., 2011. Formation of H₂ and
- 1063 CH₄ by weathering of olivine at temperatures between 30 and 70°C. Geochemical 1064 Transactions 12 (1), 6. doi:10.1186/1467-4866-12-6
- Neubeck A., Nguyen D.T., Etiope G., 2016. Low-temperature dunite hydration: evaluating
 CH₄ and H₂ production from H₂O and CO₂ Geofluids 16, 408–42.
- Nicolas, A., Boudier, F., Ildefonse, B., 1996. Variable crustal thickness in the Oman ophiolite:
 Implication for oceanic crust. Journal of Geophysical Research-Solid Earth 101, 179411069 17950.
- Nicolas A., Boudier F., Ildefonse B., Ball E., 2000. Accretion of Oman and United Arab
 Emirates ophiolite Discussion of a new structural map. Marine Geophysical Researches
 21, 147–179.

- 1073 Nicolas, A., Violette, J. F., 1982. Mantle Flow at Oceanic Spreading Centers Models
 1074 Derived from Ophiolites. Tectonophysics 81, 319-339.
- 1075 Nishizawa, M., Sano, Y., Ueno, Y., Maruyama, S. 2007. Speciation and isotope ratios of
 1076 nitrogen in fluid inclusions from seafloor hydrothermal deposits at ~ 3.5 Ga. Earth and
 1077 Planetary Science Letters 254,3-4, 332-344; DOI: 10.1016/j.epsl.2006.11.044.
- Okland, I, Huang, S., Thorseth, I.H., Pedersen, R.B., 2014. Formation of H₂, CH₄ and Nspecies during low-temperature experimental alteration of ultramafic rocks. Chemical
 Geology 387, 22–34.
- Okumura, T., Kawagucci, S., Saito, Y., Matsui, Y., Takai, K., Imachi, H., 2016. Hydrogen and carbon isotope systematics in hydrogenotrophic methanogenesis under H2-limited and H2-enriched conditions: implications for the origin of methane and its isotopic diagnosis. Progress in Earth and Planetary Science) 3:14, DOI 10.1186/s40645-016-0088-3.
- Oze, C., Sharma, M., 2005. Have olivine, will gas: Serpentinization and the abiogenic
 production of methane on Mars. Geophysical Research Letters, 32, L10203,
 doi:10.1029/2005GL022691,
- 1089 Paris, J.P., 1981. Géologie de la Nouvelle-Calédonie. Mém. BRGM 133, 1–278.
- Paukert, A. N., Matter, J. M., Kelemen, P. B., Shock, E. L., Havig, J. R., 2012. Reaction path
 modeling of enhanced in situ CO₂ mineralization for carbon sequestration in the
 peridotite of the Samail Ophiolite, Sultanate of Oman. Chemical Geology 330-331, 86–
 100. doi:10.1016/j.chemgeo.2012.08.013
- Prinzhofer, A., 2013. Noble gases in oil and gas accumulations. In The Noble Gases as
 Geochemical Tracers, Editor : Pete Burnard, Springer, 225-247.
- Prinzhofer, A., Deville, E., 2013. Origins of hydrocarbon gas seeping out from offshore mud
 volcanoes in the Nile delta. Tectonophysics 591, 52–61.
- Proskurowski, G., Lilley, M. D., Kelley, D. S., Olson, E. J., 2006. Low temperature volatile
 production at the Lost City Hydrothermal Field, evidence from a hydrogen stable isotope
 geothermometer. Chemical Geology 229 (4), 331–343. doi:10.1016/j.chemgeo.2005.
 1101 11.005
- Proskurowski, G., Lilley, M.D., Seewald, J.S., Früh-Green, G.L., Olson, E.O., Lupton, J.E.,
 Sylva, S.P., Kelley, D.S., 2008. Abiogenic hydrocarbon production at lost city
 hydrothermal field. Science 319, 5863, 604–607.

- Python, M., Ceuleneer, G., 2003. Nature and distribution of dykes and related melt migration
 structures in the mantle section of the Oman ophiolite. Geochemistry Geophysics
 Geosystems, 4, 7, 8612, doi:10.1029/2002GC00035.
- Robertson, A. H. F., Woodcock, N. H., 1980. Strike slip related sedimentation in the Antalya
 Complex, SW Turkey. Special publication of the International Association of
 Sedimentologists, 4, 127-145.
- Sano, Y., Pillinger, C.T., 1990. Nitrogen isotopes and N2/Ar ratios in cherts: an attempt to
 measure time evolution of atmospheric δ15N value. Geochemistry Journal 24, 315–324.
- Sano, Y., Urabe, A., Wakita, H., Wushiki, H., 1993. Origin of hydrogen-nitrogen gas seeps,
 Oman. Applied Geochemistry 8 (1), 1–8. doi:10.1016/0883-2927(93)90053-J
- Seewald, J.S., Zolotov, M.Y., McCollom, T., 2006. Experimental investigation of single
 carbon compounds under hydrothermal conditions. Geochim. Cosmochim. Acta 70, 446–
 460.
- Sherwood-Lollar, B., Fritz, P., Frape, S.K., Macko, S.A., Weise, S.M., Welhan, J.A., 1988.
 Methane occurrences in the Canadian shield. Chem. Geol. 71, 223–236.
- Sherwood-Lollar, B., Frape, S.K., Fritz, P., Macko, S.A., Welhan, J.A., Blomqvist, R.,
 Lahermo, P.W., 1993a. Evidence for bacterially generated hydrocarbon gas in Canadian
 Shield and Fennoscandian Shield rocks. Geochim. Cosmochim. Acta 57, 5073–5085.
- 1123 Sherwood-Lollar, B., Frape, S.K., Weise, S.M., Fritz, P., Macko, S.A., Welhan, J.A., 1993b.
- Abiogenic methanogenesis in crystalline rocks. Geochim. Cosmochim. Acta 57, 5087–5097.
- Sherwood-Lollar, B., Lacrampe-Couloume, G., Slater, G.F., Ward, J., Moser, D.P., Gihring,
 T.M., Lin, L.-H., Onstott, T.C., 2006. Unravelling abiogenic and biogenic sources of
 methane in the Earth's deep subsurface. Chemical Geology 226, 328–339.
- Sherwood-Lollar, B., Voglesonger, K., Lin, L.-H., Lacrampe-Couloume, G., Telling, J.,
 Abrajano, T.A., Onstott, T.C., Pratt, L.M., 2007. Hydrogeologic controls on episodic H₂
 release from Precambrian fractured rocks–Energy for deep subsurface life on Earth and
 Mars. Astrobiology 7, 971–986.
- Shibuya, T., Yoshizaki, M., Sato, M., Shimizu, K., Nakamura, K., Omori, S., Suzuki, K.,
 Takai, K., Tsunakawa H., Maruyama S., 2015. Hydrogen-rich hydrothermal
 environments in the Hadean ocean inferred from serpentinization of komatiites at 300 °C
 and 500 bar. Progress in Earth and Planetary Science 2, 46.
- Suda, K., Ueno, Y., Yoshizaki, M., Nakamura, H., Kurokawa K., Nishiyama, E., Yoshino, K.,
 Hongoh, Y., Kawachi, K., Omori, S., Yamada, K., Yoshida, N., Maruyama, S., 2014.

- 1139 Origin of methane in serpentinite-hosted hydrothermal systems: The $CH_4-H_2-H_2O$ 1140 hydrogen isotope systematics of the Hakuba Happo hots spring. Earth and Planetary 1141 Science Letters 386, 112–125.
- Szatmari, P., 1989. Petroleum formation by Fischer–Tropsch synthesis in plate tectonics.
 American Association of Petroleum Geologists Bulletin 73, 989–998.
- 1144 Szponar, N, Brazelton, W.J., Schrenk, M.O., Bower, D.M., Steele, A., Morrill, P.L. 2013. Geochemistry of a continental site of serpentinization, the Tablelands Ophiolite, Gros 1145 a Mars Icarus 224, 1146 Morne National Park: analogue. 286–296, 1147 doi:10.1016/j.icarus.2012.07.004. 1148
- Takai, K., T. Gamo, U. Tsunogai, N. Nakayama, H. Hirayama, K. H. Nealson, and K.
 Horikoshi, 2004. Geochemical and microbiological evidence for a hydrogen-based,
 hyperthermophilic subsurface lithoautotrophic microbial ecosystem (HyperSLiME)
 beneath an active deep-sea hydrothermal field. Extremophiles 8, 269–282.
- Takai K., K. Nakamura, T. Toki, U. Tsunogai, M. Miyazaki, J. Miyazaki, H. Hirayama, S.
 Nakagawa, T. Nunoura, K. Horikoshi., 2008. Cell proliferation at 122°C and isotopically
 heavy CH₄ production by a hyperthermophilic methanogen under high-pressure
 cultivation. Proceedings of the National Academy of Sciences 105, 31, 10949-10954.
- Taran, Y.A., Kliger, G.A., Sevastianov, V.S., 2007. Carbon isotope effects in the open-system
 Fischer–Tropsch synthesis. Geochimica et Cosmochimica Acta 71, 4474–4487.
- 1158 Vacquand C., 2011. Genèse et mobilité de l'hydrogène naturel: source d'énergie ou vecteur
 1159 d'énergie stockable ? Ph.D thesis IFPEN-IPGP, 174 pages.
- Valentine, D.L., Chidthaisong, A., Rice, A., Reeburgh, W.S., Tyler, S.C., 2004. Carbon and
 hydrogen isotope fractionation by moderately thermophilic methanogens. Geochim.
 Cosmochim. Acta 68, 1571–1590.
- Welhan, J. A., Craig, H., 1979. Methane and hydrogen in East Pacific Rise hydrothermal
 fluids, Geophys. Res. Lett. 6, 829–831.
- Woycheese, K.M., Meyer-Dombard, D.R., Cardace, D., Argayosa, A.M., Arcilla, C.A., 2015.
 Out of the dark: Transitional subsurface-to-surface microbial diversity in a terrestrial
 serpentinizing seep (Manleluag, Pangasinan, the Philippines). Frontiers in Microbiology,
 Special Issue: Portals to the Deep Biosphere. Front Microbiol. 6, 44, doi:
 10.3389/fmicb.2015.00044 L82.
- Yoshizaki, M., Shibuya, T., Suzuki, K., Shimizu, K., Nakamura, K., Takai, K., Omori, S.,
 Maruyama, S., 2009. H₂ generation by experimental hydrothermal alteration of komatiitic

- glass at 300°C and 500 bars: A preliminary result from on-going experiment.
 Geochemical Journal 43, e17 to e22.
- Yumul, G. P., Dimalanta, C. B., Faustino, D. V., de Jesus, J. V., 1998. Translation and
 docking of an arc terrane: geological and geochemical evidence from the southern
 Zambales Ophiolite Complex, Philippines. Tectonophysics 293, 255-272.
- 1177 Zgonnik, V., Beaumont, V., Deville, E., Larin, N., Pillot, D., Farrell, K., 2015. Evidences for
 1178 natural hydrogen seepages associated with rounded subsident structures: the Carolina
- bays (Northern Carolina, USA), Progress in Earth and Planetary Science 2:31, DOI
 10.1186/s40645-015-0062-5.
- Zhou, Z., Ballentine, C.J., Kipfer, R., Schoell, M., Thibodeaux, S., 2005. Noble gas tracing of
 groundwater/coalbed methane interaction in the San Juan Basin, USA. Geochimica et
 Cosmochimica Acta 69, 5413-5428.
- 1184 Zhu, Y., 2000. The isotopic compositions of molecular nitrogen : implications on their origins
- in natural gas accumulations. Chemical Geology 164, 3–4, 321–330.



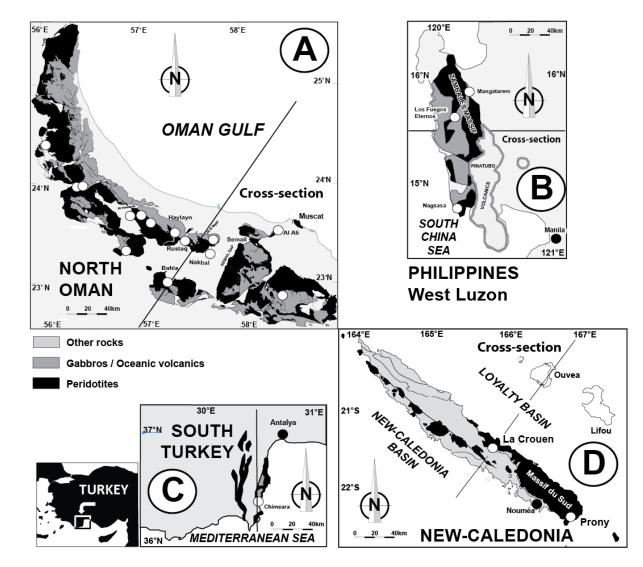
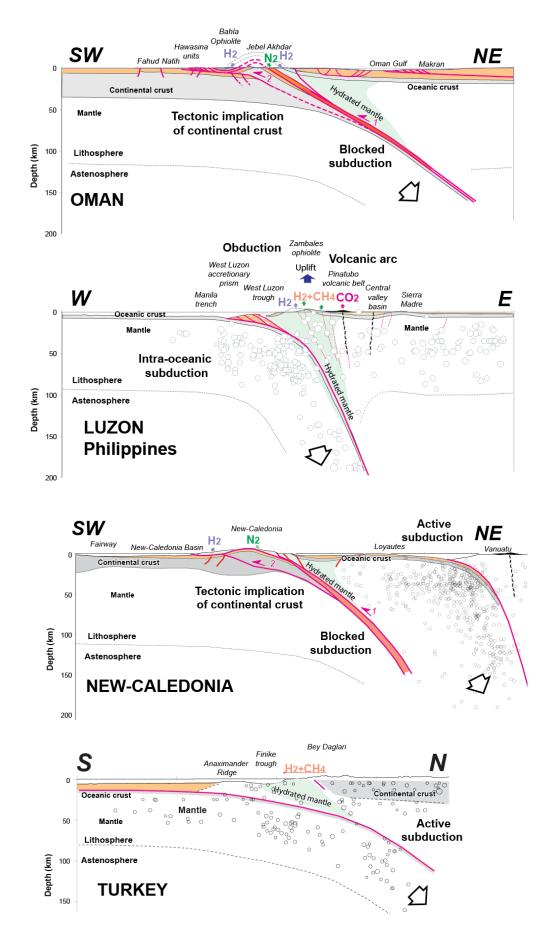




Figure 1 – Structural sketch-maps of the different sites studied in this work in Oman (A), the Philippines (B), Turkey (C) and New-Caledonia (D) (same scale), with the location of the sampling sites and the location of the cross-sections shown in figure 2. The gas seepages are associated with ophiolitic ultrabasic rocks. Gas was sampled from different types of seepages: gas seeping in water which originates from ultrabasic or hot springs and gas seeping from fractures without water flow.


1196

Submitted to Geochimica et Cosmochimica Acta



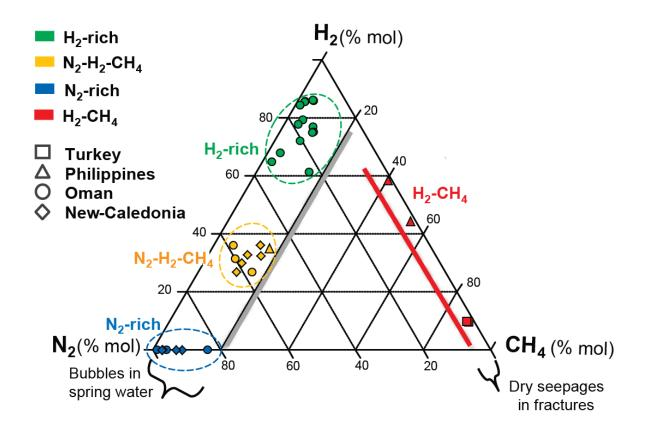


- 1200 Figure 2 Geological cross-sections of the different sites studied in this work (same scale;
- 1201 earthquake epicenters from USGS data base). A 2D cross-section for the area of Chimaera in
- 1202 Turkey is not shown because of too complex 3D geometry in a transform fault system.



- **Figure 3** Examples of gas seepages. **A:** Bubbling H₂-rich gas flow in ultra-basic water
- 1212 (Oman). **B:** Bubbling N_2 -H₂-CH₄ gas flow (foreshore of the Baie du Carénage, New
- 1213 Caledonia). C: Bubbling N_2 -rich gas flow (Rustaq, Oman). D: Burning H_2 -CH₄ gas flow
- 1214 (Chimaera, Turkey).





1216

Figure 4 - The major components of the gas mixtures sampled in Turkey, Oman, New 1217 Caledonia and the Philippines : H₂, N₂ and CH₄ in a triangular diagram (% mol). Four 1218 1219 different types of gas mixtures can be defined according to the relative contents of H₂, N₂ and CH₄. Distinct chemical features correspond to distinct seepages styles : N₂-containing gas 1220 mixtures are associated with water and seep in water streams, whereas N₂-free mixtures 1221 correspond to dry seepages which seep out of fractures of massive rocks and locally ignite 1222 spontaneously. The different types of water-associated seepages correspond also to specific 1223 1224 water physical properties, notably pH and temperature (see Fig. 5).

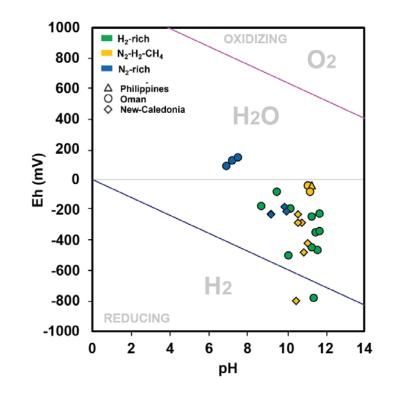


Figure 5 - Pourbaix diagram pH-Eh of the water where the gas samples were collected in
springs. Oblique lines (blue and pink) separate the stability fields of H₂, H₂O and O₂.



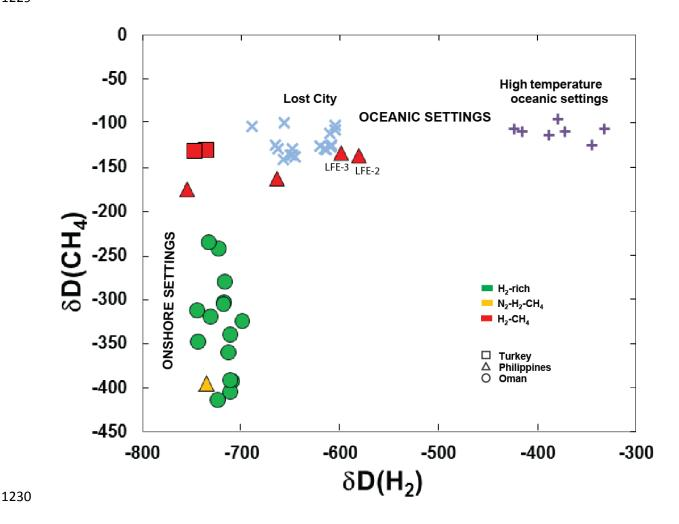


Figure 6 - Comparison of hydrogen isotopic compositions of CH₄ and H₂ for onshore 1231 settings (data from this work and two points, LFE-2 and LFE-3, from Abrajano et al., 1232 1988) and oceanic settings (Proskurowski et al., 2006). While a narrow range of CH₄ 1233 isotopic composition is observed for oceanic settings these values are lower for 1234 onshore settings and cover a large range. The values for the gas seeping out of 1235 fractures without associated ultra-basic water (H₂-CH₄ gas type) are close to those of 1236 oceanic setting at Lost City and might indicate a similar generation process. In 1237 contrast to the CH₄ isotopic compositions, the H₂ isotopic compositions display a large 1238 1239 range in oceanic settings (dependent on temperature) and a narrow range in terrestrial settings for gas seeping from ultra-basic springs. 1240

- 1241
- 1242

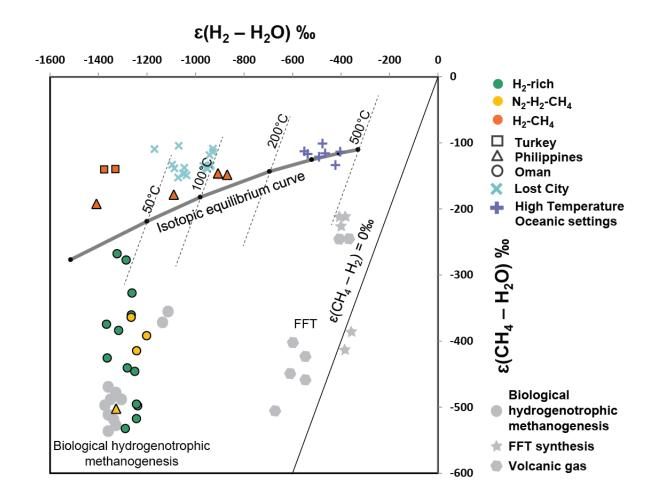




Figure 7 - CH₄-H₂-H₂O hydrogen isotope systematics. Data for biological hydrogenotrophic 1244 methanogenesis are from Balabane et al. (1987), Valentine et al. (2004) and Okumura et al. 1245 (2016). FTT synthesis refer to experiments investigating abiotic methane production in the 1246 gas phase (Taran et al., 2010) and aqueous phase (Fu et al., 2007; McCollom et al., 2010). 1247 There data were presented in a similar diagram in Suda et al. (2014). This figure shows E(H₂-1248 H_2O_{aq}) versus $\mathcal{E}(CH_4-H_2O_{aq})$ for the samples from Oman, the Philippines and Turkey, 1249 compared to values from oceanic settings. The value E is calculated according to the 1250 following equations : $\mathcal{E}=1000 \ln \alpha$ with $\alpha(H_2O_{aq}-H_2) = 1.0473 + 201036/T^2 + 2.060 \times 10^9/T^4 + 2.060 \times 10^9/T^4$ 1251 $0.180 \times 10^{15} / T^6 \text{ and } \alpha(H_2O_{aa}\text{-}CH_4) = 1.0997 + 8456 / T^2 + 0.9611 \times 10^9 / T^4 - 27.82 \times 10^{12} / T^6.$ 1252 The thin line indicates the CH₄-H₂ equilibrium fractionation at a given temperature. 1253 1254 According to this interpretation, CH₄ from fractures (dry seepages) would be produced directly from H₂O and DIC whereas, in the H₂-rich and N₂-H₂-CH₄ gas mixtures seeping in 1255 1256 alkaline springs, an H₂ intermediate (possibly biologically mediated secondary process) would produce CH_4 . δD of spring water is considered to be close to zero ∞ from the study made in 1257 Oman by Neal and Stanger (1985; values between -11.2 and +10.7%). 1258



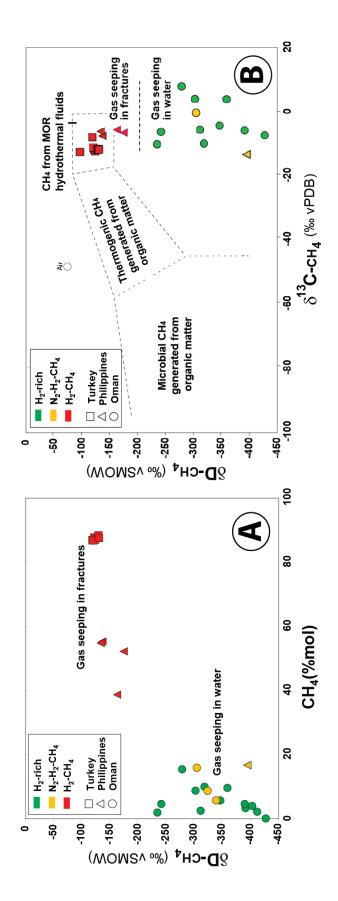






Figure 8 – **A.** Diagram showing $\delta D(\infty)$ values of CH₄ vs CH₄ contents. This shows that the 1264 H_2 -CH₄ gas type shows higher CH₄ contents and δD values of CH₄ than the other gas types. 1265 **B.** Diagram showing carbon versus hydrogen isotopic composition of CH₄ including data 1266 from Abrajano et al. (1988) and Hosgörmez et al. (2008), domains are simplified after Scholl 1267 1268 (1983), Whiticar (1999), Etiope and Sherwood-Lollar (2013). The classic microbial domain presented here refers to gas generated from an organic substrate. This domain might be wider 1269 in the case of microbial gas generated from inorganic carbon. The carbon isotopic 1270 compositions of CH₄ are among the highest values recorded on Earth. The range of the carbon 1271 isotopic values of CH₄ is relatively narrow and allows no distinction between the different 1272 types of gas mixtures whereas the hydrogen isotopic values of CH₄ are scattered between -1273 430‰ and -100‰ and show distinct ranges comparing dry seepages in fractures and seepages 1274 in ultra-basic water. This corresponds probably to different CH₄ generation processes. Note 1275 that none of the groups plot in the classical domains of conventional microbial gas or 1276 conventional thermogenic gases. Domain for CH₄ of Mid-Oceanic Ridges hydrothermal fluids 1277 1278 is from Proskurowski et al. (2006) and Kawagucci et al. (2016).



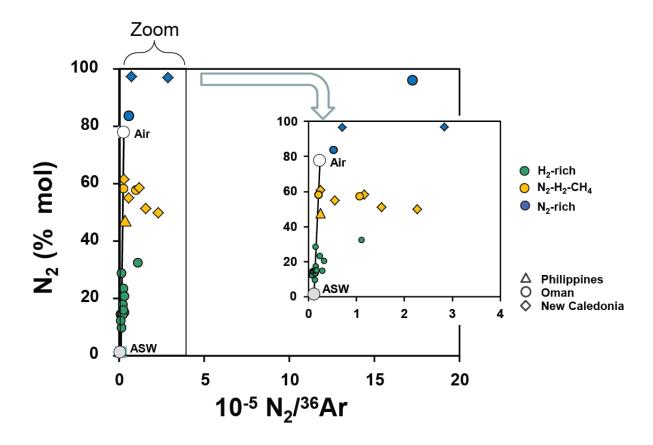


Figure 9 - N_2 content *vs* $N_2/{}^{36}$ Ar diagram, depicting nitrogen excess in samples relative to atmospheric 36 Ar. The values from the H₂-rich type gather along a mixing line between air and air equilibrated water, implying that probably only inherited atmospheric N₂ can be found in the gas mixture, whereas the other types show a N₂ excess, suggesting that nonatmospheric N₂ is present in the gas mixture.

1281

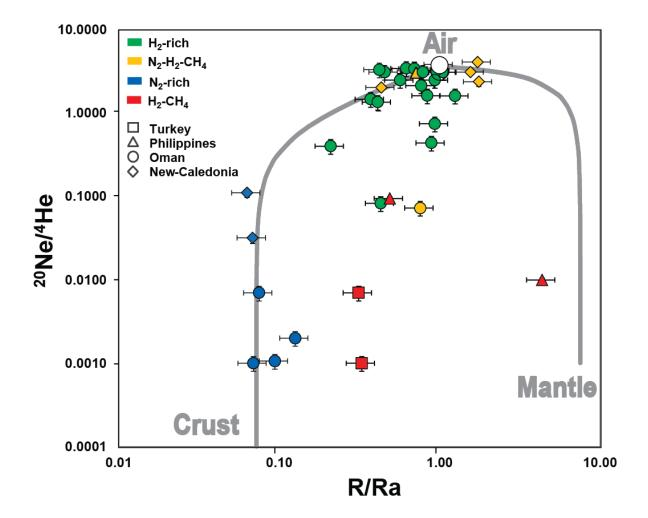


Figure 10 - Mixing diagram ²⁰Ne/⁴He *vs* R/Ra (3 He/⁴He ratio of the sample normalized over the same ratio for the air = 1.384 x 10⁻⁶). The noble gas data show that except the H₂-rich type which plots around the atmospheric end-member and indicates a single shallow aquifer signature, the other gas mixtures have signatures that result from the interaction of several fluids originating either from the mantle or from the crust. The N₂-rich type is interpreted as resulting from the mixing of atmospheric and crustal end-members whereas a mantle contribution is recorded for samples of the N₂-H₂-CH₄ and H₂-CH₄ types.

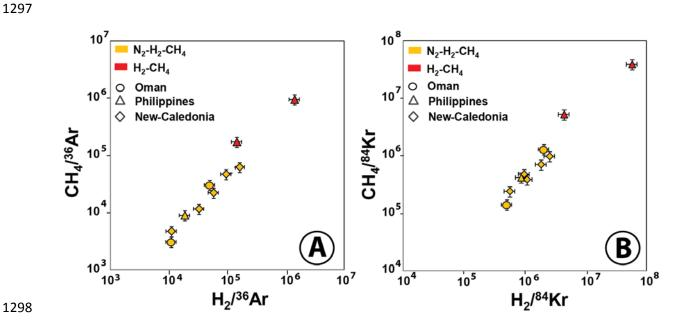
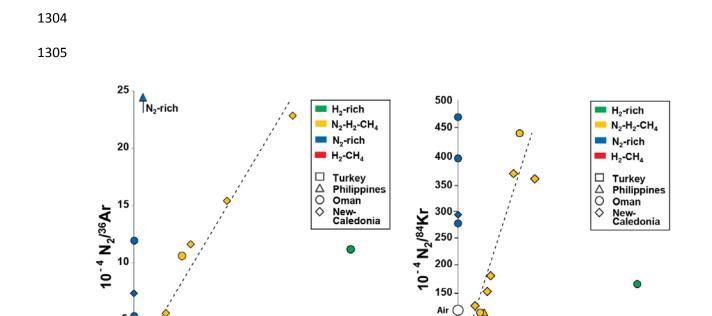


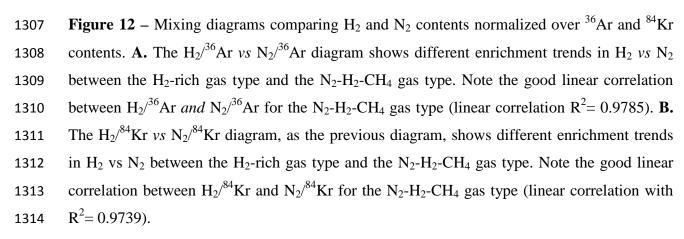
Figure 11 – Mixing diagrams comparing H₂ and CH₄ contents normalized over ³⁶Ar and ⁸⁴Kr contents. **A.** This diagram shows a correlated enrichment in CH₄ vs H₂ when normalized over ³⁶Ar (linear correlation with $R^2 = 0.9894$). **B.** This diagram shows also a correlated enrichment in CH₄ vs H₂ when normalized over ⁸⁴Kr (linear correlation with $R^2 = 0.9953$).



50 -ASW ()

 $H_2/^{84}Kr$

10⁻⁴

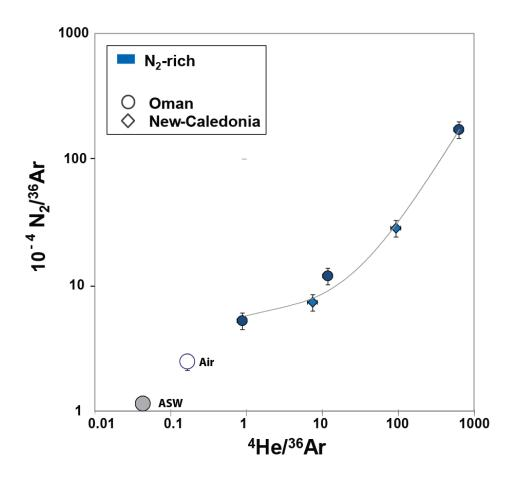


10⁻⁴ H₂/³⁶Ar

Air

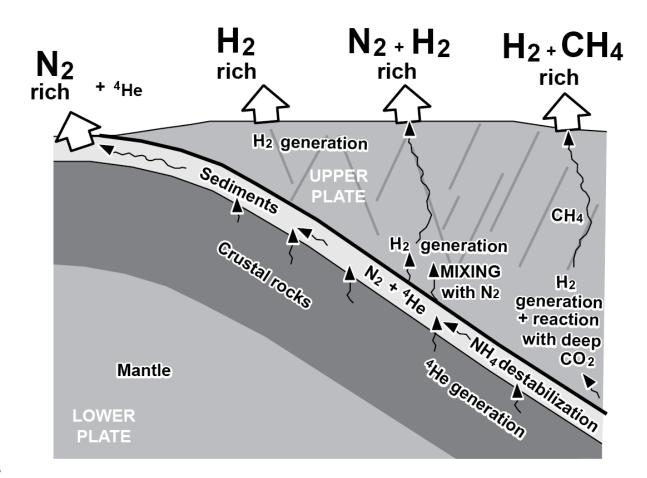
ASW (





1318

Figure 13 - ${}^{4}\text{He}/{}^{36}\text{Ar} vs N_{2}/{}^{36}\text{Ar}$ mixing diagram for the gas samples of the N₂-rich gas type. This diagram shows a correlated enrichment in ${}^{4}\text{He} vs N_{2}$ when normalized over ${}^{36}\text{Ar}$ (linear correlation with R²= 0.9993)



1324

Figure 14 - Synthetic conceptual cross-section of an ophiolitic system with the different gasgeneration zones and different types of seepages.

In this interpretative sketch, H₂ is generated within the ophiolite at different depths by 1327 reduction of water, leading to different types of seepages depending on the other fluids 1328 interacting with H₂. When H₂ is generated in a shallow aquifer, it migrates upwards and seeps 1329 1330 out of the rock as a H₂-rich gas seep. H₂ generated in a deeper generation zone interacts with deep fluids which can be (1) a N₂-rich fluid issued from the sediments and the mantle below, 1331 leading to a N₂ and H₂-rich gas, or (2) a fluid rich in CO₂, allowing the production of CH₄ and 1332 the formation of a gas mixture that seeps at the surface as a H₂-CH₄ gas seepages. N₂-rich 1333 1334 seepages occur when the deep N₂-bearing fluid does not interact strongly with H₂-rich fluids on its migration pathway. 1335

	Sites	Coordinates		Water T, pH, Eh			gas composition					
		(decimal	degrees)	(°C)		(mV)			Мо	(%)		
		latitude	longitude	Т	pН	Eh	He	H ₂	N ₂	CH_4	CO_2	C ₂₊
H ₂ -rich type												
Oman	Magniyat	23.4061	56.8633	32	11.7	-225	<0.01	87.3	9.8	2.9	<0.01	<0.01
	Hawasina	23.6833	56.9396	25.6	11.3	-244	<0.01	85.9	9.4	4.6	<0.01	<0.01
	Bahla 2008	22.9922	57.2932	35	11.6	-465	<0.01	85.7	12.4	1.9	<0.01	<0.01
	Bahla 2010	22.9922	57.2932	34.9	11.4	-780	-	-	-	-	-	-
	Bahla 2012	22.9922	57.2932	34.9	11.3	-447	<0.01	85.7	12.0	2.2	<0.01	0.02
	Kufeis	23.9588	56.4400	22.5	9.5	-80	<0.01	85.4	14.5	0.1	<0.01	<0.01
	Haylayn 2010	23.6199	57.1132	28.2	11.5	-348	<0.01	77.0	14.2	8.8	<0.01	<0.01
	Haylayn 2012-2a	23.6275	57.1152	-	-	-	<0.01	75.0	15.4	9.6	<0.01	<0.01
	Haylayn 2012-2b	23.6275	57.1152	-	-	-	-	-	-	-	-	-
	Haylayn 2012-6	23.618	57.1064	-	-	-	<0.01	77.8	18.1	4.0	0.05	0.05
	Haylayn 2012-8	23.6181	57.1078	-	-	-	<0.01	79.4	16.0	4.6	<0.01	0.01
	Barrage (Jizzi)	24.3282	56.1307	24.7	10.2	-191	<0.01	75.2	14.9	10.0	<0.01	<0.01
	Halhal	23.7172	57.034	27.7	8.7	-175	<0.01	73.4	20.8	5.8	<0.01	<0.01
	Alkar	23.9693	56.4219	31.5	11.7	-340	<0.01	68.1	28.5	3.3	<0.01	<0.01
	Huqain	23.5352	57.3333	31.2	10.1	-500	<0.01	65.1	32.4	2.5	<0.01	<0.01
	Lauriers Roses	22.8956	58.3946	29.5	11.2	-45	<0.01	61.0	23.2	15.4	<0.01	<0.01
N ₂ -H ₂ -CH ₄ type												
Oman	Abyiad 2010	23.4285	57.6683	32.9	11.1	-420	<0.01	26.9	57.3	15.9	<0.01	<0.01
	Abyad 2012-29	23.4239	57.6722	23.8	11.1	-39	<0.01	36.1	58.2	5.7	<0.01	0.01
	Abyad 2012-30	23.4242	57.6721	37.4	11.2	-82	<0.01	31.4	59.9	8.7	<0.01	0.01
Philippines	Mangatarem	15.7033	120.2825	34.3	11.3	-38	<0.01	35.1	48.0	16.7	<0.01	<0.01
New Caledonia	Baie du Carénage1	-22.3047	166.8408	-	10.8	-285	<0.01	36.1	50.3	13.7	<0.01	<0.01
	Baie du Carénage2	-22.3047	166.8408	40.1	10.5	-800	<0.01	32.4	51.9	15.7	<0.01	<0.01
	Source des Kaoris 1	-22.2992	166.8617	31.6	10.9	-480	<0.01	26.8	61.9	11.3	<0.01	<0.01
	Source des Kaoris 2	-22.2992	166.8617	30.4	10.6	-230	<0.01	32.9	55.3	11.5	<0.01	<0.01
	Source des Kaoris 3	-22.2992	166.8617	30.5	10.6	-285	<0.01	29.8	58.9	11.3	<0.01	<0.01
N ₂ -rich type												
Oman	Al Ali	23.4701	58.3239	66.3	6.9	89	<0.01	<0.01	97.9	0.2	1.8	0.1
	Rustaq	23.3935	57.4113	45.3	7.2	125	0.2	<0.01	99.2	<0.01	0.7	<0.01
	Nakhal	23.3754	57.8284	37.9	7.5	146	0.1	<0.01	98.9	<0.01	1.0	<0.01
New Caledonia	La Crouen	-21.535	165.8889	41.5	9.2	-226	0.1	<0.01	97.2	2.7	<0.01	<0.01
	La Crouen	-21.535	165.8889	41.5	9.2	-230	0.1	<0.01	97.3	2.7	<0.01	<0.01
	Roc Aiguille	-22.3167	166.8333	23.5	9.9	-180	<0.01	0.1	93.1	5.1	1.7	<0.01
	Roc Aiguille	-22.3167	166.8333	23.5	10.0	-210	<0.01	<0.01	91.4	8.5	0.1	<0.01
H₂-CH₄ type												
Philippines	Nagsasa	14.837	120.1282	-	-	-	<0.01	58.5	1.2	38.7	<0.01	<0.01
	Los Fuegos Eternos	15.5718	120.1513	-	-	-	<0.01	44.5	1.5	52.2	<0.01	<0.01
Turkey	XI2	36.4318	30.4557	-	-	-	<0.01	9.4	1.8	88.4	<0.01	0.3
-	XI3	36.4352	30.4532	-	-		<0.01	9.7	2.2	87.6	<0.01	0.3
rence compositions	-											
air								5E-05	78.08	2E-04	0.04	
ASW								9E-07	1.23	6E-06	0.03	

Table 1. Temperature, pH and Eh of the studied springs. Major gas analyses (mol%).

Submitted to Geochimica et Cosmochimica Acta

	Sources/Wells	Per mil vs PDB δ ¹³ C		Per mil vs SMOW δD		Per mil vs atm δ ¹⁵ N	noble gases composition				
							(ppm)				
		CO_2	CH_4	H ₂	CH_4	N ₂	⁴He	²⁰ Ne	³⁶ Ar	⁸⁴ Kr	R/
H ₂ -rich type											
Oman	Magniyat	-	-12.8	-	-	-	-	-	-	-	
	Hawasina	-	-6.2	-724	-242	-	1.87	-	6.76	0.20	C
	Bahla 12/2008	-	-10.1	-722	-235	-	2.50	3.687	15.19	0.38	C
	Bahla 01/2010	-	-	-734	-234	-	20.80	0.224	7.78	0.24	C
	Bahla 2012	-	-	-725	-413	-	1.16	0.864	8.80	0.25	C
	Kufeis	-	-7.3	-	-428	-	2.70	3.676	15.36	0.43	C
	Haylayn	-	4	-718	-303	-	9.43	3.800	11.41	0.24	C
	Haylayn 2a	-	3.9	-714	-360	-	0.96	1.552	9.28	0.23	C
	Haylayn 2b	-	-	-	-	-	1.31	2.819	8.33	0.22	0
	Haylayn 6	-	-	-712	-404	-	0.99	3.068	10.91	0.29	1
	Haylayn 8	-	-	-712	-391	-	0.64	2.079	8.45	0.22	C
	Barrage (Jizzi)	-	-9.9	-732	-319	-	15.27	1.260	4.91	0.18	C
	Halhal	-	-4.3	-744	-347	-	1.50	5.164	6.05	0.12	C
	Alkar	-	-5.8	-710	-392	-	2.85	9.750	18.44	0.41	C
	Huqain	-	-5.6	-745	-313	-	0.47	1.172	2.90	0.06	C
	Lauriers Roses	-	7.9	-717	-279	-	2.34	1.033	9.51	0.25	C
N ₂ -H ₂ -CH ₄ type	Eddhoro Hoodo		1.0		210		2.01	11000	0.01	0.20	
Oman	Abyiad	-	-0.3	-718	-305		7.43	0.543	5.41	0.13	(
Gillan	Abyaid 29	-	-	-711	-339	-	6.05	9.779	26.48	0.49	1
	Abyaid 20 Abyaid 30		-	-699	-324	-	3.47	8.680	28.90	0.43	Ċ
Philippines	Mangatarem		-13.3	-735	-395	-0.1	2.66	8.204	18.62	0.40	0
New Caledonia	-	-		-755	-395	-0.1				0.40	
New Caledonia	Baie du Carénage1	-	-32.4	-	-	-	3.88	14.967	2.20		1
	Baie du Carénage2	-	-	-	-	-	6.40	13.032	3.37	0.33	C
	Source des Kaoris1	-	-38.5	-	-	-	3.93	12.251	23.99	0.47	1
	Source des Kaoris2	-	-34.9	-	-	-	3.99	16.424	9.97	0.30	1
	Source des Kaoris3	-	-	-	-	-	3.99	9.550	5.08	0.16	1
N ₂ -rich type											
Oman	Al Ali	-	-	-	-215	-	14.10	12.559	16.03	0.30	C
	Rustaq	-16.5	-	-	-	-0.3	352.90	2.589	0.56	0.01	C
	Nakhal	-19.4	-	-	-	-	1382.07	1.760	12.12	0.25	C
New Caledonia	La Crouen	-	-39	-	-	-	320.92	10.392	3.42	0.33	C
	La Crouen	-	-39.2	-	-	-	99.37	11.047	13.30	1.48	C
	Aiguille de Prony	-	-12.1	-	-	-	-	-	-	-	
	Aiguille de Prony	-	-16.4	-	-	-	-	-	-	-	
H ₂ -CH ₄ type											
Philippines	Nagsasa	-	-5.6	-664	-163	0.5	4.68	0.047	0.41	0.01	4
. •	Los Fuegos Eternos	-	-6.5	-756	-175	-	4.38	0.419	3.04	0.10	C
Turkey	Turkey XI2	-	-11.8	-736	-130	-	151.2	1.098	0.82	0.01	0
	Turkey XI3	-	-11.8	-748	-131	-	140.5	0.080	1.59	0.02	C
reference compositions	Turkey Ala	-	11.0	טד ז	101	-	170.0	0.000	1.03	J.UZ	Ĺ
compositiono		-8.6	-47.7	+100	-70						
air		to	to	to	to	0	5.24	16.453	31.57	0.65	
		-7.6	-41.2	+200	-90						
							c				
ASW							0.05	0.172	1.07	0.04	

- **Table 2.** δ^{13} C (PDB) values of CO₂ and CH₄ (‰). δ D (SMOW) values of H₂ and CH₄ (‰).
- 1346 Noble gas analyses ⁴He, ²⁰Ne, ³⁶Ar, ⁸⁴Kr (ppmv), and R/Ra (helium isotopic ratios normalized
- 1347 to the air isotopic $Ra={}^{3}He/{}^{4}He=1.4 \ 10^{-6}$). C2+ contents in all the gas samples are very low,
- 1348 below the threshold of analytical precision (< 0.01%). Global relative uncertainties (at 1σ) for
- 1349 quantification of noble gases with the method used is estimated in the range He: $\pm 10\%$; Ne:
- 1350 $\pm 20\%$; Ar: $\pm 5\%$; Kr: $\pm 10\%$. The global relative uncertainty (1 σ) for the R/Ra ratio is in the
- 1351 range $\pm 2\%$.

SUPPLEMENTARY MATERIAL.




Figure S1 a and b- Photos illustrating alteration processes in the peridotites of Oman. Brow zones correspond to poorly serpentinized peridotites, black zones correspond to serpentinized parts along the fractures which are filled by Mg-Ca carbonate cements.





Figure S2 - Photo of a thin section illustrating alteration processes in the peridotites of Oman. grey zones correspond to poorly serpentinized peridotites, black zones correspond to serpentinized parts along the fractures which are filled by Mg-Ca carbonate cements which appear in brown.

Submitted to Geochimica et Cosmochimica Acta



1370 Figure S3 a and b - Photos of thin sections showing magnetite aggregates.




Figure S4 - An example of a blue pool in Oman (Sayah). Note the blue color related to the

1374 formation of carbonates in water. A precipitate of aragonite and brucite is observed at the1375 bottom of the basin.



Figure S5 - Another example of a blue pool in Oman. The water in these basins shows pH
values generally between 11 and 12. A film of calcite develops on the water surface and a
precipitate of aragonite and brucite is deposited at the bottom of the basin.



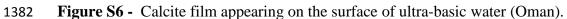




Figure S7 - Aragonite precipitation in ultra-basic water (Oman).



Figure S8 - Aragonite chimneys forming in ultra-basic water (Oman).



1391 Figure S9 - Needles of primary Brucite in the foreshore of the Baie des Kaoris (New1392 Caledonia).

Sample	δ18Ο	δ13C	Type of rock	RXD
WAA3	11.53	2.19	Carbonated peridotite	magnesite
O26A	33.19	8.15	Carbonate cement in fracture	magnesite
O2	31.18	-8.28	Carbonate cement in fracture	dolomite
WAA1	29.58	-6.65	Carbonate cement in fracture	dolomite
O1	30.2	-6.53	Carbonate cement in fracture	dolomite
O35B	28.99	-12.47	Surface carbonate crust	aragonite, calcite
O16A	23.57	-9.14	Surface carbonate crust	calcite
O31	29.21	-8.91	Surface carbonate crust	aragonite
O18	28.96	-8.16	Surface carbonate crust	dolomite, calcite
O11	18.11	-4.15	Surface carbonate crust	calcite
O10	23.87	-1.48	Surface carbonate crust	calcite
O23B	29.29	-10.51	Surface carbonate crust	aragonite, dolomite
Table S1 - &	S ¹³ C PBD (%	66) and $\delta^{18}O$	SMOW (‰) of carbonate rocks (carbonated peridotite,

1397 carbonate cement in fracture, surface carbonate crust) associated with the ophiolites of Oman.