

Balance between (de)hydrogenation and acid sites: comparison between sulfide-based and Pt-based bifunctional hydrocracking catalysts

Gerhard D Pirngruber, Sylvie Maury, Antoine Daudin, Pierre y Alspektor, Christophe Bouchy, Emmanuelle Guillon

▶ To cite this version:

Gerhard D Pirngruber, Sylvie Maury, Antoine Daudin, Pierre y Alspektor, Christophe Bouchy, et al.. Balance between (de)hydrogenation and acid sites: comparison between sulfide-based and Pt-based bifunctional hydrocracking catalysts. Industrial and engineering chemistry research, 2020, 59 (28), pp.12686-12695. 10.1021/acs.iecr.0c01680. hal-02953484

HAL Id: hal-02953484 https://ifp.hal.science/hal-02953484

Submitted on 30 Sep 2020

HAL is a multi-disciplinary open access archive for the deposit and dissemination of scientific research documents, whether they are published or not. The documents may come from teaching and research institutions in France or abroad, or from public or private research centers. L'archive ouverte pluridisciplinaire **HAL**, est destinée au dépôt et à la diffusion de documents scientifiques de niveau recherche, publiés ou non, émanant des établissements d'enseignement et de recherche français ou étrangers, des laboratoires publics ou privés.

Balance between (de)hydrogenation and acid sites: comparison between sulfide-based and Pt-based bifunctional hydrocracking catalysts

Gerhard D. Pirngruber*, Sylvie Maury, Antoine Daudin, Pierre Y. Alspektor,[†] Christophe Bouchy, Emmanuelle Guillon

IFP Energies nouvelles, Site of Lyon, Rond-Point de l'échangeur de Solaize, BP 3, 69360 Solaize, France.

KEYWORDS. USY, hydroisomerization, hydrocracking, hexadecane, MoS₂, inhibition

ABSTRACT. Most industrial hydrocracking catalysts contain metal sulfides. It is commonly accepted that sulfide-based bifunctional hydrocracking catalysts are less well balanced than Pt-based catalysts, because of their weak (de)hydrogenation activity. However, the difference in catalytic performances between the two catalysts has never been quantified. In the present work, hydrocracking catalysts were prepared by shaping the USY zeolite CBV720 with alumina binder. Acidity was varied by changing the USY content. The extudates were impregnated either with platinum or with nickel-molybdenum-phosphate and evaluated in the hydroconversion of n-hexadecane. In the absence of NH₃, NiMo sulfide was unable to supply the acid sites and to avoid cracking reactions. Cracking became the dominating pathway. In the presence of NH₃,

only a tiny fraction of the acid sites was vacant. This allowed the NiMo sulfide catalysts to become fairly well balanced, if the zeolite loading was low. Increasing zeolite loading led to a deviation from ideality. Pt catalysts were, with one single exception (at very high USY content), always balanced, even in the absence of NH₃.

Introduction

Hydrocracking catalysts are bifunctional systems, conjugating an acid and a metallic function. The metal sites are responsible for dehydrogenation of saturated reactants to olefins, which can then be more easily activated on the acid sites to be further cracked or isomerized. The metallic function hydrogenates the olefins produced by cracking or isomerization reactions back to paraffins. The metal also prevents deactivation by coking.

For model catalysts, i.e. Pt-zeolites, the balance between the two functions has been extremely well described. The seminal works on hydroisomerization and hydrocracking of n-alkanes, for example from Guisnet's group, ^{1,2} show that an increase in the metal loading increases the activity of the catalyst until a plateau is reached. The plateau is supposed to correspond to the dehydrogenation activity, which establishes thermodynamic equilibrium between paraffin reactant and its corresponding olefin.

The selectivity to isomerization vs. cracking products has an even stronger dependence on the metal loading. If the metal loading is too low, then the intermediates of isomerization reactions have a higher probability of undergoing consecutive cracking reactions, instead of being hydrogenated to iso-paraffins.³ The selectivity for isomerization products increases with increasing metal loading up to a maximum, which corresponds to the intrinsic selectivity of the zeolite. Yet, metal loading is not a sufficient criterion. The metal must also be well dispersed and its location must allow fast diffusion of intermediates between metal and acid sites (intimacy

criterion of Weisz). ⁴⁻⁶ The initial paradigm that the metal sites must be as close as possible to the acid sites has recently been revisited and refined.⁷⁻⁹

Once the plateau of activity and selectivity is reached we speak about an ideal or balanced catalyst (acid catalyzed reactions become the limiting step). Catalyst activity and selectivity only depends on the properties of the acid sites and shape selectivity effects, but not on the metal function anymore.¹⁰

Pt has a very high (de)hydrogenation activity and by careful Pt deposition (ion exchange in the presence of competitors usually works best¹¹) most zeolite catalysts can be balanced. However, industrial catalysts used for the hydrocracking of heavy oil fractions do not contain Pt, but Nipromoted transition metal sulfides (MoS₂, WS₂ or mixed Mo-W sulfides).¹² This may modify bifunctional balance and catalyst performances. Indeed, transition metal sulfides (TMS) are known to have a much lower (de)hydrogenation activity than Pt.¹³ Moreover, heavy oil fractions systematically contain nitrogen compounds, which act as inhibitors of the acid sites.^{14,15} One may, therefore, wonder to which extent transition metal sulfides affect the activity and selectivity of the bifunctional hydrocracking catalyst, in the presence or absence of inhibitors.¹⁶ In spite of the huge industrial importance of transition metal based hydrocracking catalysts these questions have not been addressed in detail in the existing literature.

A common methodology to evaluate the activity and selectivity and determine the optimum metal loading of hydrocracking catalysts is to use the hydroisomerization of n-hexadecane as a model reaction. In this work, this was done for a series of catalysts by using different loadings of either Pt or Ni-promoted transition metal sulfides as the hydrogenation function impregnated on acid supports containing variables contents of zeolite USY. In order to get closer to realistic industrial conditions, the pressure was set to 40 bar. The tests were carried out in the

presence or absence of NH₃, to evaluate the effect of this inhibitor representative of nitrogen compounds present in hydrocracking feedstocks on activity and selectivity of both types of catalysts as well as the deviation from "ideality", particularly for sulfide catalysts.

Experimental section

Catalyst preparation

Industrial hydrocracking catalysts are not used in the form of powders, but are shaped to extrudates by mixing the zeolite with a binder and impregnating the metallic function on the shaped zeolite. For the present study, boehmite was used as binder. It was mixed with the USY zeolite CBV720 (Zeolyst International) in different proportions to generate a paste that was kneaded and extruded. The extrudates had a diameter of 1.6 mm and were sorted to a length between 3 and 6 mm. 4 different zeolite contents were used in the extrudates: 3, 11.5, 17.5 and 50 wt%. The advantage of varying the acidity of the extrudate via the zeolite content and not via the degree of dealumination of the zeolite is that the nature of the acid sites is not modified, only their concentration in the extrudate changes. The extrudates were calcined in wet air (6 vol% H_2O) at $600^{\circ}C$ for 2h.

Pt-USY-Al₂O₃ catalysts were prepared by incipient wetness impregnation of an aqueous solution of Pt(NH₃)₄Cl₂ on the extrudate particles. The work of Zecevic et al. showed that this method should lead to a preferential deposition of Pt on the zeolite crystals (and not on the alumina support).⁷ A Zinsser robot was used for the impregnation. The Pt loading was varied between 0.1, 0.6 and 1 wt% Pt. The impregnated particles were dried at 120°C for 2h and then calcined in flowing air at 450°C for 1h. The dispersion of the Pt particles was not measured assuming that it should be similar for all the catalysts.²⁷ The objective was only to reach a Pt level that provides a well-balanced catalyst. The test results showed that the highest activity and

selectivity to C_{16} isomers was always reached at 1 wt% Pt loading whatever the content of zeolite. Therefore, only these results will be presented in the following.

NiMo-USY-Al₂O₃ catalysts were prepared by incipient wetness of an aqueous solution containing Ni, P and Mo in molar proportions of 0.4 / 0.48 / 1.²⁸ The sources of Ni, P and Mo were Ni(OH)₂, H₃PO₄ and MoO₃, respectively. The MoO₃ loading of the catalysts was varied between 12 and 24 wt%, by adjusting the concentration of the impregnation solution. We note that it becomes challenging to reach much higher Mo loadings than 24 wt% MoO₃, because we approach the limit imposed by the product of pore volume of the support and solubility of the Mo species in the impregnation solution at room temperature. After impregnation, the catalysts were dried at 120°C. Their Loss on Ignition (LOI) and their Tapped Bulk Density (TBD) were measured. Note that the MoO₃ loading is expressed with respect to the catalyst mass taking into account its LOI. Table 1 lists all the sulfide-based catalysts which were prepared.

Table 1. USY and MoO₃ contents (on dry basis) of the NiMo-USY-Al₂O₃ catalysts used in this study.

USY loading in the support, wt%	MoO ₃ content of catalyst, wt%		
3	24		
11.5	14, 19, 24		
17.5	14, 19, 24		
50	12		

Catalyst testing

Pt Catalysts

Pt-catalysts were tested on a Flowrence unit from Avantium, which allowed testing 16 catalysts in parallel. 0.32 g of each catalyst were loaded in each reactor of 2.6 mm of internal diameter. The free space between the extrudate particles was filled with Zirblast. After loading

the catalysts in the reactors, they were reduced in flowing H_2 at 40 bar and 450°C (for 1h). Then the temperature of the reactors was set to the first reaction temperature and the feed (pure n-C₁₆) was injected. The reaction was carried out at LHSV = 1.5 h⁻¹ and 40 bar. The molar H_2/n -C₁₆ ratio was equal to 10. The temperature was varied from 180 to 350°C. The reactor was operated as a trickle bed. Downstream of the pressure release value, the effluent was diluted and kept hot in order to avoid condensation and allow online sampling into a gas chromatograph. Several GC analyses were carried out for each reactor at each temperature, to ensure the stabilization of catalyst activity.

For experiments in the presence of NH₃, 0.7 wt% of n-octylamine was added to the feed. After decomposition of n-octylamine to n-octane and NH₃, this corresponds to a concentration of 750 ppm NH₃. In that case, the reaction temperature was gradually decreased from 415 to 255°C instead of being increased, in order to avoid the need for long stabilization periods due to slow desorption of NH₃.

NiMo Catalysts

NiMo catalysts were tested in a fixed bed high pressure reactor. The reactor had an internal diameter of 10 mm. It was filled with 2 to 4 cm 3 of catalyst, diluted with SiC so as to reach a total volume of 8 cm 3 . Two pumps allowed to feed the reactor either with the mixture used for activation (sulfidation) or with the feed mixture for the catalytic test. The liquid flow rate was controlled by Quantim flow controllers. The liquid feed was mixed with H_2 and then flowed through the reactor in downflow mode. At the reactor exit, the gas mixture was diluted with N_2 to avoid condensation. A Kammer valve downstream of the reactor regulated the pressure in the unit. After releasing the pressure, the gas mixture was injected into an online GC via a Valco 6-way valve.

The catalyst was sulfided in situ with a mixture containing 20 wt% toluene, 73.5 wt% cyclohexane, 0.5 wt% aniline (for experiments in the presence of NH₃) and 6 wt% dimethyl-disulfide (DMDS). The H₂/hydrocarbon ratio was kept at 1000 NL/L (13 mol H₂/mol n-C₁₆). The pressure was regulated at 40 bar, the LHSV was set to 2 h⁻¹. The reactor was heated to 400°C with a ramp of 2°C/h and kept at this temperature for 2 h.

After completing the sulfidation the temperature was adjusted to the first reaction temperature and the feed was switched to the reaction mixture, which was composed of 98 wt% n- C_{16} , 1.5 wt% DMDS and 0.5 wt% aniline (corresponding to 750 ppm NH₃ after decomposition). In the experiments in the absence of NH₃, aniline was replaced by n- C_{16} and the sulfidation temperature was reduced to 350°C.

In a standard experiment, the LHSV was varied at each temperature, going from low to high LHSV. At each LHSV, at least 4 GC injections were carried out to make sure that the catalyst activity had stabilized before changing the operating conditions. Then the temperature was changed and the procedure was repeated. As in catalytic tests with Pt-catalysts, for experiments in the presence of NH₃, the temperature was varied from high to low values in order to ensure a quick stabilization of the catalyst. Increasing temperature would lead to a sluggish desorption of NH₃ and provoke long stabilization times.

Calculations

The GC analysis of the reactor effluent allows identifying all reaction products. Iso- C_{16} molecules are classified in mono- and dibranched products. Likewise, cracking products were classified in linear and branched paraffins (n- and i-paraffins). The peak areas were converted into mass fractions using response factors from the literature.²⁹ The conversion was calculated as follows.

$$X = 1 - \frac{\% m_{nC16}}{\sum_{i} \% m_i}$$
 Equation 1

m_i is the mass fraction of product i in the effluent.

For the Pt catalysts (tests in presence of NH₃), the formation of octane from octylamine was not corrected for, since the impact on conversion and selectivity was negligible.

For the experiments with sulfide catalysts, CH_4 was excluded from the calculation of the sum since it is produced by the decomposition of DMDS (i.e. we decided to ignore a possible formation of CH_4 from n- C_{16} by hydrogenolysis). In the experiments, where aniline was added to the feed, the decomposition of aniline must be paid attention to. Aniline decomposes into NH_3 and benzene, which can be further hydrogenated to cyclohexane. For the experiments with sulfide catalysts, we decided to ignore the formation of benzene (i.e. exclude benzene from the sum), but not the formation of cyclohexane, since sulfide catalysts have some cyclisation activity (meaning that cyclohexane could also be formed from n- C_{16}). The impact of this choice on the calculated activities and selectivities was negligible.

The yield of isomer products was calculated as follows:

$$Y_{iC16} = \frac{\% m_{iC16}}{\sum \% m_i}$$
 Equation 2

The yield of cracking products was calculated as the sum over the mass fractions of all products with a carbon number lower than 16 (with the exceptions mentioned in the previous paragraph). It corresponds to the difference between conversion and i-C₁₆ yield.

$$Y_{cracking} = X - Y_{i-C16}$$
 Equation 3

Assuming first order kinetics, the rate constants were calculated using the following equation

$$k = LHSV \cdot \ln \frac{1}{1 - X}$$
 Equation 4,

where LHSV is the volumetric feed flow rate (using the density at 15°C) divided by the volume of the catalyst bed (mass of catalyst divided by the Tapped Bulk Density).

Results

Acidity of the catalysts

The USY zeolite used in this work is a commercial sample (CBV720), whose characterization has been widely reported in the literature. The batch that we used has a framework Al concentration, i.e. the Al content from chemical analysis multiplied by the fraction of Al^{IV} atoms in the ²⁷Al NMR spectrum, of 820 µmol/g. Denayer et al. showed that the acid site concentration determined by this method fitted well with the results of NH₃ TPD as well as with measurements of the ion exchange capacity. The turnover frequency of USY zeolites was reported to depend on the concentration of extraframework species, which may modify acid strength. In our approach, we do not modify the acidity of the catalyst by varying the degree of dealumination, but we vary the USY content in the extrudate. This allows a scalar tuning of the number of acid sites, without modifying their nature. It was recently confirmed that the concentration of acid sites in an extrudate particle is indeed proportional to its zeolite content.

Pt catalysts

Hydroisomerization in the absence of NH₃

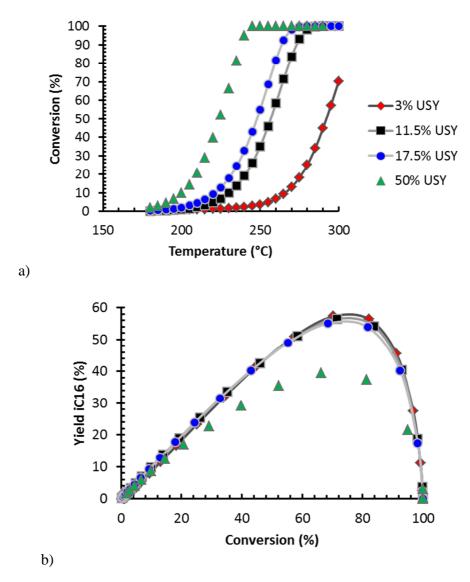


Figure 1. a) Conversion of $n-C_{16}$ over 1 wt% Pt-USY-Al₂O₃ catalysts with different USY loadings. b) Yield of $i-C_{16}$ isomers as a function of conversion.

Figure 1a shows the n- C_{16} conversion over Pt-catalysts as a function of temperature. The conversion obviously increased with USY loading. We choose an intermediate temperature, i.e. 220° C, in order to compare the first order rate constants of the four catalysts (**Table 2**). Unexpectedly, the rate constants were not fully proportional to the zeolite loading. k increased faster than the loading, especially for the catalyst with 50% zeolite loading. It is possible that the latter result is due to the fact that the 50 wt% zeolite catalyst was far from being balanced and

favored cracking reactions (**Figure 1**b), i.e. we are not looking at the same reactions when calculating the apparent activity.

We further note that the activation energy of the catalysts had a tendency to decrease with increasing zeolite loading in the support (**Table 2**). This trend may be related to the metal-acid balance of the catalysts. Thybaut et al. explained that the activation energy is expected to decrease if one moves from an ideal to a non-ideal (ill-balanced) catalyst.³⁶

Table 2. First order rate constants of n-C₁₆ conversion in absence of NH₃, over Pt-Al₂O₃-USY catalysts at 220°C, temperature required to reach 50% conversion, activation energy and maximum yield of i-C₁₆

USY loading	k 220°C	T_{50}	E_a	maximum
wt%	h ⁻¹	°C	kJ/mole	Yield i-C ₁₆ %
3	0.017	292	158	58
11.5	0.075	257	152	57
17.5	0.143	248	153	56
50	0.94	221	144	39

Figure 1b shows the yield of i-C₁₆ isomers as a function of conversion. Except for the 50 wt% zeolite loading, the yield curves were similar; they represent the inherent yield pattern of USY CBV720 (at our operating conditions). Only for the 50 wt% USY catalyst a lower isomer yield was obtained, i.e. more cracking took place. For this catalyst, the metal function was not sufficient to hydrogenate the isomerized intermediates on the acid sites before they underwent cracking, meaning this catalyst was not well balanced.

Hydroisomerization in the presence of NH₃

Figure 2a shows the conversion of n-C₁₆ in the presence of 750 ppm NH₃. NH₃ is a very strong inhibitor of the acid sites. Hence, the temperatures necessary to achieve 50% conversion

increased by 80 to 115°C depending on the catalyst, compared to the tests without NH₃ (**Table** 3).

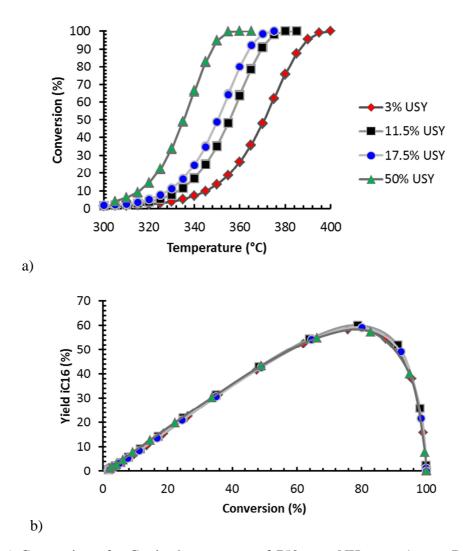


Figure 2. a) Conversion of n-C₁₆ in the presence of 750 ppm NH₃ over 1 wt% Pt-USY-Al₂O₃ catalysts with different USY loadings. b) Yield of i-C₁₆ isomers as a function of conversion.

The i- C_{16} yield vs. conversion curves of all the catalysts were identical, the maximum i- C_{16} yield in all cases was close to 60% (**Figure 2**b), which corresponds to the intrinsic yield of USY CBV720 ³⁷. In the presence of NH₃, even the 50 wt% USY catalyst was balanced. This result seems trivial, since NH₃ inhibits acid sites and, therefore, shifts the metal-acid balance in favor of the metal. However, in order to compensate the inhibition, the catalyst operates at higher

temperatures. Isomerization/cracking reactions have a higher activation energy than (de)hydrogenation reaction, i.e. increasing the temperature will deteriorate the metal-acid balance. The trade-off between these two effects will be addressed in detail in the discussion.

The activation energy of the reaction also increased drastically, due to the energy necessary for the desorption of NH₃. The activation energy increased with increasing zeolite loading.

We calculated the first order rate constants at 330°C (**Table 3**). In contrast to the tests without NH₃, a fairly good linear relationship was obtained between the rate constants and the zeolite loading of the catalysts (in other words, a constant activity per mass of zeolite, as expected for balanced catalysts).

Table 3. First order rate constants of n-C₁₆ conversion in presence of NH₃, over Pt-USY-Al₂O₃ catalysts at 330°C, temperature required to reach 50% conversion, activation energy and maximum yield of i-C₁₆

USY loading	k 330°C	T ₅₀	Ea	maximum Yield i-
wt%	h^{-1}	°C	kJ/mol	C ₁₆
				%
3	0.03	372	232	58
11.5	0.12	355	244	60
17.5	0.18	350	251	59
50	0.62	335	286	57

NiMo catalysts

Hydroisomerization in the presence of NH₃

We start by describing the results obtained in presence of NH₃ as inhibitor of the acid sites, because we will see that the presence of the inhibitor allows us to balance the sulfide catalyst fairly well. Remember that the testing procedure was different from the Pt catalysts: the conversion was not varied by varying the temperature, but by modifying the space velocity at

constant temperature (360°C). In some cases, additional data points were measured at different temperatures in order to be able to evaluate activation energies. The rate constant k was obtained from average LHSV * $\ln(1/(1-X))$ values at 360°C where moderate conversions were obtained.

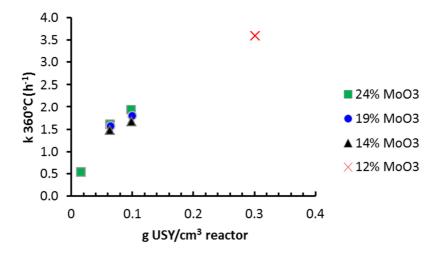


Figure 3. First order rate constant of hydroconversion of $n-C_{16}$ over NiMo-USY-Al₂O₃ catalysts in the presence of 750 ppm NH₃ as a function of the USY content in the reactor.

Figure 3 illustrates that the rate constant for the catalysts with different zeolite loadings depended mainly on the zeolite content in the reactor. The MoO₃ content of the catalysts played a secondary role. Yet, increasing the MoO₃ loading systematically led to a small increase in activity.

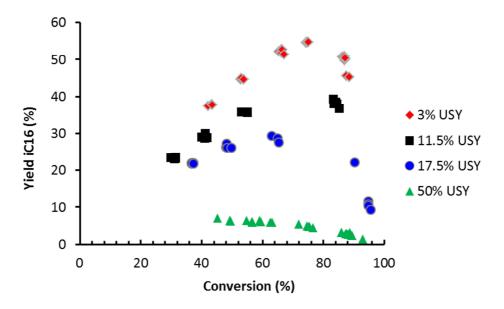


Figure 4. i-C₁₆ yield as a function of conversion at 360°C over NiMo-USY-Al₂O₃ catalysts in the presence of 750 ppm NH₃. For each zeolite loading, the catalyst with the highest available MoO₃ content was represented.

Figure 4 shows the i-C₁₆ yield as a function of conversion for the different catalysts. The zeolite content had a huge impact on the isomer yield: the highest yield was obtained with a low zeolite loading and vice versa. Note that the highest isomer yield was obtained for catalyst containing 3 wt% USY and 24 wt% MoO₃. It was equal to 54%, i.e. slightly lower than the best yields obtained with the Pt catalysts (which were between 58 and 60%). The other NiMo catalysts reached much lower isomer yields, i.e. they were insufficiently balanced.

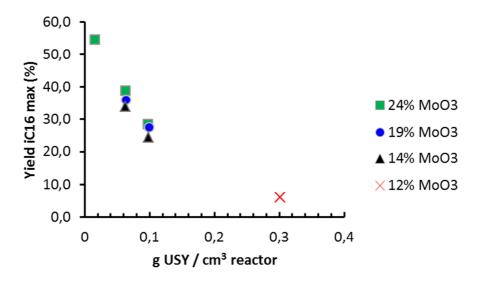


Figure 5. Maximum isomer yield versus zeolite content: NiMo-USY-Al $_2$ O $_3$ catalysts in the presence of 750 ppm NH $_3$

One can observe a negative correlation between catalyst selectivity and zeolite loading (**Figure** 5). The most active catalysts were least selective for isomers. For catalysts with similar activity, i.e. the same zeolite loading, higher MoO₃ loading led to slightly higher isomer yields. Although the MoO₃ loading was varied over a large range, its impact on activity and selectivity was quite small. Both were mainly governed by the zeolite loading of the catalysts, the MoO₃ content only allowed slight adjustments.

Hydroisomerization in the absence of NH₃

When the hydroisomerization was carried out in the absence of NH₃ as inhibitor, the catalyst activity drastically increased. To achieve similar conversions as in the presence of NH₃, the reactor temperature had to be about 75°C lower. The activation energy of the reaction also strongly decreased to 145 kJ/mol, reaching values very similar to those obtained for Pt catalysts.

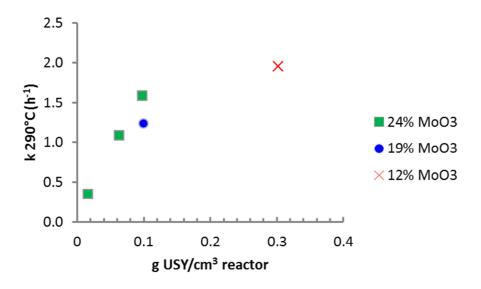


Figure 6. First order rate constant of hydroconversion of $n-C_{16}$ over NiMo-Al₂O₃-USY catalysts at 290°C as a function of the USY content in the reactor.

Figure 6 shows the first order rate constants at 290°C as a function of USY content in the reactor. Up to 17.5 wt% USY (0.1 g USY/cm³), a fairly linear relationship between k and the USY content is observed, i.e. the activity is governed by the acidity. The effect of the MoO₃ loading was, however, more pronounced than in the tests with NH₃; the difference between 19 wt% MoO₃ and 24 wt% MoO₃ was clearly visible in the absence of NH₃ (compare with **Figure 3**). The catalyst with 50 wt% USY loading (0.3 g USY/cm³) was only 30% to 50% more active than the ones with 17.5 wt% USY, probably because the metal function (only 12 wt% MoO₃) was too weak to supply the acid sites.

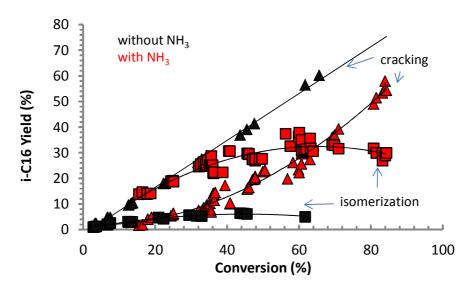


Figure 7.Yield of cracking products (triangles) and i- C_{16} (squares) as a function of conversion. Black symbols: reaction in absence of NH₃, red symbols: reaction in presence of NH₃. Catalyst NiMo-USY-Al₂O₃ (17.5 wt% USY, 19 wt% MoO₃)

As illustrated by **Figure 7**, the main reaction pathway radically changed in the absence of NH₃. Cracking products became the main reaction products already at very low conversion levels, meaning that the NiMo sulfide was unable to hydrogenate the olefins formed and avoid cracking of the reaction intermediates on the acid sites.

Discussion

Inhibition of acid sites by NH₃

 NH_3 is a very strong inhibitor of the acid sites. In the presence of NH_3 , it was necessary to increase the reaction temperature by more than 80° C to achieve similar conversions than in the absence of NH_3 for Pt or Sulfide-based catalysts The activation energy increased strongly, as observed in earlier studies 28,38 . Interestingly, the increase of the activation energy depended on the zeolite loading (**Figure 8**), it increased from 80 to 140 kJ/mol depending on the catalysts.

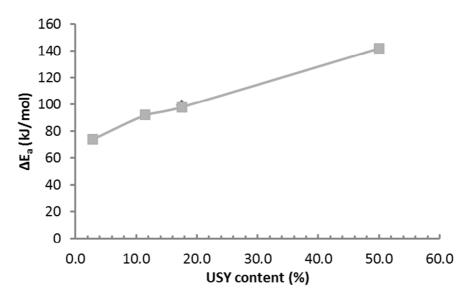


Figure 8. Difference in the activation energy of Pt-USY-Al₂O₃ catalysts in the presence and absence of NH₃

If we assume that NH_3 is the dominating inhibitor (i.e. its adsorption is much stronger than that of n-C₁₆ and the fraction of vacant sites is low), the effective rate constant k can be expressed as:

$$k = k_a * n_{acid} * (1 - \Theta_{NH3}) = k_a * n_{acid} / (K_{NH3} * p_{NH3}) \label{eq:kacid} Equation 5$$

According to this formalism the increase of the activation energy due to the presence of NH₃ should correspond to $-\Delta H_{NH3}$.³⁹ The adsorption enthalpy of ammonia on USY zeolites (ΔH_{NH3}) was reported to be between -120 and -180 kJ/mol.^{40–42} The ΔE_a values which we found (**Figure 8**) were shifted to a lower range, especially for the low zeolite contents. A tentative explanation for the low ΔE_a of the 3 wt%USY catalyst is that this catalyst operated in a higher temperature range, i.e. in a regime where the hypothesis of a high coverage of acid sites by NH₃ does not hold anymore. This would temper the effect of NH₃ on the activation energy.

It is interesting to estimate the fraction of acid sites that remains vacant in the presence of NH₃. This exercise was recently carried out by Mendes et al.²⁸ They compared the performances of NiMo-USY-Al₂O₃ catalysts in the isomerization of cyclohexane in the presence and absence of NH₃. By calculating the ratio of the two rate constants, the study came to the conclusion that less

than 1% of the acid sites was operating in the presence of NH₃. For sulfide catalysts it is, however, delicate to relate the ratio of rate constants directly to the ratio of available acid sites, since the effective rate constants are potentially influenced by the dehydrogenation function, which is not necessarily sufficient to aliment all the acid sites. For well-balanced Pt-catalysts we can assume that their catalytic activity is exclusively governed by the acid function. Hence, the calculation of the ratio of rate constants in the presence and absence of NH₃ should allow a precise evaluation of the fraction of vacant acid sites.

Since the temperature ranges of the activity data with and without NH₃ barely overlap (see Figure 1 and 2), an Arrhenius equation was used to extrapolate the rate constants at a common temperature range. The results of the exercise are shown in **Figure 9**. We can see that the activity ratio of the two catalysts with intermediate zeolite loadings (11.5 and 17.5 wt% USY) are identical. This result is expected since we are dealing with the same zeolite. The catalyst with low zeolite loading (3 wt% USY) had a somewhat higher activity ratio, which may again find an explanation in the temperature regime (at the high temperatures used for testing the 3 wt% USY catalyst the hypothesis of low fraction of vacant sites in the presence of NH₃ is not fully valid).

Figure 9 illustrates that for a partial pressure of ~ 0.05 bar NH₃, less than 1% of the acid sites was vacant at 350°C. At 250°C, the fraction of vacant sites was in the order of 10^{-4} . Only a tiny fraction of the acid sites was operating in the presence of NH₃.

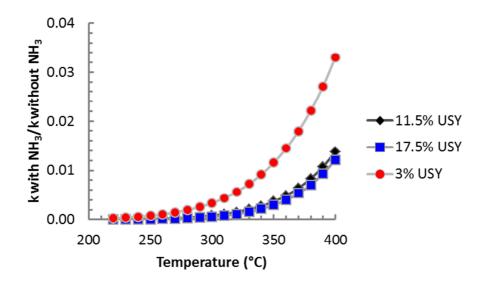


Figure 9. Ratio of rate constants of balanced Pt-USY-Al₂O₃ catalysts (extrapolated from an Arrhenius equation) in the presence and absence of NH₃.

Metal-acid balance of Pt catalysts

With the exception of the 50 wt%USY support, all Pt catalysts followed the same i- C_{16} yield vs. conversion curve, with a maximum isomer yield of ~58% (Figure S1). This yield corresponds to the intrinsic selectivity of USY CBV720 under our reaction conditions. The only ill balanced catalyst (50 wt%USY) became balanced when the hydroisomerization reaction was carried out in the presence of NH₃. As mentioned in the results section, this result is not trivial and merits a profound examination.

In order to quantify the metal-acid balance we rely on the methodology of Degnan and Kennedy. 43 They developed a simplified kinetic model of hydroisomerisation, which is very well suited to analyze the deviation from "ideal" behavior. 27 The model shows that the maximum yield of isomers Y_{max} can be expressed by the simple equation

$$Y_{\text{max}} = \nu \cdot \lambda^{\lambda/1-\lambda}$$
 Equation 6

The factor λ is essentially the ratio between cracking and isomerization rate constants. It depends little on the ratio of acid to metal sites (see the article of Degnan and Kennedy for more details). We can consider λ as being constant for all the samples in our study and also fairly independent of temperature since isomerization and cracking have similar activation energies.³⁶

Differences in the maximum isomer yield are, therefore, attributed to the factor v, which is related to the kinetic constants of dehydrogenation and cracking as well as to the ratio of acid to metal sites:

$$v = \frac{1}{1 + \varepsilon \cdot \sigma}$$
 Equation 7,

with ε and σ defined by equations 8 and 9.

$$\varepsilon = \frac{k_c}{p_{H2} \cdot k_{deh}}$$
 Equation 8

$$\sigma = \frac{n_{acid} \cdot (1 - \theta_{acid})}{n_{metal} \cdot (1 - \theta_{H})^{2}}$$
 Equation 9

 k_c and k_{deh} are the rate constants of cracking and of dehydrogenation of iso-paraffins, respectively, $(1-\Theta_{acid})$ is the fraction of vacant acid sites, Θ_H is the coverage of metal sites by hydrogen.

The equations show that v and hence also the maximum isomer yield decrease when, (i) the rate constant of cracking increases relative to the rate constant of dehydrogenation, (ii) the ratio of acid to metal sites increases, (iii) the coverage of acid sites decreases.

We can now examine how ν evolves, when the reaction is carried out in the presence of NH_3 and at much higher temperatures in order to compensate for the strong inhibition of the acid sites. Since we showed before that NH_3 is very strongly adsorbed on the acid sites (in

comparison the coverage by the reactant must be negligible³⁹), we can express the coverage of acid sites as

$$1 - \theta_{acid} = \frac{1}{K_{NH3} \cdot p_{NH3}}$$
 Equation 10.

We also have to take the coverage of metal sites into account. Theoretical calculations showed that the metal coverage by hydrogen at high pressure remains close to a full monolayer coverage up to temperatures of at least 400° C. The fraction of free sites is, therefore, inversely proportional to the H₂ partial pressure and the adsorption constant.

$$(1 - \theta_H)^2 = \frac{1}{K_{H2} \cdot p_{H2}}$$
 Equation 11

$$\varepsilon \cdot \sigma = \frac{k_{c,0}}{k_{deb,0}} \cdot \frac{n_{acid}}{n_{metal}} \cdot \frac{K_{0,H2}}{K_{0,NH3} \cdot p_{NH3}} \cdot \exp\left(\frac{-(E_c - E_{deb} - \Delta H_{NH3} + \Delta H_{H2})}{RT}\right) \text{ Equation } 12$$

Equation 12 shows that the temperature dependence of $\epsilon^*\sigma$, which is negatively correlated to the isomer yield, is related to an "activation energy" of E_c-E_{deh} - ΔH_{NH3} + ΔH_{H2} . E_c is the activation energy of cracking, E_{deh} the activation energy of dehydrogenation, ΔH_{H2} the enthalpy of H_2 adsorption on the metal sites.

On the other hand, the activity is proportional to k_{isom} * $(1-\Theta_{acid})$, which has an apparent activation energy of E_{isom} - ΔH_{NH3} . If the expression $\epsilon *\sigma$ evolves faster with temperature than the rate, then the metal-acid balance and hence the selectivity are negatively influenced by raising the temperature and vice versa. In other words, selectivity will increase if

$$E_c - E_{deh} - \Delta H_{NH3} + \Delta H_{H2} < E_{isom} - \Delta H_{NH3} \qquad \qquad Equation \ 13$$

$$E_c - E_{isom} - E_{deh} + \Delta H_{H2} < 0$$
 Equation 14

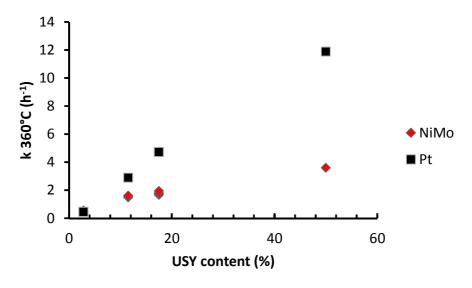
Thybaut et al. demonstrated that $E_c \sim E_{isom}^{36}$, E_{deh} is necessarily positive ⁴⁶ and the heat of adsorption of H_2 on Pt is necessarily negative ⁴⁷. Hence, the condition is always fulfilled. The

model, thus, predicts that the inhibition of acid sites by NH₃ will improve the balance between metal and acid sites, even if the inhibition is compensated by an increase of the reaction temperature. A more rigorous demonstration is provided in the supporting information.

We note that we cannot fully exclude another, more trivial explanation for the beneficial effects of NH₃ on selectivity. NH₃ will preferentially inhibit the "strongest" acid sites, which are most prone to cracking. Yet, the concept of having acid sites of varying strength in a given zeolite lattice is contested,⁴⁸ especially for zeolites which contain few extraframework species. Our demonstration above shows that the beneficial effect of NH₃ will be necessarily found even for zeolites, which have perfectly uniform acid strength.

Metal-acid balance of sulfide catalysts

As mentioned in the introduction, we expect sulfide catalysts to be less well-balanced than Pt catalysts, because of the weaker (de)hydrogenation activity of the former. The present data allow us to quantify this effect more precisely (see also the parallel work of Mendes et al.⁴⁹).



a)

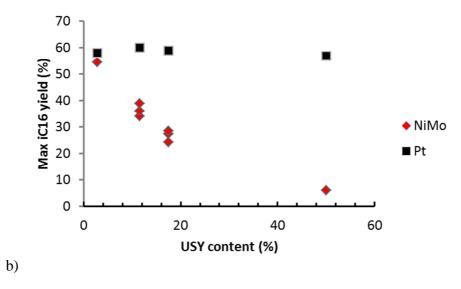


Figure 10. a) Rate constant of Pt- and NiMo-USY-Al₂O₃ catalysts at 360°C, in the presence of NH₃; b) maximum i-C₁₆ yield as a function of USY content, in the presence of NH₃.

Figure 10a compares the rate constants of Pt and NiMo catalysts at 360°C in the presence of NH₃. For Pt-catalysts, the activity increased linearly with the zeolite loading, while the activity of NiMo catalysts increased much slower and seemed to converge towards a plateau value. Only for the lowest zeolite loading (3 wt% USY), the Pt and the NiMo catalyst had similar rate constants. For higher zeolite loadings, the NiMo function was not able to aliment all the acid sites of the support.

A similar trend was observed for the i- C_{16} yield. Pt catalyst had a constant i- C_{16} selectivity, independent of zeolite loading. For NiMo catalysts, the i- C_{16} yield decreased with USY content and only the support with 3 wt% USY reached an isomer yield that was close to the Pt catalysts.

Figure 10 clearly demonstrates that NiMo catalysts can be balanced under two conditions: (i) NH₃ must be present as an inhibitor of the acid sites. (ii) The zeolite loading must be low.

In the absence of NH₃, however, it becomes impossible to balance the acid sites of USY with a NiMo function, the catalysts become completely unselective for isomerization, cracking becomes the main reaction (**Figure 7**). Concerning activity, the rate constant k of the NiMo catalyst with 3

wt% USY loading at 290°C was 0.35 h⁻¹, while the Pt catalyst had a rate constant of 0.89 h⁻¹ at the same temperature. This shows that in the absence of NH₃, the NiMo function was clearly insufficient to aliment all the acid sites, even for the lowest zeolite loading.

Conclusions

The data in this work confirm the very strong inhibition effect of NH_3 on the hydroisomerization activity of bifunctional zeolites. By comparing the activity of Pt-USY-Al₂O₃ catalysts in the absence or presence of ~ 0.05 bar NH_3 , we could determine that less than 1% of the zeolite acid sites are active in catalysis in the presence of the inhibitor, even at 400°C. At lower temperatures the inhibition effect is even much stronger (for example, only 0.01% of acid sites are vacant at 250°C).

The presence of NH₃ helps equilibrating the metal-acid balance, even if the activity loss caused by the inhibition of active sites is compensated by an increase in reaction temperature. This can be mathematically explained by the fact that the ratio of acid to metal activity evolves less quickly with temperature than the acid activity only.

Our work also provides a detailed comparison of the metal-acid balance in Pt and NiMo sulfide bifunctional catalysts. NiMo sulfide catalysts can be balanced only under two conditions, which both must be fulfilled: (i) The zeolite loading in the support must be low enough. (ii) An inhibitor of the acid sites (NH₃) must be present to shift the metal-acid balance in favor of the metal.

For NiMo sulfide catalysts with higher zeolite loading (higher acidity), the insufficient (de)hydrogenation activity of the sulfide phase leads to a drop in activity and a radical loss of selectivity to isomerization products, even in the presence of NH₃ as inhibitor.

When NH₃ is absent, the reactivity pattern changes completely and cracking becomes the dominating reaction over isomerization.

ACKNOWLEDGMENT

The authors acknowledge V. Delattre and Ch. James for preparing and testing the Pt-catalysts.

GLOSSARY

 ΔH_i = adsorption enthalpy of i

 E_r = activation energy of the reaction r

k = first order rate constant of the hydroconversion of n-C₁₆

 k_a = rate constant per acid site

 K_i = adsorption constant of i

LHSV = Liquid Hourly Space Velocity

 $m_i = mass fraction of compound i$

 $n_{acid/metal} = concentration of acid/metal sites$

 p_i = partial pressure of i

X = conversion on a mass percent basis

Y = yield on a mass percent basis

 Θ_i = fractional coverage of i

SUPPORTING INFORMATION

The supporting information provides a more rigorous mathematical analysis of the effect of NH_3 via the model of Degnan and Kennedy as well as additional Figures. This information is available free of charge via the Internet at http://pubs.acs.org/.

AUTHOR INFORMATION

Corresponding Author

Gerhard D. Pirngruber, Email: gerhard.pirngruber@ifpen.fr. IFP Energies nouvelles, Site of Lyon, BP3, 69360 Solaize, France.

Present Addresses

†TechnipFCM, Vaulx-en-Velin, France

Author Contributions

The manuscript was written through contributions of all authors. All authors have given approval to the final version of the manuscript.

REFERENCES

- (1) Giannetto, G. E.; Perot, G. R.; Guisnet, M. R. Hydroisomerization and hydrocracking of n-alkanes. 1. Ideal hydroisomerization PtHY catalysts. *Ind. Eng. Chem. Prod. Res. Dev.* **1986**, *25* (3), 481–490. DOI: 10.1021/i300023a021.
- (2) Alvarez, F.; Ribeiro, F. R.; Perot, G.; Thomazeau, C.; Guisnet, M. Hydroisomerization and Hydrocracking of Alkanes 7. Influence of the Balance between Acid and Hydrogenating Functions on the Transformation of n-Decane on PtHY Catalysts. *J. Catal.* **1996**, *162*, 179–189.
- (3) Weitkamp, J.; Ernst, S. Large pore molecular sieves. *Catal. Today* **1994**, *19* (1), 107–149. DOI: 10.1016/0920-5861(94)85005-4.
- (4) Weisz, P. B. Polyfunctional Heterogeneous Catalysis. Adv. Catal. 1962, 13, 137.
- (5) Batalha, N.; Pinard, L.; Pouilloux, Y.; Guisnet, M. Bifunctional Hydrogenating/Acid Catalysis: Quantification of the Intimacy Criterion. *Catal. Lett.* **2013**, *143* (6), 587–591. DOI: 10.1007/s10562-013-1003-9.
- (6) Batalha, N.; Pinard, L.; Bouchy, C.; Guillon, E.; Guisnet, M. n-Hexadecane hydroisomerization over Pt-HBEA catalysts. Quantification and effect of the intimacy between metal and protonic sites. *J. Catal.* **2013**, *307*, 122–131. DOI: 10.1016/j.jcat.2013.07.014.
- (7) Zečević, J.; Vanbutsele, G.; de Jong, Krijn P; Martens, J. A. Nanoscale intimacy in bifunctional catalysts for selective conversion of hydrocarbons. *Nature* **2015**, *528* (7581), 245–248.
- (8) Cheng, K.; van der Wal, L. I.; Yoshida, H.; Oenema, J.; Harmel, J.; Zhang, Z.; Sunley, G.; Zečević, J.; Jong, K. P. de. Impact of the Spatial Organization of Bifunctional Metal-Zeolite Catalysts on the Hydroisomerization of Light Alkanes. *Angew. Chem. Int. Ed.* **2020**, *59* (9), 3592–3600. DOI: 10.1002/anie.201915080.
- (9) Noh, G.; Shi, Z.; Zones, S. I.; Iglesia, E. Isomerization and β -scission reactions of alkanes on bifunctional metal-acid catalysts: Consequences of confinement and diffusional constraints on reactivity and selectivity. *J. Catal.* **2018**, *368*, 389–410. DOI: 10.1016/j.jcat.2018.03.033.

- (10) Weitkamp, J. Catalytic Hydrocracking-Mechanisms and Versatility of the Process. *ChemCatChem* **2012**, *4* (3), 292–306. DOI: 10.1002/cctc.201100315.
- (11) Ribeiro, F.; Marcilly, C. Étude de la technique d'échange ionique avec compétition. Cas du dépôt de platine sur support solide acide par échange cationique. *Oil Gas Sci. Tech.* **1979**, *34*, 405–428.
- (12) Roussel, M.; Lemberton, J. L.; Guisnet, M.; Cseri, T.; Benazzi, E. Mechanisms of n-decane hydrocracking on a sulfided NiW on silica-alumina catalyst. *J. Catal.* **2003**, *218* (2), 427–437. DOI: 10.1016/S0021-9517(03)00164-7.
- (13) Marcilly, C. Acido-basic catalysis; IFP publications, Ed. Technip: Paris, 2005.
- (14) Bertoncini, F.; Bonduelle, A.; Francis, J.; Guillon, E. Hydrocracking. *Toulhoat, Raybaud (Eds.), Catalysis by Transition Metal Sulfides, Ed. Technip, Paris, 2013*; p 609.
- (15) Galperin, L. B. Hydroisomerization of N-decane in the presence of sulfur and nitrogen compounds. *Appl. Catal. A* **2001**, *209* (1-2), 257–268.
- (16) Miller, S. J. Studies on Wax Isomerization for Lubes and Fuels. *Stud. Surf. Sci. Catal.* **1994**, *84*, 2319–2327.
- (17) Batalha, N.; Astafan, A.; Dos Reis, J. Cavalcante; Pouilloux, Y.; Bouchy, C.; Guillon, E.; Pinard, L. Hydroisomerization of n-hexadecane over bifunctional Pt-HBEA catalysts. Influence of Si/Al ratio on activity selectivity. *Reac Kinet Mech Cat* **2015**, *114* (2), 661–673. DOI: 10.1007/s11144-014-0794-z.
- (18) Chica, A.; Diaz, U.; Fornés, V.; Corma, A. Changing the hydroisomerization to hydrocracking ratio of long chain alkanes by varying the level of delamination in zeolitic (ITQ-6) materials. *Catal. Today* **2009**, *147* (3-4), 179–185. DOI: 10.1016/j.cattod.2008.10.046.
- (19) Mehla, S.; Krishnamurthy, K. R.; Viswanathan, B.; John, M.; Niwate, Y.; Kumar, K.; Pai, S. M.; Newalkar, B. L. n-Hexadecane hydroisomerization over Pt/ZSM-12: Role of Si/Al ratio on product distribution. *J. Porous Mater.* **2013**, *20* (5), 1023–1029.
- (20) Merabti, R.; Pinard, L.; Lemberton, J. L.; Magnoux, P.; Barama, A.; Moljord, K. Effect of Na exchange of a HBEA zeolite on the activity and the selectivity of a bifunctional Pt-HBEA catalyst for n-hexadecane hydroisomerization. Comparison with a Pt-HZSM-22 catalyst. *Reac. Kinet. Mech. Catal.* **2010**, *22*, 33.
- (21) Parmar, S.; Pant, K. K.; John, M.; Kumar, K.; Pai, S. M.; Gupta, S.; Newalkar, B. L. Hydroisomerization of n-hexadecane over Brønsted acid site tailored Pt/ZSM-12. *J. Porous Mater.* **2014**, *21* (5), 849–857.
- (22) Regali, F.; Boutonnet, M.; Järås, S. Hydrocracking of n-hexadecane on noble metal/silica—alumina catalysts. *Catal. Today* **2013**, *214*, 12–18. DOI: 10.1016/j.cattod.2012.10.019.
- (23) Regali, F.; Liotta, L. F.; Venezia, A. M.; Montes, V.; Boutonnet, M.; Järås, S. Effect of metal loading on activity, selectivity and deactivation behavior of Pd/silica—alumina catalysts in the hydroconversion of n-hexadecane. *Catal. Sci. Technol.* **2014**, *223*, 87–96. DOI: 10.1016/j.cattod.2013.08.028.
- (24) Wang, Y.; Tao, Z.; Wu, B.; Xu, J.; Huo, C.; Li, K.; Chen, H.; Yang, Y.; Li, Y. Effect of metal precursors on the performance of Pt/ZSM-22 catalysts for n-hexadecane hydroisomerization. *J. Catal.* **2015**, *322*, 1–13.
- (25) Zhang, M.; Wang, L.; Chen, Y.; Zhang, Q.; Liang, C. Creating mesopores in ZSM-48 zeolite by alkali treatment: Enhanced catalyst for hydroisomerization of hexadecane. *J. Energy Chem.* **2016**, *25* (3), 539–544. DOI: 10.1016/j.jechem.2016.01.014.
- (26) Zhang, S.; Chen, S.-L.; Dong, P.; Yuan, G.; Xu, K. Characterization and hydroisomerization performance of SAPO-11 molecular sieves synthesized in different media. *Appl. Catal. A* **2007**, *332* (1), 46–55. DOI: 10.1016/j.apcata.2007.07.047.

- (27) Mendes, P. S. F.; Silva, J. M.; Ribeiro, M. F.; Duchêne, P.; Daudin, A.; Bouchy, C. Quantification of metal-acid balance in hydroisomerization catalysts: A step further toward catalyst design. *AIChE J.* **2017**, 63 (7), 2864–2875. DOI: 10.1002/aic.15613.
- (28) Mendes, P. S. F.; Silva, J. M.; Ribeiro, M. F.; Bouchy, C.; Daudin, A. Quantification of the available acid sites in the hydrocracking of nitrogen-containing feedstocks over USY shaped NiMo-catalysts. *J. Ind. Eng. Chem.* **2019**, *71*, 167–176. DOI: 10.1016/j.jiec.2018.11.019.
- (29) Saint Laumer, J.-Y. de; Cicchetti, E.; Merle, P.; Egger, J.; Chaintreau, A. Quantification in Gas Chromatography: Prediction of Flame Ionization Detector Response Factors from Combustion Enthalpies and Molecular Structures. *Anal. Chem.* **2010**, *82* (15), 6457–6462. DOI: 10.1021/ac1006574.
- (30) Denayer, J.; Martens, J. A.; Jacobs, P. A.; Thybaut, J. W.; Marin, G. B.; Baron, G. V. Influence of the zeolite composition on the hydro-isomerisation and hydrocracking of alkanes on Pt/USY zeolites: Modelling of the reaction kinetics using an adsorption—reaction approach. *Appl. Catal. A* **2003**, *246* (1), 17–28. DOI: 10.1016/S0926-860X(02)00665-8.
- (31) Remy, M. J.; Stanica, D.; Poncelet, G.; Feijen, E. J. P.; Grobet, P. J.; Martens, J. A.; Jacobs, P. A. Dealuminated H-Y Zeolites: Relation between Physicochemical Properties and Catalytic Activity in Heptane and Decane Isomerization. *J. Phys. Chem.* **1996**, *100*, 12440–12447.
- (32) Mendes, P. S. F.; Gregorio, A. F. C.; Daudin, A.; Bouchy, C.; Silva, J. M.; Filipa Ribeiro, M. Elucidation of the zeolite role on the hydrogenating activity of Pt-catalysts. *Catal. Comm.* **2017**, *89*, 152–155. DOI: 10.1016/j.catcom.2016.11.006.
- (33) Williams, B. A.; Babitz, S. M.; Miller, J. T.; Snurr, R. Q.; Kung, H. H. The roles of acid strength and pore diffusion in the enhanced cracking activity of steamed Y zeolites. *Appl. Catal. A* **1999**, *177*, 161–175.
- (34) Gounder, R.; Jones, A. J.; Carr, R. T.; Iglesia, E. Solvation and acid strength effects on catalysis by faujasite zeolites. *J. Catal.* **2012**, *286*, 214–223. DOI: 10.1016/j.jcat.2011.11.002.
- (35) Bi, Y.; Xia, G.; Huang, W.; Nie, H. Hydroisomerization of long chain n-paraffins: the role of the acidity of the zeolite. *RSC Adv* **2015**, *5* (120), 99201–99206.
- (36) Thybaut, J. W.; Laxmi Narasimhan, C S; Denayer, J. F.; Baron, G.V.; Jacobs, P. A.; Martens, J. A.; Marin, G. B. Acid-Metal Balance of a Hydrocracking Catalyst: Ideal versus Nonideal Behavior. *Ind. Eng. Chem. Res.* **2005**, *44*, 5159–5169.
- (37) Mendes, P. S. F.; Silva, J. M.; Filipa Ribeiro, M.; Daudin, A.; Bouchy, C. From powder to extrudate zeolite-based bifunctional hydroisomerization catalysts: On preserving zeolite integrity and optimizing Pt location. *J. Ind. Eng. Chem.* **2018**, *62*, 72–83. DOI: 10.1016/j.jiec.2017.12.046.
- (38) Hanlon, R. T.; Kennedy, C. R.; Ware, R. A.; Wong, S. S. High Temperature Sensitivity of Paraffin Hydrocracking. *Stud. Surf. Sci. Catal.* **1993**, *75*, 2423–2426.
- (39) Miller, S. J.; Lacheen, H. S.; Chen, C.-Y. Determining the Strength of Brønsted Acid Sites for Hydrodewaxing over Shape-Selective Catalysts. *Ind. Eng. Chem. Res.* **2016**, *55* (24), 6760–6767.
- (40) Suzuiki, K.; NODA, T.; Katada, N.; Niwa, M. IRMS-TPD of ammonia: Direct and individual measurement of Brønsted acidity in zeolites and its relationship with the catalytic cracking activity. *J. Catal.* **2007**, *250* (1), 151–160. DOI: 10.1016/j.jcat.2007.05.024.
- (41) Parillo, D. J.; Gorte, R. J. Characterization of Acidity in H-ZSM-5, H-ZSM-12, H-Mordenite, and H-Y Using Microcalorimetry. *J. Phys. Chem.* **1993**, *97*, 8786–8792.

- (42) Collignon, F.; Poncelet, G. Comparative Vapor Phase Synthesis of ETBE from Ethanol and Isobutene over Different Acid Zeolites. *J. Catal.* **2001**, *202* (1), 68–77. DOI: 10.1006/jcat.2001.3280.
- (43) Degnan, T. F.; Kennedy, C. R. Impact of catalyst acid/metal balance in hydroisomerization of normal paraffins. *AIChE J.* **1993**, *39* (4), 607–614. DOI: 10.1002/aic.690390409.
- (44) Mager-Maury, C.; Bonnard, G.; Chizallet, C.; Sautet, P.; Raybaud, P. H2-Induced Reconstruction of Supported Pt Clusters: Metal-Support Interaction versus Surface Hydride. *ChemCatChem* **2011**, *3* (1), 200–207. DOI: 10.1002/cctc.201000324.
- (45) Gautier, S.; Sautet, P. Coadsorption of Butadiene and Hydrogen on the (111) Surfaces of Pt and Pt 2 Sn Surface Alloy: Understanding the Cohabitation from First-Principles Calculations. *J. Phys. Chem. C* **2017**, *121* (45), 25152–25163. DOI: 10.1021/acs.jpcc.7b07177.
- (46) Zhu, J.; Yang, M.-L.; Yu, Y.; Zhu, Y.-A.; Sui, Z.-J.; Zhou, X.-G.; Holmen, A.; Chen, D. Size-Dependent Reaction Mechanism and Kinetics for Propane Dehydrogenation over Pt Catalysts. *ACS Catal.* **2015**, *5* (11), 6310–6319.
- (47) Spiewak, B. E.; Cortright, R. D.; Dumesic, J. A. Microcalorimetric Studies of H2, C2H4, and C2H2 Adsorption on Pt Powder. *J. Catal.* **1998**, *176*, 405–414.
- (48) Noh, G.; Zones, S. I.; Iglesia, E. Consequences of Acid Strength and Diffusional Constraints for Alkane Isomerization and β-Scission Turnover Rates and Selectivities on Bifunctional Metal-Acid Catalysts. *J. Phys. Chem. C* **2018**, *122* (44), 25475–25497. DOI: 10.1021/acs.ipcc.8b08460.
- (49) Mendes, P. S. F.; Silva, J. M.; Ribeiro, F. H.; Daudin, A.; Bouchy, C. Bridging the gap between laboratory and industrial hydrocracking: on catalyst and operating conditions effects. *Catal. Sci. Technol.*

TOC FIGURE

