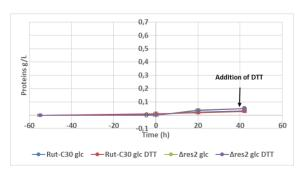
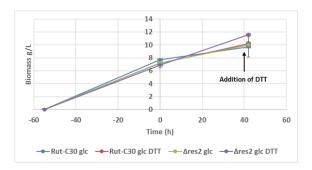
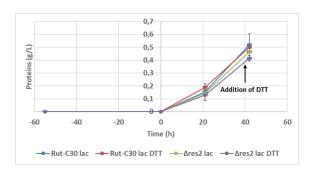
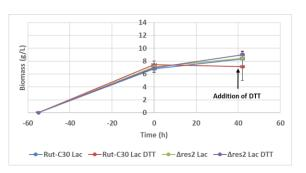
Α





В





Additional file 3. Protein and biomass profiles of fed-batch fermentation of Rut-C30 and $\Delta res2$ in glucose (A) and lactose (B). The timepoint of DTT addition is marked with an arrow.